

FORGING WRENCHES.

FORGING RATCHETS.

FORGING SOCKETS.

FORGING ATTACHMENTS.

FORGING RESPECT™.

WRIGHT

FOR ALMOST 100 YEARS WE'VE **BEEN INNOVATING, ENGINEERING, AND FORGING TOOLS** THAT EXCEED WHERE **OTHERS FAIL.**

At Wright, our vision has always been to ensure confidence and protect those that are building our tomorrow. And when we do that, we're forging more than just tools. We're forging partnerships. We're forging respect. Something we don't intend to lose anytime soon.

Terry Taylor ceospresident

Patricia Taylor EXECUTIVE VICE PRESIDENT



Patrice Super SLOT

Tom Futey chief financial officer

AMERICAN MADE QUALITY.

Since 1927, the Wright Tool Company has manufactured the highest quality hand tools in the industry. No exceptions. Upon striking the first forging here in Ohio, our tools have been engineered and crafted by hardworking Americans, for hardworking Americans. We have no intentions on slowing down either—Wright has continued to innovate when everyone else says "good enough" and we have the patents to prove it. All of these are reasons why our tools aren't inexpensive, because frankly, you get what you pay for. We forge tools for those who understand value isn't represented by a price tag, but rather downtime and replacement.

Professionals working in the world's harshest environments demand performance and safety that exceeds the standard, because failure is not an option. This is why we only use the best— Wright alloy steel. The use of our proprietary steel, precision heat treating, and advanced manufacturing techniques results in products of long life, durability and toughness. The end result are products built to exceed industry standards, because good enough is never good enough.

We finish that American innovation and hard work off with an equally hardworking lifetime warranty one that you'll likely never need.



WE CONFIDENTLY BACK OUR TOOLS WITH A LIFETIME WARRANTY

Therefore for as long as you own it, any product manufactured by Wright Tool which fails to render service due to defect in workmanship or materials will be replaced at no charge.

Wright Tool does not provide any warranty for products labeled other than Wright Tool or Cougar Pro. This limited lifetime warranty replacement does not apply to any defects caused in whole or in part by improper use, accident, abuse, alteration, and neglect or normal wear from use. Wright Tool makes no other warranties, express or implied, with respect to the tools or their suitability for specific applications. Wright Tool neither assumes, nor authorizes any person to assume, any other warranty or obligation express or implied. Please contact your Wright distributor for additional information on our warranty policy and pracess for replacement. You can also call 800.321.2902 to speak with Wright Customer Service.





Industrial MRD

Government

Automotive



WHEN YOU'VE BEEN FORGING FOR THIS LONG, YOU LEARN A LOT. THE MOST IMPORTANT? DON'T PUT YOUR NAME ON SOMETHING THAT ISN'T THE BEST.



THE WRENCH THEY WERE AFRAID YOU'D FIND

Our advanced opening profile places more metal in high-stress areas to stiffen the jaws, increase tool strength and reduce permanent jaw spread—now a standard feature on the Wright open-end of combination wrenches. Precision placed protrusions are custom engineered for each wrench size to keep it seated on the fastener, increase torque and reduce slippage. Simply put, you won't find a better wrench. Period.

N O T I C E A B L E P E R F O R M A N C E

50% More protrusion engagement than all wrenches

80% Stronger than all wrenches

Learn more on page 81.

Precision broached for consistent quality and tolerances Protrusions optimized

Protrusions optimized for each fastener size for added grip

Added premium Wright alloysteel for increased strength

Optimized flat contact

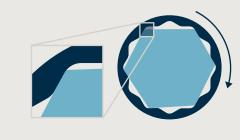
1

Stip

URIGHTDRIVE.

WE STRESSED THE DETAILS, SO YOU DON'T STRESS THE CORNERS.

The Wright Drive design distributes contact stress more effectively than any other wrench system available. It spreads stress evenly over a larger contact area and away from the fastener corners.

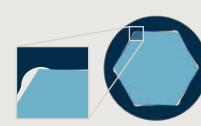


WRIGHT DRIVE® 12-POINT

The Wright Drive 12-point has up to ten times more tool-to-fastener contact area than conventional 12-point wrenches. This design improves fastener torque load while decreasing rounding and distortion of the fastener.

WRIGHT DRIVE® 6-Point

The Wright Drive 6-point moves the contact area away from the corners, creating greater strength, more torque. Its circle diameter reduces fastener rounding and allows better grip on undersized fasteners and previously rounded corners.



WRIGHT



N O T I C E A B L E P E R F O R M A N C E

> **10**X More contact than

conventional 12-point designs

1.7X More contact than 2nd gen. AS954 12-point

Learn more on page 127.



OUR MISSION IS TO PERFECT PERFORMANCE

We deliver this by forging the most innovative, tenacious wrenches, ratchets, sockets and attachments able to handle the world's toughest jobs. And we are committed to maintaining a readily available product line, so we can be counted on when needed most.

WE TAKE **EXTRA STEPS TO BUILD TOOLS THAT ARE SAFER TO USE AND** DESIGNED **TO PREVENT TOOL FAILURE.**

know that you need the safest possible tools in your arsenal.



PROPOSITION 65

Proposition 65 requires a Clear and Reasonable Warning be given for potential exposures to listed chemicals contained in consumer products sold in California unless the exposure is low enough to pose no significant risk of cancer or is significantly below levels observed to cause birth defects or other reproductive harm.

Recent amendments to the regulations specify that the Clear and Reasonable Warning label language be more 'meaningful' and specific. Products manufactured after August 30, 2018 must adhere to new label requirements.

Visit oehha.ca.gov/proposition-65 to find Prop 65 information. Please refer to the Wright Tool site at wrighttool.com for the latest information.



- THE WRIGHT WAY SAFETY PROGRAM

There's always the easy way, and then there's the Wright Way. Hard work has been more than just a slogan and 'easy' just isn't part of our family vocabulary. Getting the job done is the truest test of any tool, however, ensuring your safety is our company's purpose.

For more details on our safety training program please visit us online at wrighttool.com/wrightway.

WE SHIP 98% OF OUR TOOLS

Product questions, call Customer Service: 1 800 321 2902

WITHIN 36 HOURS

BECAUSE PERFECTION

IS POINTLESS

IF IT'S NOT THERE

WHEN NEEDED.

Locate a local or international distributor: wrighttool.com

Order now via email or fax: orders@wrighttool.com 1 800 543 2095

TABLE OF CONTENTS

WRENCHES

Wrench Sets	11-26
Combination Wrenches	27-32
Open-End Wrenches	33-34
Box End Wrenches	35
Flare Nut Wrenches	36-37
Ratcheting Flare Nut Wrenches	37
Crowfoot Wrenches	38-39
Service Wrenches	
Adjustable Spanner Wrenches	40
Adjustable Wrenches	41-42
Pipe Wrenches	43
Construction—Structural Wrenches	44
Constrtuction-Structural Ratchet &	
Slugging Wrench Adaptor	45
Striking Wrenches	46-48
Strike-Free Leverage Wrenches	49
Ratcheting Box Wrenches	50-52

SOCKETS, RATCHETS & ATTACHMENTS

1/4"

WRIGHTTOOL.COM

1/4" Drive Sets	56-61
1/4" Drive Ratchets & Renewal Kits	62
1/4" Drive Handles	63
1/4" Drive Attachments	64
1/4" Drive Sockets	65-67
1/4" Drive Hex & Screwdriver	
Sockets & Bits	68
1/4" Drive Screwdriver Sockets & Bits	69
1/4" Drive Torx® Sockets,	
Bits & Holders	.70-72
3/8"	
3/8" Drive Sets	73-85
3/8" Drive Impact Socket Sets	86
3/8" Drive Power Socket Sets	87
3/8" Drive Impact & Power	
Socket Sets	88-89
3/8" Drive Ratchets & Renewal Kits	90-91
3/8" Drive Handles	92
3/8" Drive Attachments	93-95
3/8" Drive Impact Attachments	96
3/8" Drive Sockets	97-101
3/8" Drive Black Industrial	
Finish Sockets10	12-103
3/8" Drive Impact Sockets10	04-105
3/8" Drive Impact Sockets &	
Universal Power Sockets10	5-106
3/8" Drive Hex Sockets & Bits	107
3/8" Drive Screwdriver Sockets & Bits	108

3/8" Drive Impact Hex Sockets & Bits 110
3/8" Drive Torx Sockets, Bits,
Holder & Bits Set111
3/8" Drive Torx Sockets,
Holder & Bits Set 112
3/8" Drive Torx Bit Holders,
Bits & Holder & Bits Set 113
1/2"
1/2" Drive Sets114-121
1/2" Drive Impact Socket Sets 122-127
1/2" Drive Ratchets
1/2" Drive Ratchets & Renewal Kits129
1/2" Drive Handles130
1/2" Drive Attachments131-132
1/2" Drive Impact Attachments133
1/2" Drive Sockets
1/2" Drive Black Industrial
Finish Sockets139-140
1/2" Drive Impact Sockets141-144
1/2" Drive Hex Sockets & Bits145-146
1/2" Drive Impact Hex Sockets & Bits147
1/2" Drive Torx® Bits & Holders
3/4"
3/4" Drive Sets149-151
3/4" Drive Impact Socket Sets 152-154
3/4" Drive Ratchets, Renewal Kits &
3/4" Drive Ratchets, Renewal Kits & Flex Handles155
•
Flex Handles155
Flex Handles
Flex Handles
Flex Handles
Flex Handles
Flex Handles1553/4" Drive Handles & Attachments1563/4" Drive Impact Attachments157-1583/4" Drive Sockets159-1603/4" Drive Impact Sockets161-1693/4" Drive Hex Bit Sockets169
Flex Handles1553/4" Drive Handles & Attachments1563/4" Drive Impact Attachments157-1583/4" Drive Sockets159-1603/4" Drive Impact Sockets161-1693/4" Drive Hex Bit Sockets1693/4" Drive Ball Joint Impact Sockets170
Flex Handles
Flex Handles1553/4" Drive Handles & Attachments1563/4" Drive Impact Attachments157-1583/4" Drive Sockets159-1603/4" Drive Impact Sockets161-1693/4" Drive Hex Bit Sockets1693/4" Drive Ball Joint Impact Sockets1701"1
Flex Handles1553/4" Drive Handles & Attachments1563/4" Drive Impact Attachments157-1583/4" Drive Sockets159-1603/4" Drive Impact Sockets161-1693/4" Drive Hex Bit Sockets1693/4" Drive Ball Joint Impact Sockets1701"1"1" Drive Sets1711" Drive Ratchets, Renewal
Flex Handles1553/4" Drive Handles & Attachments1563/4" Drive Impact Attachments157-1583/4" Drive Sockets159-1603/4" Drive Impact Sockets161-1693/4" Drive Hex Bit Sockets1693/4" Drive Ball Joint Impact Sockets1701"1"1" Drive Sets1711" Drive Ratchets, Renewal172
Flex Handles
Flex Handles
Flex Handles1553/4" Drive Handles & Attachments1563/4" Drive Impact Attachments157-1583/4" Drive Sockets159-1603/4" Drive Impact Sockets161-1693/4" Drive Hex Bit Sockets1693/4" Drive Ball Joint Impact Sockets1701"1"1" Drive Sets1711" Drive Ratchets, Renewal172Kits & Handles, Extensions &1731" Drive Impact Attachments173
Flex Handles1553/4" Drive Handles & Attachments1563/4" Drive Impact Attachments157-1583/4" Drive Sockets159-1603/4" Drive Impact Sockets161-1693/4" Drive Hex Bit Sockets1693/4" Drive Ball Joint Impact Sockets1701"1"1" Drive Sets1711" Drive Ratchets, Renewal172Kits & Handles1721" Drive Handles, Extensions &Impact Attachments1731" Drive Impact Attachments1741" Drive Sockets175
Flex Handles1553/4" Drive Handles & Attachments1563/4" Drive Impact Attachments157-1583/4" Drive Sockets159-1603/4" Drive Impact Sockets161-1693/4" Drive Hex Bit Sockets1693/4" Drive Ball Joint Impact Sockets1701"1"1" Drive Sets1711" Drive Ratchets, Renewal172Kits & Handles1721" Drive Handles, Extensions &1731" Drive Impact Attachments1741" Drive Impact Sockets1751" Drive Impact Sockets176-181
Flex Handles1553/4" Drive Handles & Attachments1563/4" Drive Impact Attachments157-1583/4" Drive Sockets159-1603/4" Drive Impact Sockets161-1693/4" Drive Hex Bit Sockets1693/4" Drive Ball Joint Impact Sockets1701"1"1" Drive Sets1711" Drive Ratchets, RenewalKits & Handles1721" Drive Handles, Extensions &Impact Attachments1731" Drive Impact Attachments1741" Drive Impact Sockets1751" Drive Impact Sockets176-1811" Drive Impact Sockets176-181
Flex Handles1553/4" Drive Handles & Attachments1563/4" Drive Impact Attachments157-1583/4" Drive Sockets159-1603/4" Drive Impact Sockets161-1693/4" Drive Hex Bit Sockets1693/4" Drive Ball Joint Impact Sockets1701"1"1" Drive Sets1711" Drive Ratchets, RenewalKits & Handles1721" Drive Handles, Extensions &Impact Attachments1731" Drive Impact Attachments1741" Drive Impact Sockets1751" Drive Impact Sockets176-1811" Drive Truck Wheel Sockets182
Flex Handles1553/4" Drive Handles & Attachments1563/4" Drive Impact Attachments157-1583/4" Drive Sockets159-1603/4" Drive Impact Sockets161-1693/4" Drive Hex Bit Sockets1693/4" Drive Ball Joint Impact Sockets1701"1"1" Drive Sets1711" Drive Ratchets, RenewalKits & Handles1721" Drive Handles, Extensions &Impact Attachments1731" Drive Impact Sockets1751" Drive Impact Sockets176-1811" Drive Impact Attachments1821-1/2"
Flex Handles1553/4" Drive Handles & Attachments1563/4" Drive Impact Attachments157-1583/4" Drive Sockets159-1603/4" Drive Impact Sockets161-1693/4" Drive Hex Bit Sockets1693/4" Drive Ball Joint Impact Sockets1701"1"1" Drive Sets1711" Drive Ratchets, RenewalKits & Handles1721" Drive Handles, Extensions &Impact Attachments1731" Drive Impact Attachments1741" Drive Impact Sockets176-1811" Drive Impact Sockets176-1811" Drive Impact Attachments1821-1/2"1.1/2"
Flex Handles1553/4" Drive Handles & Attachments1563/4" Drive Impact Attachments157-1583/4" Drive Sockets159-1603/4" Drive Impact Sockets161-1693/4" Drive Hex Bit Sockets1693/4" Drive Ball Joint Impact Sockets1701"1"1" Drive Sets1711" Drive Ratchets, RenewalKits & Handles1721" Drive Handles, Extensions &Impact Attachments1731" Drive Impact Attachments1741" Drive Impact Sockets176-1811" Drive Impact Sockets88 Impact attachments1821-1/2"1831-1/2" Drive Impact Sockets184-186
Flex Handles1553/4" Drive Handles & Attachments1563/4" Drive Impact Attachments157-1583/4" Drive Sockets159-1603/4" Drive Impact Sockets161-1693/4" Drive Hex Bit Sockets1693/4" Drive Ball Joint Impact Sockets1701"1"1" Drive Sets1711" Drive Ratchets, Renewal172Kits & Handles1721" Drive Handles, Extensions &Impact Attachments1731" Drive Impact Attachments1741" Drive Impact Sockets176-1811" Drive Impact Sockets86 Impact attachments1821-1/2"1831-1/2" Drive Impact Attachments1831-1/2" Drive Impact Sockets184-1861-1/2" Drive Impact Sockets184-186

 $\langle \boldsymbol{\boldsymbol{\mathsf{U}}} \rangle$



2-1/2"
2-1/2" Drive Impact Sockets 189-191
3-1/2"
3-1/2" Drive Impact Sockets
#5 SPLINE
#5 Spline Drive Impact Sockets
& Attachments193
#5 Spline Drive Impact Sockets

TORQUE WRENCHES & TOOLS

Wrenches	196-197
Screwdrivers	198
Multipliers	200-201
	Screwdrivers

TOOL CHESTS, CABINETS & BOXES

Cabinet Reference Diagram203
Tool Chests & Roller Cabinets204-213
Tool Chests, Roller Cabinets
& Storage Boxes214
Tool Storage Boxes
Clip Rails, Denim Tool Rolls & Pouches218
Wrench Racks219

SCREWDRIVERS & NUT DRIVERS

Screwdriver Sets & Screwdrivers221-222
Screwdrivers223-224
Nut Driver Sets & Nut Drivers225-226

HEX KEYS

Pouched Sets & Clamshell Sets228	-229
Metal Box & L-Key Holder Sets230	-231
Metal Fold-Up Sets232	-233
Resin Fold-Up Sets234	-235
Vinyl Grip & Loop Grip T-Handle Sets	236
Vinyl Grip Ball Hex T-Handle Sets	237
BALL Hex Sets	238
BALL Torx® Set	239

PLIERS & SNIPS

Retaining Ring Pliers	
& Stripper/Cutter Pliers	241-242
Code Blue™ Reference Diagram	243
Code Blue™ Pliers	244
Pliers	245-249
Snips	250



TABLE OF CONTENTS

HAMMERS, PUNCHES & CHISELS

Hammers	252-255
Punch & Chisel Sets	256-260
Punches & Chisels	261-266

MISCELLANEOUS TOOLS

Scrapers & Knives268
Screw Extractors & Safety Items269
Feeler Gauges270
Miscellaneous Tools

MASTER SETS

Mega Master Set	273-274
Master Sets	275-276
Intermediate Set	277-278
General Maintenance Set	279
Mechanics Set	280
General Service Set	
Basic Service Set	
Starter Set	283
Apprentice Set	284
Industrial Maintenance Set	285
Aircraft Mechanic's Set	
Metric Add-On Set	287
Master Metric Maintenance Set	
Metric Service Set	
Metric Apprentice Set	290

MASTER SET CONTENTS

Mega Master Set	291-297
Master Sets	298-302
Intermediate Set	303-306
General Maintenance Set	
Mechanics Set	
General Service Set	
Basic Service Set	
Starter Set	
Apprentice Set	
Industrial Maintenance Set	
Aircraft Mechanic Set	
Metric Add-On Set	
Master Metric Maintenance Set	316-317
Metric Service Set	
Metric Apprentice Set	

DISPLAY BOARDS

Flat Wrenches	322-325
Adjustable Wrenches	326-327
Chrome Sockets & Accessories	328-333
Chrome Sockets	334-336
Chrome Accessories	
Impact Sockets & Accessories	338-339
Impact Sockets	340-342
Screwdrivers	
Display Board Components	344

CHARTS & INDEX

Conversion Chart	346-347
Wright Bolt Sizing Chart	
Wright Safety Fit Table	
Ret-Ring [®] Interchange	
Safety Information	351-354
Patents & Trademarks	

MADE IN US





URIGHT

WRENCHES SAFETY

WRENCHES

Users and bystanders must wear safety goggles.

To avoid possible eye iniury from flying objects, safety goggles or equivalent protection conforming to ANSI Z87.1 shall be worn and kent clean by the user and all persons in the immediate area where any tool is being used.

Comfort or plastic grips on handles are not intended to give any degree of protection against electric shock and shall not be used on or near live electric circuits.

Wrenches are to be used by hand only. Do not use "cheater" bars or any other means of increasing leverage. The only wrenches that can be struck with a hammer are striking wrenches.

Never use wrenches for prying or as a hammer.

Never expose any wrench to excessive heat, which may change the hardness or microstructure and ruin the tool.

Wrenches are to be used to turn (tighten and loosen) fasteners.

Users shall apply a controlled force with a stance adjusted and braced to prevent rapid bodily movement or a fall if sudden release occurs.

Use the correct size wrench, do not use metric wrenches on inch fasteners or inch wrenches on metric fasteners, because the fit is not good enough.

Always be sure to fully seat an open-end wrench on the nut or bolt.

Adjustable wrenches need to be tightly adjusted to fit the nut with the force applied to the fixed iaw. Never use adjustable wrenches for the initial breaking loose of a "frozen" fastener or for final tightening.

Pipe wrenches are designed to turn or hold pipe; never use a pipe wrench to bend, raise or lift a pipe. Do not use pipe wrenches on square stock.

Inspect and discard

wrenches.

bent, worn or cracked

Inspect each pipe wrench or adjustable wrench before use for worn or broken teeth, thumbscrews

or jaws and discard if deteriorated. configurations shall be inspected before

Users and bystanders must wear safety goggles.

To avoid possible eye injury from flying objects, safety goggles or equivalent protection conforming to ANSI Z87.1 shall be worn and

Wrench opening

each use and their use

first sign of significant

Wrenches shall not be

used when jaws are

sprung to the point

slippage may occur.

STRIKING

WRENCHES

discontinued at the

wrenching surface

deterioration.

kept clean by the user and all persons in the immediate area where any tool is being used.

Striking wrenches shall not be used with "cheater" pipes or other means to extend the length of the tool.

Striking wrenches are special-purpose tools designed and intended only for use with heavyduty fasteners where shock or impact is needed to fully tighten or loosen.

A striking tool shall always be used with the striking face parallel to the struck face of the wrench. Glancing blows, overstrikes and understrikes need to be avoided. No surface of the wrench other than the struck face shall be struck.

The striking tool of the appropriate size shall have a striking face diameter not less than 3/8" larger than the struck face of the wrench.

Users shall apply a controlled force with a stance adjusted and braced to prevent rapid bodily movement or a fall if sudden release occurs.

Care shall be exercised to prevent the wrench from dislodging from the fastener or nut while being impacted.

Striking wrenches shall be inspected prior to each use and their use discontinued at the first sign of bending of the shank or chipping or cracking of the box end or struck block. Deformation of the wrenching configuration may occur from tool usage.

Striking wrenches shall be inspected prior to each use and their use discontinued at the first sign of significant wrenching surface deterioration.

At the first indication of mushrooming, the struck face and struck face chamfer of the striking wrench shall be redressed to its original contour by the use of a hand file or whetstone.

Except the struck face, no area, section, or portion of the striking wrench shall be ground, welded, treated by reheating, or otherwise altered from the original condition as furnished by the manufacturer.

WRENCHES

HAVE A RESERVE OF STRENGTH FOR TOUGH JOBS. THEY

FEATURE THE PATENTED WRIGHT DRIVE AND WRIGHT GRIP,

WRIGHT WRENCHES FEEL AS GOOD AS THEY LOOK. AND THEY WHICH PROVIDES MORE TORQUE WITH LESS FASTENER DAMAGE, DISTRIBUTING STRESS EVENLY OVER A LARGER CONTACT AREA AND AWAY FROM THE FASTENER CORNERS. THEY'RE IDEAL FOR APPLICATIONS RANGING FROM STANDARD NUTS AND BOLTS TO AEROSPACE FASTENERS. WE ALSO OFFER STRIKING WRENCHES

FOR EXTRA-HEAVY-DUTY USE.



OUR ADVANCED OPENING PROFILE PLACES MORE METAL IN HIGH-STRESS AREAS TO STIFFEN THE JAWS, INCREASE TOOL STRENGTH AND REDUCE PERMANENT JAW SPREAD.

As a standard feature on the Wright open-end of combination wrenches, precision placed protrusions are custom engineered for each wrench size to keep it seated on the fastener, increase torque and reduce slippage. Simply put, you won't find a better wrench. Period.

performance —

7 3/18

More protrusion engagement than all wrenches

80% Stronger than all wrenches



Wright Grip 2.D anti-slip design is a standard feature on the open-end of combination wrenches up to 4* and 80mm. Wright wrenches are manufactured in the U.S.A. in accordance with our proprietary Perfecting Performance quality process. Wright Grip 2.D. Patent Pending.

<u></u>

7 3/4

WRIGHTGrip

Optimized flat contact to remove force from the fastener corners

Precision broached for consistent quality and tolerances

Protrusions optimized for each fastener size for added grip

Added premium Wright alloy steel for increased strength MORE CONTACT. MORE TORQUE. MORE STRENGTH. MORE GRIP. LESS ROUNDING. LESS FATIGUE. LESS JAW SPREAD.

LESS SLIPPAGE.

LESS FAILURE.

WRENCHES



7 PIECES-COMBINATION SET NUMBER 705

 $\langle u \rangle$

(12)

**** MADE IN US

(12)

(12)

12 Pt. Combination Wrenches

PART NUMBER	DESCRIPTION
1108	1/4"
1110	5/16"
1112	3/8"
1114	7/16"
1116	1/2"
1118	9/16"
1120	5/8"
707-Roll	Denim Tool Roll



WRIGHTTOOL.COM

7 PIECES-COMBINATION SET NUMBER 707

12 Pt. Combination Wrenches

PART NUMBER	DESCRIPTION
1112	3/8"
1114	7/16"
1116	1/2"
1118	9/16"
1120	5/8"
1122	11/16"
1124	3/4"
707-Roll	Denim Tool Roll



II PIECES-COMBINATION SET NUMBER 7/1

12 Pt. Combination Wrenches

PART NUMBER	DESCRIPTION	
1112	3/8"	
1114	7/16"	
1116	1/2"	
1118	9/16"	
1120	5/8"	
1122	11/16"	
1124	3/4"	
1126	13/16"	
1128	7/8"	
1130	15/16"	
1132	1"	
711-Roll	Denim Tool Roll	













14 PIECES-COMBINATION SET NUMBER 714

 $\langle \boldsymbol{\omega} \rangle$

12 Pt. Combination Wrenches

PART NUMBER	DESCRIPTION
1112	3/8"
1114	7/16"
1116	1/2"
1118	9/16"
1120	5/8"
1122	11/16"
1124	3/4"
1126	13/16"

PART NUMBER	DESCRIPTION	
1128	7/8"	
1130	15/16"	
1132	1"	
1134	1-1/16"	
1136	1-1/8"	
1140	1-1/4"	

Denim Tool Roll

714-Roll



WRIGHTTOOL.COM

15 PIECES-COMBINATION SET NUMBER 715

12 Pt. Combination Wrenches

PART NUMBER	DESCRIPTION
1110	5/16"
1112	3/8"
1114	7/16"
1116	1/2"
1118	9/16"
1120	5/8"
1122	11/16"
1124	3/4"

PART NUMBER	DESCRIPTION
1126	13/16"
1128	7/8"
1130	15/16"
1132	1"
1134	1-1/16"
1136	1-1/8"
1140	1-1/4"
715-Roll	Denim Tool Roll



26 PIECES-COMBINATION SET NUMBER 726

12 Pt. Combination Wrenches

PART NUMBER	DESCRIPTION
1108	1/4"
1110	5/16"
1112	3/8"
1114	7/16"
1116	1/2"
1118	9/16"
1120	5/8"
1122	11/16"
1124	3/4"
1126	13/16"
1128	7/8"
1130	15/16"
1132	1"
1134	1-1/16"

PART NUMBER	DESCRIPTION
1136	1-1/8"
1140	1-1/4"
1142	1-5/16"
1144	1-3/8"
1146	1-7/16"
1148	1-1/2"
1152	1-5/8"
1154	1-11/16"
1156	1-3/4"
1158	1-13/16"
1160	1-7/8"
1164	2"
Cardboard Box	



(12)

(12)

(12)










WARNING: COMFORT OR PLASTIC GRIPS DO NOT PROTECT AGAINST ELECTRIC SHOCK





16 PIECES-COMBINATION SET NUMBER 730

โป

12 Pt. Combination Wrenches

PART NUMBER	DESCRIPTION
1142	1-5/16"
1144	1-3/8"
1146	1-7/16"
1148	1-1/2"
1152	1-5/8"
1154	1-11/16"
1156	1-3/4"
1158	1-13/16"
1160	1-7/8"

PART NUMBER DESCRIPTION 1164 2" 2-1/16" 1166 1168 2-1/8" 1170 2-3/16" 1172 2-1/4" 2-3/8" 1176 1180 2-1/2" Cardboard Box

WRIGHT GRIP 2.0

WRIGHT GRIP 2.0



II PIECES-COMBINATION SET NUMBER 750

12 Pt. Metric Combination Wrenches

PART NUMBER	DESCRIPTION	
11-07mm	7mm	
11-08mm	8mm	
11-09mm	9mm	
11-10mm	10mm	
11-11mm	11mm	
11-12mm	12mm	

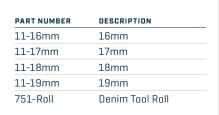
IO PIECES-COMBINATION SET NUMBER 751

12 Pt. Metric Combination Wrenches

PART NUMBER	DESCRIPTION
11-10mm	10mm
11-11mm	11mm
11-12mm	12mm
11-13mm	13mm
11-14mm	14mm
11-15mm	15mm

PART NUMBER DESCRIPTION 11-13mm 13mm 11-14mm 14mm 15mm 11-15mm 11-17mm 17mm 11-19mm 19mm 711-Roll Denim Tool Roll





WRENCHES



WRIGHTTOOL.COM



* * * * * MADE IN US

(12)

(12)







WARNING: COMFORT OR PLASTIC GRIPS DO NOT PROTECT AGAINST ELECTRIC SHOCK





15 PIECES-COMBINATION SET NUMBER 752

(u)

12 Pt. Metric Combination Wrenches

PART NUMBER	DESCRIPTION	PART NUMBER	DESCRIPTION
11-07mm	7mm	11-15mm	15mm
11-08mm	8mm	11-16mm	16mm
11-09mm	9mm	11-17mm	17mm
11-10mm	10mm	11-18mm	18mm
11-11mm	11mm	11-19mm	19mm
11-12mm	12mm	11-21mm	21mm
11-13mm	13mm	11-22mm	22mm
11-14mm	14mm	752-Roll	Denim Tool Roll



18 PIECES-COMBINATION SET NUMBER 758

12 Pt. Metric Combination Wrenches

PART NUMBER	DESCRIPTION
11-07mm	7mm
11-08mm	8mm
11-09mm	9mm
11-10mm	10mm
11-11mm	11mm
11-12mm	12mm
11-13mm	13mm
11-14mm	14mm
11-15mm	15mm
11-16mm	16mm

PART NUMBER	DESCRIPTION
11-17mm	17mm
11-18mm	18mm
11-19mm	19mm
11-20mm	20mm
11-21mm	21mm
11-22mm	22mm
11-23mm	23mm
11-24mm	24mm
758-Roll	Denim Tool Roll

WRENCHES

(12)

(12)











28 PIECES-COMBINATION SET NUMBER 760

(U)

12 Pt. Metric Combination Wrenches

PART NUMBER	DESCRIPTION
11-06mm	6mm
11-07mm	7mm
11-08mm	8mm
11-09mm	9mm
11-10mm	10mm
11-11mm	11mm
11-12mm	12mm
11-13mm	13mm
11-14mm	14mm
11-15mm	15mm
11-16mm	16mm
11-17mm	17mm
11-18mm	18mm
11-19mm	19mm
11-20mm	20mm

PART NUMBER	DESCRIPTION
11-21mm	21mm
11-22mm	22mm
11-23mm	23mm
11-24mm	24mm
11-25mm	25mm
11-26mm	26mm
11-27mm	27mm
11-30mm	30mm
11-32mm	32mm
11-36mm	36mm
11-41mm	41mm
11-46mm	46mm
11-50mm	50mm
Cardboard Box	

* * * * * MADE IN US

(12)

(12)

(12)



7 PIECES-COMBINATION WRENCH SET NUMBER 720

Black 12 Pt. Combination Wrenches

PART NUMBER	DESCRIPTION	
31112	3/8"	
31114	7/16"	
31116	1/2"	
31118	9/16"	
31120	5/8"	
31122	11/16"	
31124	3/4"	
707-Roll	Denim Tool Roll	



14 PIECES-COMBINATION WRENCH SET NUMBER 721

Black 12 Pt. Combination Wrenches

PART NUMBER	DESCRIPTION
31112	3/8"
31114	7/16"
31116	1/2"
31118	9/16"
31120	5/8"
31122	11/16"
31124	3/4"
31126	13/16"

PART NUMBER	DESCRIPTION
31128	7/8"
31130	15/16"
31132	1"
31134	1-1/16"
31136	1-1/8"
31140	1-1/4"
714-Roll	Denim Tool Roll













7 PIECES-FULL POLISH COMBINATION SET NUMBER 905

12 Pt. Full Polish Combination Wrenches

(M)

PART NUMBER	DESCRIPTION	PART NUMBER	DESCRIPTION
1208	1/4"	1216	1/2"
1210	5/16"	1218	9/16"
1212	3/8"	1220	5/8"
1214	7/16"	707-Roll	Denim Tool Roll

7 PIECES-FULL POLISH COMBINATION SET NUMBER 907

12 Pt. Full Polish Combination Wrenches

PART NUMBER	DESCRIPTION	PART NUMBER	DESCRIPTION
1212	3/8"	1220	5/8"
1214	7/16"	1222	11/16"
1216	1/2"	1224	3/4"
1218	9/16"	707-Roll	Denim Tool Roll

II PIECES-FULL POLISH COMBINATION SET NUMBER 911

12 Pt. Full Polish Combination Wrenches

PART NUMBER	DESCRIPTION	PART NUMBER	DESCRIPTION
1212	3/8"	1224	3/4"
1214	7/16"	1226	13/16"
1216	1/2"	1228	7/8"
1218	9/16"	1230	15/16"
1220	5/8"	1232	1"
1222	11/16"	711-Roll	Denim Tool Roll



* * * * * MADE IN U

(12)

(12)













14 PIECES—FULL POLISH COMBINATION SET NUMBER 914

12 Pt. Full Polish Combination Wrenches

(IJ)

PART NUMBER	DESCRIPTION	PART NUMBER	DESCRIPTION
1212	3/8"	1228	7/8"
1214	7/16"	1230	15/16"
1216	1/2"	1232	1"
1218	9/16"	1234	1-1/16"
1220	5/8"	1236	1-1/8"
1222	11/16"	1240	1-1/4"
1224	3/4"	714-Roll	Denim Tool Roll
1226	13/16"		



WRIGHTTOOL.COM

15 PIECES—FULL POLISH COMBINATION SET NUMBER 915

12 Pt. Full Polish Combination Wrenches

PART NUMBER	DESCRIPTION	PART NUMBER	DESCRIPTION
1210	5/16"	1226	13/16"
1212	3/8"	1228	7/8"
1214	7/16"	1230	15/16"
1216	1/2"	1232	1"
1218	9/16"	1234	1-1/16"
1220	5/8"	1236	1-1/8"
1222	11/16"	1240	1-1/4"
1224	3/4"	715-Roll	Denim Tool Roll



II PIECES—FULL POLISH COMBINATION SET NUMBER 950



PART NUMBER	DESCRIPTION	PART NUMBER	DESCRIPTION
12-07mm	7mm	12-13mm	13mm
12-08mm	8mm	12-14mm	14mm
12-09mm	9mm	12-15mm	15mm
12-10mm	10mm	12-17mm	17mm
12-11mm	11mm	12-19mm	19mm
12-12mm	12mm	711-Roll	Denim Tool Roll



(12)











15 PIECES-FULL POLISH COMBINATION SET NUMBER 952

<u>

12 Pt. Metric Full Polish Combination Wrenches

PART NUMBER	DESCRIPTION	PART NUMBER	DESCRIPTION
12-07mm	7mm	12-15mm	15mm
12-08mm	8mm	12-16mm	16mm
12-09mm	9mm	12-17mm	17mm
12-10mm	10mm	12-18mm	18mm
12-11mm	11mm	12-19mm	19mm
12-12mm	12mm	12-21mm	21mm
12-13mm	13mm	12-22mm	22mm
12-14mm	14mm	752-Roll	Denim Tool Roll



18 PIECES-FULL POLISH COMBINATION SET NUMBER 958

12 Pt. Metric Full Polish Combination Wrenches

PART NUMBER	DESCRIPTION	PART NUMBER	DESCRIPTION
12-07mm	7mm	12-17mm	17mm
12-08mm	8mm	12-18mm	18mm
12-09mm	9mm	12-19mm	19mm
12-10mm	10mm	12-20mm	20mm
12-11mm	11mm	12-21mm	21mm
12-12mm	12mm	12-22mm	22mm
12-13mm	13mm	12-23mm	23mm
12-14mm	14mm	12-24mm	24mm
12-15mm	15mm	758-Roll	Denim Tool Roll
12-16mm	16mm		



* * * * * MADE IN US

(12)













5 PIECES—FULL POLISH OPEN-END SET NUMBER 735

 $\langle u \rangle$

Open-End Wrenches

PART NUMBER	DESCRIPTION	PART NUMBER	DESCRIPTION
1314	3/8" x 7/16"	1325	11/16" x 3/4"
1318	1/2" x 9/16"	1329	13/16" x 7/8"
1320	9/16" × 5/8"	735-Roll	Denim Tool Roll



6 PIECES—FULL POLISH OPEN-END Set number 736

Open-End Wrenches

PART NUMBER	DESCRIPTION	PART NUMBER	DESCRIPTION
1310	1/4" × 5/16"	1326	3/4" × 13/16"
1314	3/8" × 7/16"	1330	7/8" x 15/16"
1318	1/2" × 9/16"	736-Roll	Denim Tool Roll
1322	5/8" × 11/16"		



8 PIECES—FULL POLISH OPEN-END Set Number 738

Open-End Wrenches

PART NUMBER	DESCRIPTION	PART NUMBER	DES
1310	1/4" x 5/16"	1330	7/8
1314	3/8" x 7/16"	1332	15,
1318	1/2" x 9/16"	1340	1-1
1322	5/8" x 11/16"	738-Roll	De
1326	3/4" × 13/16"		

PART NUMBER	DESCRIPTION	
1330	7/8" x 15/16"	
1332	15/16" × 1"	
1340	1-1/8" × 1-1/4"	
738-Roll	Denim Tool Roll	



IO PIECES—FULL POLISH OPEN-END Set number 739

Open-End Wrenches

PART NUMBER	DESCRIPTION
1310	1/4" x 5/16"
1312	5/16" x 3/8"
1316	7/16" x 1/2"
1318	1/2" x 9/16"
1320	9/16" x 5/8"
1324	5/8" x 3/4"

DESCRIPTION
11/16" x 3/4"
13/16" x 7/8"
15/16" × 1"
1-1/16" × 1-1/8"
Denim Tool Roll

MADE IN US











6 PIECES-FULL POLISH OPEN-END **SET NUMBER 740**

Metric Open-End Wrenches

PART NUMBER	DESCRIPTION	PART NUMBER	DESCRIPTION
13-0809mm	8 x 9mm	13-1617mm	16 x 17mm
13-1011mm	10 x 11mm	13-1819mm	18 x 19mm
13-1213mm	12 x 13mm	736-Roll	Denim Tool Roll
13-1415mm	14 x 15mm		



IO PIECES-FULL POLISH OPEN-END SET NUMBER 74I

Metric Open-End Wrenches

PART NUMBER	DESCRIPTION	PART NUMBER	DESCRIPTION
13-0607mm	6 x 7mm	13-1819mm	18 x 19mm
13-0809mm	8 x 9mm	13-2022mm	20 x 22mm
13-1011mm	10 x 11mm	13-2123mm	21 x 23mm
13-1213mm	12 x 13mm	13-2426mm	24 x 26mm
13-1415mm	14 x 15mm	741-Roll	Denim Tool Roll
13-1617mm	16 x 17mm		

MADE IN USA













18 PIECES-15° & 60° ANGLE WRENCH SET NUMBER 732

15° & 60° Angle Wrench Set

(u)

PART NUMBER	DESCRIPTION	PART NUMBER	DESCRIPTION
1361	11/32" x 11/32"	1380	15/16" x 15/16"
1362	3/8" x 3/8"	1382	1" × 1"
1364	7/16" × 7/16"	1383	1-1/16" × 1-1/16"
1366	1/2" x 1/2"	1384	1-1/8" × 1-1/8"
1368	9/16" × 9/16"	1386	1-1/4" × 1-1/4"
1370	5/8" x 5/8"	1388	1-3/8" × 1-3/8"
1372	11/16" × 11/16"	1389	1-7/16" × 1-7/16"
1374	3/4" x 3/4"	1390	1-1/2" × 1-1/2"
1376	13/16" × 13/16"	732-Roll	Denim Tool Roll
1378	7/8" x 7/8"		



WRIGHTTOOL.COM

14 PIECES-15° & 60° ANGLE WRENCH **SET NUMBER 733**

15° & 60° Angle Wrench Set

	PART NUMBER	DESCRIPTION
2	1362	3/8" x 3/8"
	1364	7/16" x 7/16"
	1366	1/2" × 1/2"
-	1368	9/16" × 9/16"
-	1370	5/8" × 5/8"
	1372	11/16" × 11/16"
	1374	3/4" × 3/4"
-	1376	13/16" × 13/16"

PART NUMBER	DESCRIPTION
1378	7/8" x 7/8"
1380	15/16" x 15/16"
1382	1" × 1"
1383	1-1/16" x 1-1/16"
1384	1-1/8" × 1-1/8"
1386	1-1/4" × 1-1/4"
714-Roll	Denim Tool Roll



7 PIECES-15° & 60° ANGLE WRENCH **SET NUMBER 734**

15° & 60° Angle Wrench Set

PART NUMBER	DESCRIPTION	
1362	3/8" × 3/8"	
1364	7/16" x 7/16"	
1366	1/2" x 1/2"	
1368	9/16" × 9/16"	
1370	5/8" x 5/8"	
1372	11/16" × 11/16"	
1374	3/4" x 3/4"	
707-Roll	Denim Tool Roll	

**** MADE IN US









3 PIECES-6 PT. FLARE NUT SET NUMBER 743

Flare Nut Wrenches

PART NUMBER	DESCRIPTION	PART NUMBER	DESCRIPTION
1614	3/8" × 7/16"	1622	5/8" x 11/16"
1618	1/2" × 9/16"	A707-Pouch	Pouch



WRIGHTTOOL.COM

5 PIECES-6 PT. FLARE NUT SET NUMBER 744

Metric Flare Nut Wrenches

PART NUMBER	DESCRIPTION
16-11mm	9mm x 11mm
16-12mm	10mm x 12mm
16-14mm	13mm x 14mm

PART NUMBER	DESCRIPTION
16-17mm	15mm x 17mm
16-21mm	19mm x 21mm
A707-Pouch	Denim Tool Roll











6

6



9 PIECES-SERVICE WRENCH SET NUMBER 745

(u)

Service Wrenches—30° Angle, Satin Finish

PART NUMBER	DESCRIPTION	PART NUMBER	DESCRIPTION
1424	3/4"	1434	1-1/16"
1426	13/16"	1436	1-1/8"
1428	7/8"	1438	1-3/16"
1430	15/16"	1440	1-1/4"
1432	1"	745-Roll	Denim Tool Roll



5 PIECES-SATIN FINISH BOX WRENCH SET NUMBER 747

12 Pt. Box Wrenches—Modified Offset

PART NUMBER	DESCRIPTION	PART NUMBER	DESCRIPTION
51012	5/16" × 3/8"	52224	11/16" x 3/4"
51416	7/16" x 1/2"	52628	13/16" x 7/8"
51820	9/16" × 5/8"	746-Roll	Denim Tool Roll



7 PIECES-SATIN FINISH BOX WRENCH SET NUMBER 749

12 Pt. Box Wrenches—Modified Offset

DESCRIPTION	PART NUMBER	DESCRIPTION
5/16" x 3/8"	52628	13/16" x 7/8"
7/16" x 1/2"	53032	15/16" x 1"
9/16" x 5/8"	53436	1-1/16" x 1-1/8"
11/16" x 3/4"	A714-Pouch	Pouch
	5/16" x 3/8" 7/16" x 1/2" 9/16" x 5/8"	5/16" × 3/8" 52628 7/16" × 1/2" 53032 9/16" × 5/8" 53436

(12)

WRENCHES











* * * * * MADE IN US

(12)



5 PIECES-12 PT. REVERSIBLE RATCHETING BOX WRENCH-OFFSET PATTERN SET NUMBER 9429**

Reversible Ratcheting Box Wrenches

(IJ)

PART NUMBER	DESCRIPTION	PART NUMBER	DESCRIPTION
9424++	1/4" x 5/16"	9427**	5/8" × 11/16"
9425++	3/8" x 7/16"	9428++	3/4" x 7/8"
9426++	1/2" × 9/16"	735-Roll	Denim Tool Roll



WRIGHTTOOL.COM

5 PIECES-12 PT. RATCHETING BOX WRENCH-STRAIGHT PATTERN SET NUMBER 9430⁺⁺

Metric Ratcheting Box Wrenches

PART NUMBER	DESCRIPTION	PART NUMBER	DESCRIPTION
9416++	7 x 8 mm	9419++	13 x 14 mm
9417**	9 x 10 mm	9421++	15 x 17 mm
9418++	11 x 12 mm	735-Roll	Denim Tool Roll



5 PIECES-12 PT. RATCHETING BOX WRENCH-STRAIGHT PATTERN SET NUMBER 9439^{tt}

Ratcheting Box Wrenches

PART NUMBER	DESCRIPTION	PART NUMBE
9381++	1/4" x 5/16"	9384++
9382**	3/8" x 7/16"	9386††
9383++	1/2"×9/16"	735-Roll

PART NUMBER	DESCRIPTION
9384++	5/8" × 11/16"
9386††	3/4" x 7/8"
735-Roll	Denim Tool Roll



(12)

**** MADE IN US

(12)



TT WARNING: CANCER & REPRODUCTIVE HARM **PESWARNINGS.CA.GOV** READ MORE PAGE B



STOP



WARNING: COMFORT OR PLASTIC GRIPS DO NOT PROTECT AGAINST ELECTRIC SHOCK







7 PIECES-6 & 12 PT. REVERSIBLE RATCHETING BOX WRENCH-OFFSET PATTERN SET NUMBER 9446⁺⁺



Metric Reversible Ratcheting Box Wrenches

ы

PART NUMBER	DESCRIPTION	PART NUMBER	DESCRIPTION
9431++	7mm x 8mm	9436**	15mm x 17mm
9432**	9mm x 10mm	9437**	16mm x 18mm
9434++	11mm x 12mm	9438++	19mm x 21mm
9435++	13mm x 14mm	742-Roll	Denim Tool Roll



WRIGHTTOOL.COM

7 PIECES—RATCHETING FLARE NUT WRENCH SET NUMBER 1640 $^{\scriptscriptstyle \dagger}$

PART NUMBER	DESCRIPTION	
1642†	3/8"	
1644†	7/16"	
1646†	1/2"	
1648†	9/16"	

PART NUMBER DESCRIPTION 1650⁺ 5/8" 1652⁺ 11/16" 1654⁺ 3/4" Vinyl Tool Roll Vinyl Tool Roll



4 PIECES-SPANNER WRENCH SET NUMBER 9629

Spanner Wrenches-Black

PART NUMBER	DESCRIPTION
9630	3/4 to 2", 1/8" Hook
9631	1-1/4 to 3", 5/32" Hook
9632	2 to 4-3/4", 3/16" Hook
9633	4-1/2 to 6-1/4", 5/16" Hook

Cardboard Box.

🚯 Imperial















ADJUSTABLE WRENCH - REVERSIBLE JAW

Adjustable Wrench — Reversible Jaw Countertop Display

DISPLAY WITH PRODUCT (INCLUDES IO Reversible wrenches) – DC9AGR

้เม

6" (2 wrenches)	10" (4 wrenches)
8" (2 wrenches)	12" (2 wrenches)

DISPLAY ONLY (NO PRODUCT) – DC9AGR-DISP

PRODUCT ONLY

PART NUMBER	L-LENGTH	A-MAX. Capacity
9AGO6R	6"	1-1/16"
9AG08R	8"	1-5/16"
9AG10R	10"	1-9/16"
9AG12R	12"	1-3/4"



WRIGHTTOOL.COM

ADJUSTABLE WRENCH EXTRA-SLIM JAW/ EXTRA-WIDE CAPACITY

Adjustable Wrench Extra-Slim Jaw/Extra-Wide Capacity Countertop Display

DISPLAY WITH PRODUCT (INCLUDES 12 Extra-slim wrenches) – DC9AGX

6" (6 wrenches) 8" (6 wrenches)

DISPLAY ONLY (NO PRODUCT) – DC9AGX-DISP

PRODUCT ONLY

PART NUMBER	L-LENGTH	A-MAX. Capacity
9AGO6X	6"	1-3/8"
9AGO8X	8"	1-1/2"







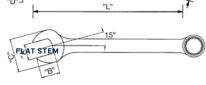






(12)





COMBINATION WRENCHES	
SATIN FINISH	

(IJ)

12 Pt. Flat Stem

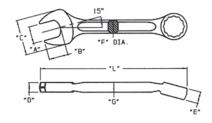
	А					
PART NUMBER	NOM. SIZE	L	C	в	D	E
1108	1/4"	4-59/64"	35/64"	5/16"	11/64"	13/64"
1110	5/16"	5-1/2"	43/64"	3/8"	3/16"	15/64"
1112	3/8"	6"	51/64"	29/64"	7/32"	17/64"
1114	7/16"	6-1/2"	15/16"	17/32"	1/4"	19/64"
1116	1/2"	7-5/32"	1-1/16"	19/32"	17/64"	11/32"
1118	9/16"	7-15/16"	1-11/64"	11/16"	19/64"	23/64"
1120	5/8"	8-35/64"	1-19/64"	3/4"	5/16"	13/32"
1122	11/16"	9-1/8"	1-27/64"	53/64"	11/32"	7/16"
1124	3/4"	10-3/64"	1-35/64"	29/32"	23/64"	15/32"
1126	13/16"	10-53/64"	1-43/64"	63/64"	27/64"	1/2"
1128	7/8"	11-3/4"	1-51/64"	61/64"	7/16"	33/64"
1130	15/16"	12-9/16"	1-29/32"	31/32"	15/32"	17/32"
1132	1"	13-5/16"	2-1/32"	1-13/64"	15/32"	5/8"
1134	1-1/16"	14-1/4"	2-5/32"	1-19/64"	31/64"	21/32"
1136	1-1/8"	15-1/8"	2-17/64"	1-23/64"	35/64"	11/16"
1138	1-3/16"	15-15/16"	2-25/64"	1-7/16"	9/16"	23/32"
1140	1-1/4"	16-13/16"	2-1/2"	1-33/64"	19/32"	3/4"

Meets or exceeds ASME B107.100.

COMBINATION WRENCHES SATIN FINISH

WRENCHES

WRIGHTTOOL.COM



12 Pt. Heavy-duty Flat Stem

		,						
PART NUMBER	A NOM. SIZE	L	C	в	D	E	F	G
1142	1-5/16"	19"	2-11/16"	1-15/32"	23/32"	7/8"	1"	3/4"
1144	1-3/8"	20"	2-11/16"	1-17/32"	23/32"	7/8"	1"	3/4"
1146	1-7/16"	21"	3"	1-19/32"	3/4"	15/16"	1-1/16"	7/8"
1148	1-1/2"	22"	3"	1-21/32"	3/4"	15/16"	1-1/16"	7/8"
1150	1-9/16"	23"	3-1/2"	1-15/16"	3/4"	15/16"	1-1/8"	7/8"
1152	1-5/8"	23"	3-1/2"	1-15/16"	3/4"	15/16"	1-1/8"	7/8"
1154	1-11/16"	23"	3-1/2"	1-15/16"	3/4"	15/16"	1-1/8"	7/8"
1156	1-3/4"	25-1/2"	3-3/4"	2-1/16"	13/16"	1"	1-1/4"	1"
1158	1-13/16"	25-1/2"	3-3/4"	2-3/32"	13/16"	1"	1-1/4"	1"
1160	1-7/8"	28"	4-1/16"	2-3/16"	7/8"	1-1/16"	1-1/4"	1"
1164	2"	28"	4-1/16"	2-5/16"	7/8"	1-1/16"	1-1/4"	1"
1166	2-1/16"	28-1/4"	4-1/4"	2-11/16"	59/64"	1-7/32"	1-1/4"	1"
1168	2-1/8"	28-1/2"	4-1/4"	2-25/64"	59/64"	1-7/32"	1-1/4"	1"
1170	2-3/16"	28-3/4"	4-1/4"	2-27/64"	59/64"	1-7/32"	1-1/4"	1"
1172	2-1/4"	29"	4-1/4"	2-29/64"	59/64"	1-7/32"	1-1/4"	1"
1176	2-3/8"	29-1/4"	4-1/2"	2-15/32"	1"	1-9/16"	1-3/8"	1-1/8"
1180	2-1/2"	29-1/2"	4-1/2"	2-1/2"	1"	1-9/16"	1-3/8"	1-1/8"
1182	2-9/16"	29-3/4"	4-1/2"	2-1/2"	1"	1-9/16"	1-3/8"	1-1/8"
1184	2-5/8"	29-3/4"	4-3/4"	2-5/8"	1-1/32"	1-5/8"	1-3/8"	1-1/8"
1188	2-3/4"	29-3/4"	4-3/4"	2-3/4"	1-1/32"	1-5/8"	1-3/8"	1-1/8"

Meets or exceeds ASME B107.100.





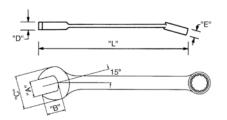


WARNING: COMFORT OR PLASTIC GRIPS DO NOT PROTECT AGAINST ELECTRIC SHOCK









METRIC COMBINATION WRENCHES	
SATIN FINISH	

(U)

12 Pt. Flat Stem

	А					
PART NUMBER	NOM. SIZE	L	C	В	D	E
11-06mm	6mm	124.66	14.22	7.65	4.32	4.80
11-07mm	7mm	132.26	15.39	8.51	4.67	5.31
11-08mm	8mm	139.37	17.32	9.65	4.90	5.79
11-09mm	9mm	147.40	19.38	9.88	5.33	6.43
11-10mm	10mm	155.85	21.46	11.13	5.77	7.06
11-11mm	11mm	165.13	23.47	13.46	6.20	7.70
11-12mm	12mm	173.86	25.20	12.98	6.48	7.87
11-13mm	13mm	181.76	26.92	15.75	6.73	8.51
11-14mm	14mm	201.80	29.82	17.02	7.26	8.99
11-15mm	15mm	209.25	31.42	17.02	7.82	9.63
11-16mm	16mm	216.92	33.02	19.05	8.13	10.26
11-17mm	17mm	231.78	36.07	20.57	8.59	11.18
11-18mm	18mm	242.57	37.52	21.84	8.89	11.43
11-19mm	19mm	255.24	39.12	22.86	9.17	11.68
11-20mm	20mm	275.13	42.29	24.13	10.59	12.57
11-21mm	21mm	286.97	43.92	23.42	10.92	12.93
11-22mm	22mm	298.09	45.52	24.08	11.23	13.26
11-23mm	23mm	308.81	46.94	24.38	11.58	13.39
11-24mm	24mm	319.13	48.34	24.64	11.94	13.49
11-25mm	25mm	338.12	51.41	30.23	11.99	15.85
11-26mm	26mm	350.52	52.86	31.50	13.11	16.00
11-27mm	27mm	363.58	54.36	32.77	12.07	16.51
11-28mm	28mm	384.18	57.40	33.78	13.72	17.40
11-29mm	29mm	384.18	57.40	35.05	13.72	17.40
11-30mm	30mm	404.83	60.58	36.32	14.35	18.03
11-32mm	32mm	423.88	63.63	38.61	14.99	18.80
Maata ar avaaa		100				

Meets or exceeds ASME B107.100.











۳L

METRIC COMBINATION WRENCHES SATIN FINISH

(IJ)

(12)

12 Pt. Heavy-duty Flat Stem								
PART NUMBER	A NOM. SIZE	L	C	в	D	E	F	G
11-36mm	36mm	533.40	76.20	31.75	18.92	23.61	27.00	20.64
11-41mm	41mm	584.20	88.90	48.42	19.05	23.61	28.58	20.64
11-46mm	46mm	647.70	95.25	53.58	20.64	25.40	31.75	25.40
11-50mm	50mm	723.90	103.19	58.74	22.23	26.99	31.75	25.40
11-55mm	55mm	730.25	114	59	25	40	32	25
11-60mm	60mm	730.25	114	62	25	40	35	29
11-65mm	65mm	755.65	140	60	29	43	35	29
11-70mm	70mm	755.65	140	65	29	43	35	29
11-75mm*	75mm	863.60	146	76	35	48	38	32
11-80mm*	80mm	939.80	157	83	35	48	44	36

*Black Industrial Finish. Meets or exceeds ASME B107.100.

FULL POLISH COMBINATION WRENCHES-12 PT.

	Α					
PART NUMBER	NOM.SIZE	L	C	В	D	E
1208	1/4"	4-59/64"	35/64"	5/16"	11/64"	13/64"
1210	5/16"	5-1/2"	43/64"	3/8"	3/16"	15/64"
1212	3/8"	6"	51/64"	29/64"	7/32"	17/64"
1214	7/16"	6-1/2"	15/16"	17/32"	1/4"	19/64"
1216	1/2"	7-5/32"	1-1/16"	19/32"	17/64"	11/32"
1218	9/16"	7-15/16"	1-11/64"	11/16"	19/64"	23/64"
1220	5/8"	8-35/64"	1-19/64"	3/4"	5/16"	13/32"
1222	11/16"	9-1/8"	1-27/64"	53/64"	11/32"	7/16"
1224	3/4"	10-3/64"	1-35/64"	29/32"	23/64"	15/32"
1226	13/16"	10-53/64"	1-43/64"	63/64"	27/64"	1/2"
1228	7/8"	11-3/4"	1-51/64"	61/64"	7/16"	33/64"
1230	15/16"	12-9/16"	1-29/32"	31/32"	15/32"	17/32"
1232	1"	13-5/16"	2-1/32"	1-13/64"	15/32"	5/8"
1234	1-1/16"	14-1/4"	2-5/32"	1-19/64"	31/64"	21/32"
1236	1-1/8"	15-1/8"	2-17/64"	1-23/64"	35/64"	11/16"
1238	1-3/16"	15-15/16"	2-25/64"	1-7/16"	17/32"	23/32"
1240	1-1/4"	16-13/16"	2-1/2"	1-33/64"	19/32"	3/4"

Meets or exceeds ASME B107.100.



"D"-



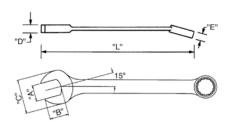












METRIC FULL POLISH COMBINATION	
WRENCHES—12 PT.	

 $\langle \boldsymbol{\omega} \rangle$

	(12)
--	------

	А					
PART NUMBER	NOM. SIZE	L	C	В	D	E
12-06mm	6mm	124.66	14.22	7.65	4.32	4.80
12-07mm	7mm	132.26	15.39	8.51	4.67	5.31
12-08mm	8mm	139.37	17.32	9.65	4.90	5.79
12-09mm	9mm	147.40	19.38	9.88	5.33	6.43
12-10mm	10mm	155.85	21.46	11.13	5.77	7.06
12-11mm	11mm	165.13	23.47	13.42	6.20	7.70
12-12mm	12mm	173.86	25.20	12.98	6.48	7.87
12-13mm	13mm	181.76	26.92	15.75	6.73	8.51
12-14mm	14mm	201.80	29.82	17.02	7.26	8.99
12-15mm	15mm	209.25	31.42	17.02	7.82	9.63
12-16mm	16mm	216.92	33.02	19.05	8.13	10.26
12-17mm	17mm	231.78	36.07	20.57	8.59	11.18
12-18mm	18mm	242.57	37.52	21.84	8.89	11.43
12-19mm	19mm	255.24	39.12	21.86	9.17	11.68
12-20mm	20mm	275.13	42.29	24.13	10.59	12.57
12-21mm	21mm	286.97	43.92	23.42	10.92	12.93
12-22mm	22mm	298.09	45.52	24.08	11.23	13.26
12-23mm	23mm	308.81	46.94	24.38	11.58	13.39
12-24mm	24mm	319.13	48.34	24.64	11.94	13.49

Meets or exceeds ASME B107.100.

COMBINATION WRENCHES-12 PT.

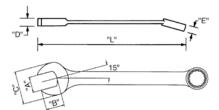
WRENCHES

Black Industrial Finish

	Α					
PART NUMBER	NOM. SIZE	L	C	В	D	E
31108	1/4"	4-59/64"	35/64"	5/16"	11/64"	13/64"
31110	5/16"	5-1/2"	43/64"	3/8"	3/16"	15/64"
31112	3/8"	6"	51/64"	29/64"	7/32"	17/64"
31114	7/16"	6-1/2"	15/16"	17/32"	1/4"	19/64"
31116	1/2"	7-5/32"	1-1/16"	19/32"	17/64"	11/32"
31118	9/16"	7-15/16"	1-11/64"	11/16"	19/64"	23/64"
31120	5/8"	8-35/64"	1-19/64"	3/4"	5/16"	13/32"
31122	11/16"	9-1/8"	1-27/64"	53/64"	11/32"	7/16"
31124	3/4"	10-3/64"	1-35/64"	29/32"	23/64"	15/32"
31126	13/16"	10-53/64"	1-43/64"	63/64"	27/64"	1/2"
31128	7/8"	11-3/4"	1-51/64"	61/64"	7/16"	33/64"
31130	15/16"	12-9/16"	1-29/32"	31/32"	15/32"	17/32"
31132	1"	13-5/16"	2-1/32"	1-13/64"	15/32"	5/8"
31134	1-1/16"	14-1/4"	2-5/32"	1-19/64"	31/64"	21/32"
31136	1-1/8"	15-1/8"	2-17/64"	1-23/64"	35/64"	11/16"
31138	1-3/16"	15-15/16"	2-25/64"	1-7/16"	17/32"	23/32"
31140	1-1/4"	16-13/16"	2-1/2"	1-33/64"	19/32"	3/4"

Meets or exceeds ASME B107.100.







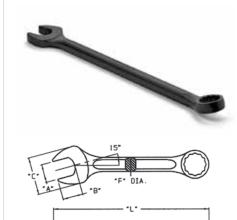




WARNING: COMFORT OR PLASTIC GRIPS DO NOT PROTECT AGAINST ELECTRIC SHOCK



(12)



٠ċ٠

-0·

COMBINATION WRENCHES-12 PT. HEAVY-DUTY FLAT STEM

(U)

Black Industrial Finish

PART	A		_	_	_	_	_	_
NUMBER	NOM. SIZE		C	B	0.0.00	E	F	G
31142	1-5/16"	19"	2-11/16"	1-15/32"	23/32"	7/8"	1"	
31144	1-3/8"	20"	2-11/16"	1-17/32"	23/32"	7/8"	1"	
31146	1-7/16"	21"	3"	1-19/32"	3/4"	15/16"	1-1/16"	
31148	1-1/2"	22"	3"	1-21/32"	3/4"	15/16"	1-1/16"	
31152	1-5/8"	23"	3-1/2"	1-15/16"	3/4"	15/16"	1-1/8"	
31154	1-11/16"	23"	3-1/2"	1-15/16"	3/4"	15/16"	1-1/8"	
31156	1-3/4"	25-1/2"	3-3/4"	2-1/16"	13/16"	1"	1-1/4"	
31158	1-13/16"	25-1/2"	3-3/4"	2-3/32"	13/16"	1"	1-1/4"	
31160	1-7/8"	28"	4-1/16"	2-3/16"	7/8"	1-1/16"	1-1/4"	
31164	2"	28"	4-1/16"	2-5/16"	7/8"	1-1/16"	1-1/4"	
31166	2-1/16"	28-1/4"	4-1/4"	2-11/16"	59/64"	1-7/32"	1-1/4"	
31168	2-1/8"	28-1/2"	4-1/4"	2-25/64"	59/64"	1-7/32"	1-1/4"	
31170	2-3/16"	28-3/4"	4-1/4"	2-27/64"	59/64"	1-7/32"	1-1/4"	
31172	2-1/4"	29"	4-1/4"	2-29/64"	59/64"	1-7/32"	1-1/4"	
31176	2-3/8"	29-1/4"	4-1/2"	2-15/32"	1"	1-9/16"	1-3/8"	
31180	2-1/2"	29-1/2"	4-1/2"	2-1/2"	1"	1-9/16"	1-3/8"	
1190	2-13/16"	34"	5-3/4"	3"	1-3/8"	1-7/8"	1-1/2"	1-1/4"
1192	2-7/8"	34"	5-3/4"	3"	1-3/8"	1-7/8"	1-1/2"	1-1/4"
1194	2-15/16"	34"	5-3/4"	3"	1-3/8"	1-7/8"	1-1/2"	1-1/4"
1196	3"	34"	5-3/4"	3"	1-3/8"	1-7/8"	1-1/2"	1-1/4"
1198	3-1/16"	34"	5-3/4"	3"	1-3/8"	1-7/8"	1-1/2"	1-1/4"
11X00	3-1/8"	37"	6-3/16"	3-1/4"	1-3/8"	1-7/8"	1-3/4"	1-7/16"
11X04	3-1/4"	37"	6-3/16"	3-1/4"	1-3/8"	1-7/8"	1-3/4"	1-7/16"
11X08	3-3/8"	37"	6-3/16"	3-1/2"	1-3/8"	1-7/8"	1-3/4"	1-7/16"
11X12	3-1/2"	37"	6-3/16"	3-1/2"	1-3/8"	1-7/8"	1-3/4"	1-7/16"
11X16	3-5/8"	40"	7"	3-7/8"	1-5/8"	2"	1-7/8"	1-1/2"
11X20	3-3/4"	40"	7"	3-7/8"	1-5/8"	2"	1-7/8"	, 1-1/2"
11X24	3-7/8"	40"	7"	3-15/16"	1-5/8"	2"	1-7/8"	1-1/2"
11X28	4"	40"	7"	4"	1-5/8"	2"	1-7/8"	1-1/2"
Meets or	r exceeds A	SME B10	7.100.					

WRENCHES











METRIC COMBINATION WRENCHES 12 PT.	12

Black Industrial Finish

 $\langle u \rangle$

	A					
PART NUMBER	NOM. SIZE	L	C	В	D	E
41106	6mm	124.66	14.22	7.65	4.32	4.80
41107	7mm	132.26	15.39	8.51	4.67	5.31
41108	8mm	139.37	17.32	9.65	4.90	5.79
41109	9mm	147.40	19.38	9.88	5.33	6.43
41110	10mm	155.85	21.46	11.13	5.77	7.06
41111	11mm	165.13	23.47	13.42	6.20	7.70
41112	12mm	173.86	25.20	12.98	6.48	7.87
41113	13mm	181.76	26.92	15.75	6.73	8.51
41114	14mm	201.80	29.82	17.02	7.26	8.99
41115	15mm	209.25	31.42	17.02	7.82	9.63
41116	16mm	216.92	33.02	19.05	8.13	10.26
41117	17mm	231.78	36.07	20.57	8.59	11.18
41118	18mm	242.57	37.52	21.84	8.89	11.43
41119	19mm	255.24	39.12	21.86	9.17	11.68
41120	20mm	275.13	42.29	24.13	10.59	12.57
41121	21mm	286.97	43.92	23.42	10.92	12.93
41122	22mm	298.09	45.52	24.08	11.23	13.26
41123	23mm	308.81	46.94	24.38	11.58	13.39
41124	24mm	319.13	48.34	24.64	11.94	13.49

Meets or exceeds ASME B107.100.







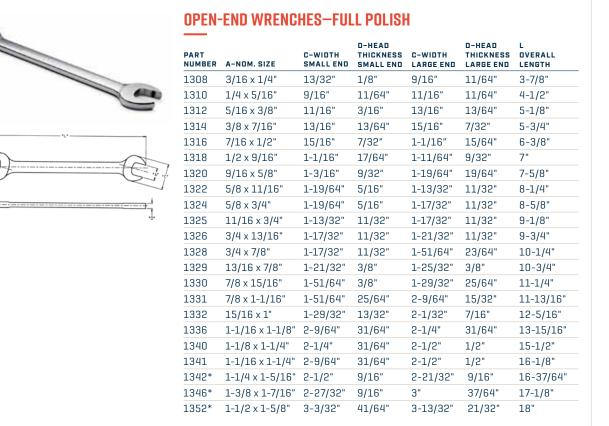


WARNING: COMFORT OR PLASTIC GRIPS DO NOT PROTECT AGAINST ELECTRIC SHOCK

OPEN-END WRENCHES



WRENCHES

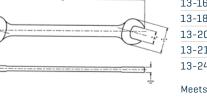


 $\langle u \rangle$

*Satin Finish. Meets or exceeds ASME B107.100.

METRIC OPEN-END WRENCHES-FULL POLISH

PART NUMBER	A-NOM. SIZE	C-WIDTH Small end	D-HEAD THICKNESS SMALL END	C-WIDTH Large end	D-HEAD THICKNESS LARGE END	
13-0607mm	6mm x 7mm	14.29	4.36	17.46	4.36	114.30
13-0708mm	7mm x 8mm	14.29	4.36	17.46	4.36	114.30
13-0809mm	8mm x 9mm	17.46	4.76	20.64	5.16	130.18
13-1011mm	10mm x 11mm	20.64	5.16	23.81	5.55	146.05
13-1213mm	12mm x 13mm	23.81	5.55	26.99	5.95	161.93
13-1415mm	14mm x 15mm	29.76	7.11	31.42	7.54	186.53
13-1617mm	16mm x 17mm	33.32	7.92	35.72	8.73	209.55
13-1819mm	18mm x 19mm	35.72	8.73	39.12	8.73	231.78
13-2022mm	20mm x 22mm	42.07	9.53	45.24	9.53	273.05
13-2123mm	21mm x 23mm	42.86	9.53	46.83	10.32	293.69
13-2426mm	24mm x 26mm	48.42	10.32	51.59	11.11	312.74



2

Meets or exceeds ASME B107.100







OPEN-END WRENCHES





15° & 60° Angl	e Open-End Wrench	es		
PART NUMBER	A Nom. size	C WIDTH	D HEAD THICKNESS	L Overall length
1361	11/32" x 11/32"	3/4"	3/16"	4-3/4"
1362	3/8" x 3/8"	3/4"	3/16"	4-3/4"
1364	7/16" x 7/16"	7/8"	15/64"	5"
1366	1/2" x 1/2"	31/32"	15/64"	5-1/4"
1368	9/16" x 9/16"	1-1/16"	1/4"	5-3/4"
1370	5/8" x 5/8"	1-1/8"	17/64"	6-1/4"
1372	11/16" × 11/16"	1-3/16"	9/32"	6-3/4"
1374	3/4" x 3/4"	1-7/16"	9/32"	7-1/4"
1376	13/16" x 13/16"	1-1/2"	9/32"	7-5/8"
1378	7/8" x 7/8"	1-5/8"	9/32"	8"
1380	15/16" × 15/16"	1-3/4"	9/32"	8-3/4"
1382	1" x 1"	1-7/8"	19/64"	9-1/2"
1383	1-1/16" × 1-1/16"	2"	19/64"	10"
1384	1-1/8" × 1-1/8"	2-1/8"	5/16"	11"
1385	13/16" × 13/16"	2-1/8"	5/16"	11"
1386	1-1/4" × 1 1/4"	2-3/8"	21/64"	11-3/4"
1388	1-3/8" × 1-3/8"	2-5/8"	13/32"	12-1/2"
1389	1-7/16" x 1-7/16"	2-5/8"	13/32"	12-1/2"
1390	1-1/2" × 1-1/2"	2-5/8"	13/32"	12-1/2"
1392	1-5/8" × 1-5/8"	3-3/16"	19/64"	15-7/8"
1393	1-11/16" × 1-11/16"	3-5/16"	31/64"	16-9/16"
1394	1-3/4" × 1-3/4"	3-7/16"	1/2"	17-1/4"
1395	1-13/16" × 1-13/16"	3-9/16"	33/64"	18"
1396	1-7/8" × 1-7/8"	3-11/16"	35/64"	18-5/8"
1398	2" x 2"	3-15/16"	9/16"	19-1/4"

DOUBLE ANGLE OPEN-END WRENCHES-15° & 60° ANGLE

Meets or exceeds ASME B107.100.

(IJ)












BOX END WRENCHES





(ม)

Meets or exceeds ASME B107.100

METRIC BOX END WRENCHES-12 PT. STANDARD **DOUBLE OFFSET**

PART NUMBER	NOM. SIZE	Α	C	в	D
50810mm	8mm x 10mm	16.38	6.10	14.10	5.59
51011mm	10mm x 11mm	18.03	8.51	16.51	7.87
51113mm	11mm x 13mm	20.57	8.89	18.03	8.51
51213mm	12mm x 13mm	22.61	9.14	20.45	8.89
51214mm	12mm x 14mm	23.88	9.14	20.83	8.89
51315mm	13mm x 15mm	25.40	9.65	22.48	9.14
51415mm	14mm x 15mm	25.40	9.65	23.88	9.14
51618mm	16mm x 18mm	28.70	11.94	26.42	10.92
51719mm	17mm x 19mm	30.73	12.45	28.70	12.19
51922mm	19mm x 22mm	34.42	13.72	29.34	12.45
52224mm	22mm x 24mm	36.83	14.22	34.42	13.72

Meets or exceeds ASME B107.100.

Œ

LARGE



WRIGHTTOOL.COM

(12)

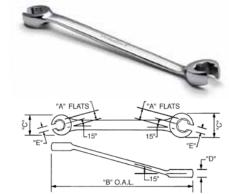






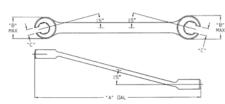


FLARE NUT WRENCHES



FULL POLIS	H FLARE NUT	WRENCH	ES-6 PT.		Œ
PART NUMBER	A NOM. SIZE	в	С	D	E
1614	3/8" 7/16"	6-1/4"	51/64" 7/8"	5/16" 11/32"	7/32" 9/32"
1618	1/2" 9/16"	7-1/2"	31/32" 1-1/16"	3/8" 7/16"	11/32" 13/32"
1622	5/8" 11/16"	8-1/2"	1-7/64" 1-15/64"	7/16" 1/2"	15/32" 17/32"
1628	3/4" 7/8"	9"	1-5/16" 1-7/16"	17/32" 9/16"	9/16" 5/8"





WRIGHTTOOL.COM

Meets or exceeds A	SME B107.100.
--------------------	---------------

FULL POLISH METRIC FLARE NUT WRENCHES-6 PT.

PART NUMBER	NOM. SIZE	А	в	C	HEAD Thickness
16-11mm	9mm	150.81	18.67	7.44	6.31
10-1111111	11mm	120.81	21.44	8.10	7.47
16-12mm	10mm	163.51	20.14	7.70	7.57
	12mm	103.51	22.23	8.33	8.36
16-14mm	13mm	168.26	23.62	9.02	10.13
	14mm	100.20	25.40	9.70	10.87
16-17mm	15mm	187.33	28.65	10.62	13.28
	17mm	107.33	29.92	11.43	14.86
16 01mm	19mm	200.03	31.75	12.17	14.81
16-21mm	21mm	200.03	35.36	12.65	18.11

Meets or exceeds ASME B107.100.

MADE IN USA

6





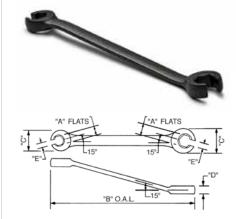








FLARE NUT & RATCHETING FLARE NUT WRENCHES



FLARE NUT WRENCHES-6 PT.

U

Black Industrial Finish

PART NUMBER	NOM. SIZE	в	C	D	E
31614	3/8" 7/16"	6-1/4"	51/64" 7/8"	5/16" 11/32"	7/32" 9/32"
31618	1/2" 9/16"	7-1/2"	31/32" 1-1/16"	3/8" 7/16"	11/32" 13/32"
31622	5/8" 11/16"	8-1/2"	1-7/64" 1-15/64"	7/16" 1/2"	15/32" 17/32"

Meets or exceeds ASME B107.100.

RATCHETING FLARE NUT WRENCHES-12 PT.



WRIGHTTOOL.COM

PART NUMBER	NOM. SIZE	L	w	т	A	в	С
1642†	3/8"	5.41"	1"	0.28"	.377392"	SAME	0.025"
1644†	7/16"	5.41"	1"	0.28"	.443454"	.439454"	0.025"
1646†	1/2"	5.41"	1"	0.28"	.506517"	.502517"	0.025"
1648†	9/16"	7.25"	1.32"	0.38"	.570579"	.564579"	0.035"
1650†	5/8"	7.25"	1.32"	0.38"	.633642"	.627542"	0.035"
1652†	11/16"	7.25"	1.32"	0.38"	.696706"	.689706"	0.035"
1654†	3/4"	7.25"	1.32"	0.38"	.759769"	.752769"	0.035"
1656†	13/16"	9.35"	1.67"	0.44"	.814832"	SAME	0.040"
1658†	7/8"	9.35"	1.67"	0.44"	.886895"	.877895"	0.040"
1660†	15/16"	9.35"	1.67"	0.51"	.938958"	SAME	0.040"
1662†	1"	9.35"	1.67"	0.51"	1.012-1.022"	1.002-1.02	0.040"

High carbon steel jaws with black conversion coat finish. Heavy gauge, heat treated handles. Stainless steel rivets for maximum strength. Stainless steel jaw springs.

FUNCTION

Simply snap open the large jaw (smaller jaw cocks inward automatically) and the wrench is ready for operation. Engage fitting or fastener in the manner shown in the illustrations, and apply necessary torque. Move wrench in the opposite direction and the wrench ratchets with each 30° turn.



ADE IN US

(6)

(12)







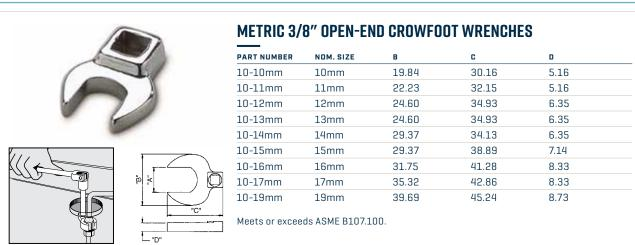




CROWFOOT WRENCHES



(12)



(M)



WRIGHTTOOL.COM

|--|--|

PART NUMBER	NOM. SIZE	A Slot Width	B HEAD DIAMETER	C Length	D Head Thickness
1060	5/8"	15/32"	15/16"	47/64"	11/16"
1062	11/16"	17/32"	1-1/32"	25/32"	11/16"
1064	3/4"	9/16"	1-1/8"	53/64"	23/32"
1066	13/16"	5/8"	1-13/64"	7/8"	23/32"
1068	7/8"	11/16"	1-19/64"	15/16"	3/4"
1070	15/16"	25/32"	1-3/8"	15/16"	3/4"
1072	1"	3/4"	1-29/64"	1-1/64"	25/32"

1-17/32"

1-3/64"

25/32"

3/8" DRIVE CROWFOOT WRENCH-FLARE NUT 12 PT.

25/32"

Meets or exceeds ASME B107.100.

1-1/16"

1074



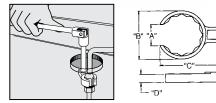






CROWFOOT & SERVICE WRENCHES





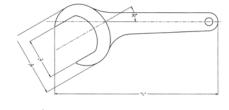
PART NUMBER	NOM. SIZE	A Slot Width	B HEAD DIAMETER	C Length	D Head Thickness
1080	1-1/8"	27/32"	1-5/8"	1-5/32"	7/8"
1081	1-3/16"	29/32"	1-11/16"	1-3/16"	7/8"
1082	1-1/4"	15/16"	1-25/32"	1-15/64"	7/8"
1083	1-5/16"	31/32"	1-27/32"	1-17/64"	7/8"
1084	1-3/8"	1-1/16"	1-15/16"	1-5/16"	15/16"
1085	1-7/16"	1-1/16"	2"	1-11/32"	15/16"
1086	1-1/2"	1-1/8"	2-1/16"	1-3/8"	15/16"
1087	1-9/16"	1-5/32"	2-5/32"	1-27/64"	15/16"
1088	1-5/8"	1-7/32"	2-7/32"	1-29/64"	15/16"
1089	1-11/16"	1-5/16"	2-5/16"	1-33/64"	1"
1090	1-3/4"	1-5/16"	2-3/8"	1-35/64"	1"
1091	1-13/16"	1-11/32"	2-15/32"	1-19/32	1"
1092	1-7/8"	1-3/8"	2-9/16"	1-41/64"	1-1/16"
1093	1-15/16"	1-7/16"	2-5/8"	1-43/64"	1-1/16"
1094	2"	1-9/16"	2-23/32"	1-23/32"	1-1/16"

1/2" DRIVE CROWFOOT WRENCH-FLARE NUT 12 PT.

Meets or exceeds ASME B107.100.

SERVICE WRENCHES-30° ANGLE

(u)



PART NUMBER	A NOM. SIZE	в	C	L
1424	3/4"	1-5/8"	7/32"	6-1/2"
1426	13/16"	1-5/8"	7/32"	6-1/2"
1428	7/8"	1-5/8"	7/32"	6-1/2"
1430	15/16"	1-7/8"	7/32"	6-7/8"
1432	1"	1-7/8"	7/32"	6-7/8"
1434	1-1/16"	1-7/8"	7/32"	6-7/8"
1436	1-1/8"	2-1/16"	7/32"	7-1/4"
1438	1-3/16"	2-1/16"	7/32"	7-1/4"
1440	1-1/4"	2-1/16"	7/32"	7-1/4"
1442	1-5/16"	2-1/2"	1/4"	7-11/16"
1444	1-3/8"	2-1/2"	1/4"	7-11/16"
1446	1-7/16"	2-1/2"	1/4"	7-11/16"
1448	1-1/2"	2-1/2"	1/4"	7-11/16"
1450	1-9/16"	2-5/8"	1/4"	8-1/16"
1452	1-5/8"	2-5/8"	1/4"	8-1/16"
1456	1-3/4"	3-1/8"	9/32"	8-9/16"
1458	1-13/16"	3-1/8"	9/32"	8-9/16"
1460	1-7/8"	3-1/8"	9/32"	8-9/16"
1462	1-15/16"	3-1/8"	9/32"	8-9/16"
1464	2"	3-1/2"	9/32"	9"
1468	2-1/8"	3-1/2"	9/32"	9
1472	2-1/4"	3-1/2"	9/32"	9"

Meets or exceeds ASME B107.100.

67		



WRIGHTTOOL.COM



**** MADE IN US UV

(12)







ADJUSTABLE SPANNER WRENCHES





ADJUSTABLE HOOK SPANNER WRENCHES

(u)

PART NUMBER	NOM. SIZE	A Handle Thickness	B HOOK THICKNESS	С НООК DEPTH	D Length
9630	3/4 to 2"	1/4"	11/32"	1/8"	6-3/8"
9631	1-1/4 to 3"	9/32"	13/32"	5/32"	8-1/8"
9632	2 to 4-3/4"	5/16"	15/32"	3/16"	11-3/8"
9633	4-1/2 to 6-1/4"	5/16"	15/32"	1/4"	12-1/8"
9634	6-1/8 to 8-3/4"	5/16"	15/32"	5/16"	13-3/4"



WRIGHTTOOL.COM

ADJUSTABLE FACE SPANNER WRENCHES

Black Industrial Finish

Black Industrial Finish

PART NUMBER	EXTREME CAPACITY	A PIN LENGTH	B PIN DIAMETER	C Overall length
9636	2"	1/4"	3/16"	6-3/8"
9637	3"	1/4"	1/4"	8-1/4"
9638	4"	1/2"	5/16"	10-3/8"

ADJUSTABLE PIN SPANNER WRENCHES

Black Industrial Finish

PART NUMBER	CAPACITY RANGE	A Handle Thickness	B Hook Thickness	C PIN DIAMETER	D Pin Length	E Length
9640	3/4 to 2"	1/4"	11/32"	1/8"	1/8"	6-3/8"
9641	3/4 to 2"	1/4"	11/32"	3/16"	5/32"	6-3/8"
9642	1-1/4 to 3"	9/32"	13/32"	3/16"	3/16"	8-1/8"
9643	1-1/4 to 3"	9/32"	13/32"	1/4"	7/32"	8-1/8"
9644	2 to 4-3/4"	5/16"	15/32"	1/4"	1/4"	11-3/8"
9645	4-1/2 to 6-1/4"	5/16"	15/32"	3/8"	1/4"	12-1/8"







WARNING: COMFORT OR PLASTIC GRIPS DO NOT PROTECT AGAINST ELECTRIC SHOCK

WRIGHT 😡

ADJUSTABLE WRENCHES





ADJUSTABLE WRENCHES

(IJ)

Chrome Finish

PART NUMBER	L-LENGTH	A-MAX. CAPACITY	
9ACO4 ⁺	4"	1/2"	
9AC06 ⁺	6"	15/16"	
9AC08 ⁺	8"	1-3/16"	
9AC10 ⁺	10"	1-3/8"	
9AC12 ⁺	12"	1-1/2"	
9AC15 ⁺	15"	1-11/16"	
9AC18 ⁺	18"	2-1/8"	
9AC24 ⁺	24"	2-7/16"	

Meets or exceeds ASME B107.100. Made in Spain.

ADJUSTABLE WRENCHES

Black Industrial Finish

PART NUMBER	L-LENGTH	A-MAX. CAPACITY
9AB04	4"	1/2"
9AB06	6"	15/16"
9AB08	8"	1-3/16"
9AB10	10"	1-3/8"
9AB12	12"	1-1/2"
9AB15	15"	1-11/16"
9AB18	18"	2-1/8"
9AB24	24"	2-7/16"

Meets or exceeds ASME B107.100. Made in Spain.



RADOR

larairt 🥹

GIANT ADJUSTABLE WRENCH

PART NUMBER	L-CAPACITY	HEAD THICKNESS	WEIGHT	
9AC30	2-3/4"—4-3/4" (in 1/8" increments)	1-1/8"	31 lbs.	
9AC36	2-3/4"—4-3/4" (in 1/8" increments)	1-1/8"	31 lbs.	

Meets or exceeds ASME B107.100.











ADJUSTABLE WRENCHES



WRIGHT ULTIMATE GRIP ADJUSTABLE WRENCHES

PART NUMBER	L-LENGTH	A-MAX. CAPACITY
9AG04 ^{†*}	4"	1/2"
9AG06†	6"	15/16"
9AG08†	8"	1-3/16"
9AG10 ⁺	10"	1-3/8"
9AG12†	12"	1-1/2"

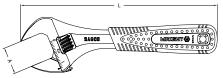
Meets or exceeds ASME B107.100.

้เม

Made in Spain.

*Plastic dipped handle, not featured Wright Ultimate Grip handle





WRIGHTTOOL.COM

WRIGHT ULTIMATE GRIP ADJUSTABLE WRENCHES

Black Industrial Finish

PART NUMBER	L-LENGTH	A-MAX. CAPACITY	
9ABG04 ^{+*}	4"	1/2"	
9ABG06 ⁺	6"	15/16"	
9ABG08 ⁺	8"	1-3/16"	
9ABG10 ⁺	10"	1-3/8"	
9ABG12 ⁺	12"	1-1/2"	

Meets or exceeds ASME B107.100.

Made in Spain.

*Plastic dipped handle, not featured Wright Ultimate Grip handle



ADJUSTABLE WRENCH – REVERSIBLE JAW

PART NUMBER	L-LENGTH	A-MAX. CAPACITY
9AGO6R	6"	1-1/16"
9AGO8R	8"	1-5/16"
9AG10R	10"	1-9/16"
9AG12R	12"	1-3/4"

Meets or exceeds ASME B107.100.

Made in Spain.

*Plastic dipped handle, not featured Wright Ultimate Grip handle



ADJUSTABLE WRENCH EXTRA-SLIM JAW/ EXTRA-WIDE CAPACITY

PART NUMBER	L-LENGTH	A-MAX. CAPACITY
9AGO6X	6"	1-3/8"
9AGO8X	8"	1-1/2"

Meets or exceeds ASME B107.100.

Made in Spain.

*Plastic dipped handle, not featured Wright Ultimate Grip handle











* * * * *

PIPE WRENCHES



WRENCHES

RIDGID



PIPE WRENCHES-HEAVY-DUTY DESIGN

PART NUMBER	LENGTH	MAX. PIPE DIAMETER	
9R31000	6"	3/4"	
9R31005	8"	1"	
9R31010	10"	1-1/2"	
9R31015	12"	2"	
9R31020	14"	2"	
9R31025	18"	2-1/2"	
9R31030	24"	3"	
9R31035	36"	5"	
9R31040	48"	6"	



PIPE WRENCHES-HEAVY-DUTY DESIGN-ALUMINUM

PART NUMBER	LENGTH	MAX. PIPE DIAMETER	
9R31090	10"	1-1/2"	
9R31095	14"	2"	
9R31100	18"	2-1/2"	
9R31105	24"	3"	
9R31110	36"	5"	
9R31115	48"	6"	





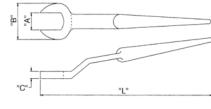




CONSTRUCTION—STRUCTURAL WRENCHES







CONSTRUCTION-STRUCTURAL SPUD WRENCHES, OFFSET HEAD

	Α					
PART NUMBER	NOM.SIZE	В	C	L	NUT TYPE	BOLT SIZE
1726	13/16"	2"	17/32"	14-1/2"	U.S. Regular	1/2"
1728	7/8"	2"	17/32"	14-1/2"	U.S. Heavy	1/2"
1730	15/16"	2"	17/32"	14-1/2"	Utility	5/8"
1732	1"	2"	17/32"	14-1/2"	U.S. Regular	5/8"
1734	1-1/16"	2-1/4"	5/8"	17"	U.S. Heavy	5/8"
1736	1-1/8"	2-1/4"	5/8"	17"	U.S. Regular	3/4"
1740	1-1/4"	2-13/16"	11/16"	17-1/2"	U.S. Heavy	3/4"
1742	1-5/16"	2-13/16"	11/16"	19"	U.S. Regular	7/8"
1746	1-7/16"	3-1/8"	3/4"	20"	U.S. Heavy	7/8"
1748	1-1/2"	3-1/8"	3/4"	20"	U.S. Regular	1"
1752	1-5/8"	3-19/32"	13/16"	23"	U.S. Heavy	1"
1753	1-13/16"	4"	29/32"	23-1/4"	U.S. Heavy	1-1/8"
1754	1-7/8"	4"	29/32"	23-1/4"	U.S. Regular	1-1/4"
1755	2"	4"	29/32"	23-1/4"	U.S. Heavy	1-1/4"

CONSTRUCTION-STRUCTURAL 12 PT. SPUD HANDLE BOX WRENCHES

Black Industrial Finish

PART NUMBER	NOM. SIZE	Α	в	C	L
1756	13/16"	1-15/32"	11/16"	1-25/32"	12"
1758	7/8"	1-15/32"	11/16"	1-25/32"	12"
1760	15/16"	1-5/8"	13/16"	1-61/64"	12"
1762	1"	1-5/8"	13/16"	1-61/64"	12"
1764	1-1/16"	1-53/64"	7/8"	2-9/64"	15"
1766	1-1/8"	1-53/64"	7/8"	2-9/64"	15"
1770	1-1/4"	2-5/64"	15/16"	2-21/64"	17"
1772	1-5/16"	2-5/64"	15/16"	2-21/64"	17"
1776	1-7/16"	2-3/8"	1-1/8"	2-3/4'	21"
1778	1-1/2"	2-3/8"	1-1/8"	2-3/4"	21"
1782	1-5/8"	2-5/8"	1-3/16"	2-7/8"	22"
1784	1-11/16"	2-5/8"	1-3/16"	2-7/8"	22"
1788	1-13/16"	2-29/32"	1-1/4"	3"	23"
1790	1-7/8"	2-29/32"	1-1/4"	3"	23"
1794	2"	3-5/32"	1-3/8"	3-5/32"	24-1/2"
1795	2-3/16"	3-15/32"	1-1/2"	3-1/2"	26"
1796	2-3/8"	3-23/32"	1-5/8"	3-11/16"	28"
1797	2-9/16"	3-29/32"	1-3/4"	3-13/16"	30"
1798	2-3/4"	4-5/32"	1-7/8"	3-29/32"	30"
Some items may be special order.					

WRENCHES



	'L"
"B"	

WRIGHT	
---------------	--



WARNING: WEAR SAFETY GOGGLES USER AND BYSTANDER



CONSTRUCTION-STRUCTURAL RATCHET & SLUGGING WRENCH ADAPTOR



CONSTRUCTION SPUD RATCHET

(U)



WRENCHES

**** MADE IN US VIV

Black Industrial Finish. Features 1/2" drive and a heavy-duty round head. Requires only 4° arc swing for tight spots.

PART NUMBER	L	NUMBER	A	RENEWAL
	OVERALL LENGTH	OF TEETH	HEAD DIAMETER	KIT NUMBER
4428	15"	45	1-5/8"	34491



0

SLUGGING WRENCH ADAPTOR

PART NUMBER	DESCRIPTION
1900	1"M × 1"F
1901	3/4"M x 3/4"F





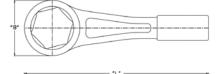


STRIKING WRENCHES



12







STRAIGHT HANDLE STRIKING FACE BOX WRENCHES
12 PT.—HEAVY-DUTY

Black Industrial Finish

PART NUMBER	A Nom. Size	B HEAD DIAMETER	C HEAD THICKNESS	L Overall length
1832	1"	1-25/32"	5/8"	9-1/8"
1834	1-1/16"	1-25/32"	5/8"	9-1/8"
1836	1-1/8"	1-25/32"	5/8"	9-7/8"
1838	1-3/16"	2"	3/4"	10-1/4"
1840	1-1/4"	2"	3/4"	10-1/4"
1842	1-5/16"	2"	3/4"	10-1/4"
1844	1-3/8"	2-17/64"	7/8"	10-9/16"
1846	1-7/16"	2-17/64"	7/8"	10-7/16"
1848	1-1/2"	2-17/64"	7/8"	10-7/16"
1852	1-5/8"	2-31/64"	1"	11"
1854	1-11/16"	2-31/64"	1"	11"
1856	1-3/4"	2-21/32"	1-1/8"	11-5/16"
1858	1-13/16"	2-21/32"	1-1/8"	11-5/16"
1860	1-7/8"	2-21/32"	1-1/8"	11-5/16"
1864	2"	3-1/32"	1-1/4"	11-11/16"
1866	2-1/16"	3-7/32"	1-1/4"	11-11/16"
1868	2-1/8"	3-9/32"	1-3/8"	12"
1870	2-3/16"	3-9/32"	1-3/8"	12"
1872	2-1/4"	3-13/32"	1-1/2"	12-3/8"
1874	2-5/16"	3-13/32"	1-1/2"	12-3/8"
1876	2-3/8"	3-13/32"	1-1/2"	12-3/8"
1880	2-1/2"	3-3/4"	1-3/8"	12-11/16"
1882	2-9/16"	3-3/4"	1-5/8"	12-11/16"
1884	2-5/8"	3-3/4"	1-3/4"	12-11/16"
1886	2-11/16"	4-11/64"	1-3/4"	13-1/16"
1888	2-3/4"	4-11/64"	1-3/4"	13-1/16"
1889	2-15/16"	4-23/64"	1-7/8"	13-7/16"
1889A	3"	4-31/64"	2"	13-13/16"
1890	3-1/8"	4-31/64"	2"	13-13/16"
1890A	3-3/8"	4-31/64"	2-1/4"	14-1/8"
1891	3-1/2"	4-31/64"	2-1/4"	14-1/8"
1891A	3-3/4"	5-25/64"	2-1/2"	14-1/2"
1892	3-7/8"	5-35/64"	2-1/2"	14-1/2"
1894	4-1/8"	6-1/2"	2-3/4"	16"
1895	4-1/4"	6-1/2"	2-3/4"	16"
1896	4-1/2"	7"	3"	18"
1897	4-5/8"	7"	3"	18"

Meets or exceeds ASME B107.410.



WRENCHES







STRIKING WRENCHES



(12)



OFFSET HANDLE STRIKING FACE BOX WRENCHES
12 PT. 45° OFFSET

Black Industrial Finish

PART NUMBER	A Nom. size	B HEAD DIAMETER	C HEAD THICKNESS	L OVERALL LENGTH
1932	1"	1-3/4"	13/16"	10-1/2"
1934	1-1/16"	1-3/4"	13/16"	10-1/2"
1936	1-1/8"	1-3/4"	13/16"	10-1/2"
1938	1-3/16"	2"	13/16"	11"
1940	1-1/4"	2"	29/32"	11"
1942	1-5/16"	2"	29/32"	11"
1946	1-7/16"	2-3/8"	1"	11-1/2"
1948	1-1/2"	2-3/8"	1"	11-1/2"
1952	1-5/8"	2-1/2"	1-1/16"	12"
1954	1-11/16"	2-1/2"	1-1/16"	12"
1956	1-3/4"	2-7/8"	1-1/8"	12-1/2"
1958	1-13/16"	2-7/8"	1-1/8"	12-1/2"
1960	1-7/8"	2-7/8"	1-1/8"	12-1/2"
1962	1-15/16"	3"	1-1/4"	13"
1964	2"	3"	1-1/4"	13"
1966	2-1/16"	3-1/2"	1-3/8"	13-1/2"
1968	2-1/8"	3-1/2"	1-3/8"	13-1/2"
1970	2-3/16"	3-1/2"	1-3/8"	13-1/2"
1972	2-1/4"	3-1/2"	1-3/8"	13-1/2"
1974	2-5/16"	3-23/32"	1-1/2"	14"
1976	2-3/8"	3-23/32"	1-1/2"	14"
1980	2-1/2"	4-5/16"	1-3/4"	15-1/4"
1982	2-9/16"	4-5/16"	1-3/4"	15-1/4"
1984	2-5/8"	4-5/16"	1-3/4"	15-1/4"
1988	2-3/4"	4-5/16"	1-3/4"	15-1/4"
1989	2-15/16"	4-13/16"	2"	16-1/2"
1992	2-7/8"	4-13/16"	1-7/8"	16"
1996	3"	4-13/16"	2"	16-1/2"
1997	3-1/8"	4-13/16"	2"	16-1/2"
19108	3-3/8"	6-1/4"	2-3/8"	18"
19112	3-1/2"	6-1/4"	2-3/8"	18"
19120	3-3/4"	6-1/4"	2-3/8"	18"
19124	3-7/8"	6-1/4"	2-3/8"	18"
19132	4-1/8"	6-1/4"	2-3/8"	18"
19136	4-1/4"	6-1/4"	2-3/8"	18"
Meets or excee	ds ASME B107.4	410.		



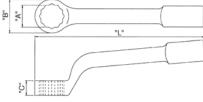






STRIKING WRENCHES





METRIC OFFSET HANDLE STRIKING FACE BOX WRENCHES 12 PT. 45° OFFSET

Black Industrial Finish

 $\langle \boldsymbol{\omega} \rangle$

PART NUMBER	A Nom. Size	B HEAD DIAMETER	C HEAD THICKNESS	L Overall length
19-32mm	32mm	50.80	23.02	279.40
19-36mm	36mm	60.33	25.40	292.10
19-41mm	41mm	63.50	26.99	304.80
19-46mm	46mm	73.03	28.58	317.50
19-50mm	50mm	76.20	31.75	330.20
19-55mm	55mm	88.90	34.93	342.90
19-60mm	60mm	94.45	38.10	355.60
19-65mm	65mm	109.54	44.45	387.35
19-70mm	70mm	109.54	44.45	387.35
19-75mm	75mm	122.24	50.80	419.10
19-80mm	80mm	122.24	50.80	419.10

Meets or exceeds ASME B107.410.

STRAIGHT HANDLE STRIKING FACE BOX WRENCHES 6 PT.

Orange Finish

PART NUMBER	NUT SIZE	STUD Size	B HEAD DIAMETER	C HEAD THICKNESS	L Length
18H34	1-1/16"	5/8"	1-7/8"	3/4"	10-1/2"
18H4O	1-1/4"	3/4"	2-1/8"	3/4"	11"
18H46	1-7/16"	7/8"	2-1/2"	29/32"	11-1/2"
18H52	1-5/8"	1"	2-5/8"	1-1/8"	12-1/2"
18H58	1-13/16"	1-1/8"	2-3/4"	1-5/32"	13"
18H64	2"	1-1/4"	3-1/8"	1-1/4"	13-1/2"
18H70	2-3/16"	1-3/8"	3-3/8"	1-27/64"	13-3/4"
18H76	2-3/8"	1-1/2"	3-5/8"	1-9/16"	14"
18H82	2-9/16"	1-5/8"	3-7/8"	1-5/8"	14-1/4"
18H88	2-3/4"	1-3/4"	4-1/8"	1-5/8"	14-1/2"
18H89	2-15/16"	1-7/8"	4-7/16"	1-45/64"	14-3/4"
18H9O	3-1/8"	2"	4-5/8"	1-3/4"	15"
18H91	3-1/2"	2-1/4"	5-1/8"	1-3/4"	15-1/4"
18H92	3-7/8"	2-1/2"	5-5/8"	1-3/4"	15-1/2"

Meets or exceeds ASME B107.410.

WRIGHTTOOL.COM











(12)

6

STRIKE-FREE LEVERAGE WRENCHES





STRIKE-FREE LEVERAGE WRENCH

PART NUMBER	NOM. SIZE	TUBE	LENGTH	LENGTH WITH TUBE HANDLE	A HEAD DIAMETER	B Head Thickness
19B34	1-1/16"	19A24	13"	32-1/2"	2-1/16"	7/8"
19B36	1-1/8"	19A24	13"	32-1/2"	2-1/16"	7/8"
19B38	1-3/16"	19A24	13"	32-1/2"	2-1/16"	7/8"
19B4O	1-1/4"	19A24	13"	32-1/2"	2-1/16"	7/8"
19B42	1-5/16"	19A24	13"	32-1/2"	2-1/16"	7/8"
19B44	1-3/8"	19A24	13"	32-1/2"	2-1/16"	7/8"
19B46	1-7/16"	19A24	13-1/2"	33"	2-13/16"	1-1/8"
19B48	1-1/2"	19A24	13-1/2"	33"	2-13/16"	1-1/8"
19B52	1-5/8"	19A24	13-1/2"	33"	2-13/16"	1-1/8"
19B54	1-11/16"	19A36	13-1/2"	45"	2-13/16"	1-1/8"
19B56	1-3/4"	19A36	13-1/2"	45"	2-13/16"	1-1/8"
19B58	1-13/16"	19A36	13-1/2"	45"	2-13/16"	1-1/8"
19B64	2'	19A36	13-7/8"	45-1/2"	2-15/16"	1-1/8"

Made in Canada.



TUBULAR HANDLE FOR STRIKE-FREE LEVERAGE WRENCH

PART NUMBER	LENGTH	TUBE DIAMETER
19A24	24"	1-1/4"
19A36	36"	1-1/2"

Made in Canada.



WRIGHTTOOL.COM







WARNING: COMFORT OR PLASTIC GRIPS DO NOT PROTECT AGAINST ELECTRIC SHOCK



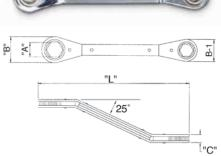
RATCHETING BOX WRENCHES



METRIC RATCHETING BOX WRENCHES-12 PT.

PART NUMBER	A-NOM. SIZE	в	B-1	C	L	
9416++	7 x 8mm	16.27	15.48	9.53	107.95	
9417++	9 x 10mm	22.62	19.84	9.53	139.70	
9418++	11 x 12mm	32.54	25.40	12.70	171.45	
9419††	13 x 14mm	32.54	25.40	12.70	171.45	
9421**	15 x 17mm	36.51	32.94	12.70	203.20	
9422++	16 x 18mm	36.51	32.94	12.70	203.20	
9423**	19 x 21mm	40.08	35.72	12.70	234.95	

WRIGHTTOOL.COM



0

Meets or exceeds ASME B107.100.

(IJ)

METRIC OFFSET RATCHETING BOX WRENCHES 6 PT. REVERSIBLE

PART NUMBER	A-NOM. SIZE	В	B-1	C	L	
9431++	7 x 8mm	15.88	15.08	4.25	107.95	
9432**	9 x 10mm	22.23	19.84	7.94	136.53	
9434++	11 x 12mm	29.37	25.40	7.94	171.45	
9435**	13 x 14mm	29.37	25.40	7.94	171.45	

Meets or exceeds ASME B107.100.

4 H-/25° j. contra to the L_{"C}

METRIC OFFSET RATCHETING BOX WRENCHES 12 PT. REVERSIBLE

PART NUMBER	A-NOM. SIZE	в	B-1	C	L	
9436++	15 x 17mm	36.51	32.54	9.53	203.20	
9437**	16 x 18mm	36.51	32.54	9.53	206.38	
9438++	19 x 21mm	39.69	35.72	9.53	231.76	

Meets or exceeds ASME B107.100.

(12)

6

(12)







STOP



RATCHETING BOX WRENCHES



RATCHETING BOX WRENCHES-12 PT.

 $\langle u \rangle$

PART NUMBER	A-NOM. SIZE	в	B-1	C	L
9381++	1/4 x 5/16"	5/8"	19/32"	5/16"	4-1/4"
9382++	3/8 x 7/16"	7/8"	25/32"	5/16"	5-1/2"
9383++	1/2 x 9/16"	1-5/32"	1-1/16"	1/2"	6-7/8"
9383A ⁺⁺	9/16 x 3/4"	1-7/16"	1-19/64"	1/2"	8-1/8"
9383B ⁺⁺	9/16 x 5/8"	1-7/16"	1-19/64"	1/2"	8-1/8"
9384++	5/8 x 11/16"	1-7/16"	1-9/32"	1/2"	8"
9385++	5/8 x 3/4"	1-7/16"	1-9/32"	1/2"	8"
9386++	3/4 x 7/8"	1-9/16"	1-13/32"	1/2"	9-1/4"
9387**	13/16 x 15/16"	1-5/8"	1-7/16"	1/2"	9-1/4"
9388++	1-1/16 × 1-1/4"	1-7/8"	1-3/4"	1/2"	15"
9389++	1-1/8 × 1-1/4"	1-15/16"	1-3/4"	1/2"	15"
9390**	1 × 1-1/16"	2-1/4"	1-29/32"	1/2"	15"

Meets or exceeds ASME B107.100.

OFFSET RATCHETING BOX WRENCHES-12 PT. REVERSIBLE (2)

					_
PART NUMBER	A-NOM. SIZE	в	B-1	C	L
9424++	1/4 × 5/16"	21/32"	19/32"	5/16"	4-1/4"
9425**	3/8 x 7/16"	7/8"	25/32"	5/16"	5-1/2"
9426++	1/2 x 9/16"	1-5/32"	1-1/32"	3/8"	6-1/2"
9427**	5/8 x 11/16"	1-7/16"	1-9/32"	3/8"	7-7/8"
9428**	3/4 x 7/8"	1-9/16"	1-13/32"	3/8"	8-3/4"

Meets or exceeds ASME B107.100.

MADE IN USA

(12)

WRIGHTTOOL.COM





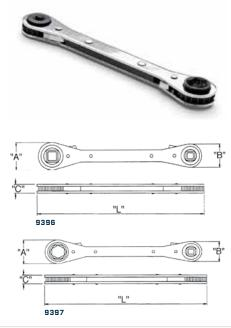
STOP





RATCHETING BOX WRENCHES





AIR CONDITIONING & REFRIGERATION RATCHETING BOX WRENCHES, REVERSIBLE

These 4 sizes in 1 ratchets are specifically designed for servicing automotive, commercial and home air conditioners, refrigeration units and freezers. They have the "finger tip" reversing feature on both ends.

PART NUMBER	DESCRIPTION	Α	в	C	L
9396††	1/4"-3/16" Sq. x 3/8"-5/16" Sq.	29/32"	25/32"	5/16"	5-5/8"
9397**	1/4"-3/16" Sq. x 9/16"-1/2" Hex	1-9/64"	1"	3/8"	7"

Meets or exceeds ASME B107.100.

(IJ)









FORGED FROM HISTORY. BUILT FOR TOMORROW.



With the latest technology, all-American ingenuity, and a commitment to top-notch quality, our tools have been forged to finish since 1927. We're ready to take on the next 100 years and help you take on anything.

------ VISIT WRIGHTTOOL.COM CONNECT WITH US (f)

URIGHT

SOCKET SAFETY

HAND SOCKETS, HANDLES & **ATTACHMENTS**

Users and bystanders must wear safety goggles.

To avoid possible eye injury from flying objects, safety goggles or equivalent protection conforming to ANSI Z87.1 shall be worn and kept clean by the user and all persons in the immediate area where any tool is being used.

Comfort or plastic grips on handles are not intended to give any degree of protection against electric shock and shall not be used on or near live electric circuits.

Never use hand sockets or hand attachments on power drivers, impact drivers or hydraulic drivers. Black industrial sockets. Torx[®] sockets and Torx[®] bit sockets are designed and finished to be hand sockets-not impact.

Never use cheater bars to increase handle leverage.

Never hammer on a ratchet or handle.

Never use ratchets or other handles as a hammer or pry bar.

Hand sockets are to be attached to ratchets and handles and used by hand to turn fasteners.

Users shall apply a controlled force with a stance adjusted and braced to prevent rapid bodily movement or a fall if sudden release occurs.

Use the correct size socket, do not use metric sockets on inch fasteners or inch sockets on metric fasteners, because the fit is not good enough. Do not use hex sockets on square fasteners or square sockets on

Place the socket all the way on the fastener.

hex fasteners.

drive square member. Never use sockets as a driver for hex or square

bits or shafts.

Adaptor strength is

limited to the smallest

Inspect and discard bent, worn or cracked sockets, handles or attachments.

Socket opening configurations shall be inspected before each use and their use discontinued at the first sign of significant wrenching surface deterioration.

IMPACT SOCKETS

Users and bystanders must wear safety goggles.

To avoid possible eye injury from flying objects, safety goggles or equivalent protection conforming to ANSI Z87.1 shall be worn and kept clean by the user and all persons in the immediate area where

any tool is being used.

Do not hold impact sockets, universal joints or extensions while an impact tool is running. Serious hand injury can

occur.

3/4" drive and larger drive size impact sockets require the use of a ret ring or a Pin & O-ring to secure the socket to the driving square.

Never use a nail or homemade pin for holding a socket in place.

Never exceed the manufacturer's gun pressure rating.

Impact sockets are to be used to turn (tighten or loosen) fasteners while being driven by a power, impact or hydraulic driver.

Never dwell on a socket after it has stopped running. This can damage both the socket and the fastener.

Place the socket all the way on the fastener before starting the gun.

Adaptor strength is limited to the smallest drive square member.

Mind the joints between the oun and fasteners for less loss of torque and less wear.

Use the correct size socket, do not use metric sockets on inch fasteners or inch sockets on metric fasteners, because the fit is not good enough. Do not use hex sockets on square fasteners or square sockets on hex fasteners.

Never use sockets as a driver for hex or square bits or shafts.

Large drive impact sockets are inherently heavy and care needs to be taken during handling.

Socket opening configurations shall be inspected before each use and their use discontinued at the first sign of significant wrenching surface deterioration.

Inspect and discard worn or cracked sockets.

SOCKETS, RATCHETS & ATTACHMENTS

WRIGHT SOCKETS FEATURE THE PATENTED

TORQUE WITH LESS FASTENER DAMAGE.

WRIGHT'S WIDE RANGE OF RATCHETS

MEET YOUR EVERY NEED: DOUBLE-PAWL

RATCHETS IN 3/8" AND 1/2" DRIVES

PROVIDE RUGGEDNESS, EXTRA STRENGTH,

DURABILITY AND FINE TOOTH ACTION.

WE ALSO HAVE THE HANDLES AND

ATTACHMENTS YOU'RE LOOKING FOR-

FROM EXTENSIONS AND SPINNERS TO

UNIVERSALS AND FLEX HANDLES.

- WRIGHT DRIVE®, WHICH PROVIDES MORE

URIGHTDRIVE.



The Wright Drive design distributes contact stress more effectively than any other wrench system. With the stress spread over a larger contact area and away from the corners, Wright Drive improves fastener torque load while decreasing rounding and distortion of the fastener.





10x

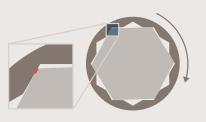
NOTICEABLE

PERFORMANCE

More contact than conventional 12-point designs

1.7x More contact than 2nd gen. AS954 12-point

THE 12-POINT DESIGN HAS UP TO 10X **MORE TOOL-TO-FASTENER CONTACT AREA.**



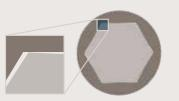


CONVENTIONAL **12-POINT**

Approximate .005" length of flat contact at engagement under load with 5/8" conventional design and SAE Grade 5 fastener.

12-POINT

IMPROVED 6-POINT CONTACT MEANS MORE GRIP, TORQUE AND STRENGTH.



CONVENTIONAL 6-POINT

Conventional designs put all of the load too close to the fastener corner, causing fastener rounding and failure while putting extra concentrated stress into the socket wall and inside surface of the socket.

(U)



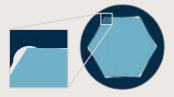


FIRST GENERATION

Maximum .030" length of flat contact at engagement under load with 5/8" first generation AS954 design and SAE Grade 5 fastener.

WRIGHT DRIVE® **12-POINT**

Maximum .057" length of flat contact at engagement under load with 5/8" Wright Drive design and SAE Grade 5 fastener.



WRIGHT DRIVE® 6-POINT

The Wright Drive 6-point moves the contact area away from the corners, creating greater strength, more torque. Its circle diameter reduces fastener rounding and allows better grip on undersized fasteners and previously rounded corners.

I/4" DRIVE SETS



12 PIECES-6 PT. STANDARD SOCKET SET SET NUMBER 212

PART NUMBER	DESCRIPTION	PART NUMBER	DESCRIPTION
2006	3/16"	2014	7/16"
2007	7/32"	2016	1/2"
2008	1/4"	2492	Ratchet
2009	9/32"	2402	2" Extension
2010	5/16"	2441	Spinner
2011	11/32"	11	Metal Box
2012	3/8"		

6 ESCRIPTION 16"

68

* * * * * MADE IN USA



18 PIECES-6 PT. STANDARD & 8 PT. STANDARD **SOCKET SET-SET NUMBER 218**

PART NUMBER	DESCRIPTION
6 PT. STANDARD S	DCKETS
2006	3/16"
2007	7/32"
2008	1/4"
2009	9/32"
2010	5/16"
8 PT. STANDARD S	OCKETS
2308	1/4"
2310	5/16"
ATTACHMENTS	
2492	Ratchet
2402	2" Extension
2406	6" Extension
2435	Flex Handle

PART NUMBER	DESCRIPTION	
6 PT. STANDARD S	OCKETS	
2011	11/32"	
2012	3/8"	
2014	7/16"	
2016	1/2"	
8 PT. STANDARD	SOCKETS	
2312	3/8"	

ATTACHMENTS

2441	Spinner
2475	Universal
11	Metal Box



WRIGHTTOOL.COM







1/4" DRIVE SETS



25 PIECES-6 PT. STANDARD & DEEP SOCKET SET **SET NUMBER 223**

PART NUMBER DESCRIPTION B PT. STANDARD SOCKETS 2005 5/32" 2006 3/16" 2007 2007 7/32" 2008 1/4" 2009 9/32" 9/32" 9/32" 6 PT. DEEP SOCKETS 2506 3/16" 2507 7/32" 2508 1/4" 2509 9/32" 9/32" 2510 5/16" 12 PT. DEEP SOCKETS 2510 5/16" 12 PT. DEEP SOCKETS 14"
2005 5/32" 2006 3/16" 2007 7/32" 2008 1/4" 2009 9/32" B PT. DEEP SOCKETS 2506 3/16" 2507 7/32" 2508 1/4" 2509 9/32" 2510 5/16" 12 PT. DEEP SOCKETS 2618 9/16"
2006 3/16" 2007 7/32" 2008 1/4" 2009 9/32" B PT. DEEP SOCKETS 2506 3/16" 2507 7/32" 2508 1/4" 2509 9/32" 2510 5/16" 12 PT. DEEP SOCKETS 2618 9/16"
2007 7/32" 2008 1/4" 2009 9/32" 6 PT. DEEP SOCKETS 2506 2506 3/16" 2507 7/32" 2508 1/4" 2509 9/32" 2510 5/16" 12 PT. DEEP SOCKETS 2618 9/16"
2008 1/4" 2009 9/32" B PT. DEEP SOCKETS 2506 3/16" 2507 7/32" 2508 1/4" 2509 9/32" 2510 5/16" 12 PT. DEEP SOCKETS 2618 9/16"
2009 9/32" B PT. DEEP SOCKETS 2506 2507 7/32" 2508 1/4" 2509 9/32" 2510 5/16" 12 PT. DEEP SOCKETS 2618
B PT. DEEP SOCKETS 2506 3/16" 2507 7/32" 2508 1/4" 2509 9/32" 2510 5/16" 12 PT. DEEP SOCKETS 2618 9/16" 3/16"
2506 3/16" 2507 7/32" 2508 1/4" 2509 9/32" 2510 5/16" 12 PT. DEEP SOCKETS 2618 9/16"
2507 7/32" 2508 1/4" 2509 9/32" 2510 5/16" 12 PT. DEEP SOCKETS 2618 9/16"
2508 1/4" 2509 9/32" 2510 5/16" 12 PT. DEEP SOCKETS 2618 9/16"
2509 9/32" 2510 5/16" 12 PT. DEEP SOCKETS 2618 9/16"
2510 5/16" 12 PT. DEEP SOCKETS 2618 9/16"
12 PT. DEEP SOCKETS 2618 9/16"
2618 9/16"
ATTACHMENTS
2492 Ratchet
2402 2" Extension
2406 6" Extension

(1)

PART NUMBER	DESCRIPTION
6 PT. STANDARD S	UCKETS
2010	5/16"
2011	11/32"
2012	3/8"
2014	7/16"
2016	1/2"
6 PT. DEEP SOCKE	rs
2511	11/32"
2512	3/8"
2514	7/16"
2516	1/2"

**** MADE IN USA

6

12 PT. DEEP SOCKETS

ATTACHMENTS	
2441	Spinner
2475	Universal
13	Metal Box



25 PIECES-6 PT. STANDARD & DEEP SAE HAND SOCKET SET 6 Set number 223-MC

PART NUMBER	DESCRIPTION
6 PT. STANDARD S	OCKETS
2005	5/32"
2006	3/16"
2007	7/32"
2008	1/4"
2009	9/32"
6 PT. DEEP SOCKE	TS
2506	3/16"
2507	7/32"
2508	1/4"
2509	9/32"
2510	5/16"
12 PT. DEEP SOCK	ETS
2618	9/16"
ATTACHMENTS	
2492	Ratchet
2402	2" Extension
2406	6" Extension

PART NUMBER	DESCRIPTION	
6 PT. STANDARD S	OCKETS	
2010	5/16"	
2011	11/32"	
2012	3/8"	
2014	7/16"	
2016	1/2"	
6 PT. DEEP SOCKE	TS	
2511	11/32"	
2512	3/8"	
2514	7/16"	
2516	1/2"	

12 PT. DEEP SOCKETS

ATTACHMENTS		
2441	Spinner	
2475	Universal	
223-CASE	Blow Mold Case*	

*Storage cases available for individual purchase.





WRIGHTTOOL.COM









I/4" DRIVE SETS



 $\mathbf{6}$



35 PIECES-6, 12 & 8 PT. STANDARD Socket, 6 & 12 PT. DEEP Socket & Screwdriver Socket with bit set Set number 236

(IJ)

PART NUMBER	DESCRIPTION
6 PT. STANDARD S	OCKETS
2006	3/16"
2007	7/32"
2008	1/4"
2009	9/32"
2010	5/16"
12 PT. STANDARD S	GOCKET
2118	9/16"
8 PT. STANDARD S	OCKETS
2308	1/4"
2310	5/16"
6 PT. DEEP SOCKET	rs
2506	3/16"
2507	7/32"
2508	1/4"
2509	9/32"
2510	5/16"
12 PT. DEEP SOCKE	т
2618	9/16"
SCREWDRIVER SO	CKETS WITH BITS
2260	3/16"
2261	1/4"
2263	23/64"
ATTACHMENTS	
2492	Ratchet
2402	2" Extension
2404	4" Extension
2406	6" Extension

PART NUMBER	DESCRIPTION
6 PT. STANDARD SOC	CKETS
2011	11/32"
2012	3/8"
2014	7/16"
2016	1/2"

12 PT. STANDARD SOCKET

8 PT. STAN	IDARD SOCKETS	
2312	3/8"	

6 PT. DEEP SOCKETS

2511	11/32"
2512	3/8"
2514	7/16"
2516	1/2"

12 PT. DEEP SOCKET

SCREWDRIVER SOCKETS WITH BITS			
2265	#1		
2266	#2		

ATTACHMENTS

ATTACHMENTS	
2435	Flex handle
2441	Spinner
2475	Universal
13	Metal Box



STOP

WARNING: TOOL SAFETY INFO READ PAGES 376-379 WARNING: COMFORT OR PLASTIC GRIPS DO NOT PROTECT AGAINST ELECTRIC SHOCK

IO PIECES-6 PT. STANDARD SOCKET SET SET NUMBER 200

PART NUMBER	DESCRIPTION	PART
2005	5/32"	2011
2006	3/16"	2012
2007	7/32"	2014
2008	1/4"	2016
2009	9/32"	W00
2010	5/16"	W2

PART NUMBER	DESCRIPTION
2011	11/32"
2012	3/8"
2014	7/16"
2016	1/2"
W008	Rail
N2	10 Clips

(6)







WARNING: WEAR SAFETY GOGGLES USER AND BYSTANDER

I/4" DRIVE SETS





2107

10 PIECES-12 PT. STANDARD SOCKET SET

JMBER	DESCRIPTION	PARTNUMBER	DESCRIPTION
	3/16"	2112	3/8"
	7/32"	2114	7/16"
	1/4"	2116	1/2"
	9/32"	2118	9/16"
	5/16"	W008	Rail
	11/32"	W2	10 Clips



9 PIECES-6 PT. DEEP SOCKET SET **SET NUMBER 208**

PART NUMBER	DESCRIPTION	PART NUMBER	DESCRIPTION
2506	3/16"	2512	3/8"
2507	7/32"	2514	7/16"
2508	1/4"	2516	1/2"
2509	9/32"	W008	Rail
2510	5/16"	W2	9 Clips
2511	11/32"		



10 PIECES-12 PT. DEEP SOCKET SET SET NUMBER 210

DESCRIPTION		
	PART NUMBER	DESCRIPTION
3/16"	2612	3/8"
7/32"	2614	7/16"
1/4"	2616	1/2"
9/32"	2618	9/16"
5/16"	W008	Rail
11/32"	W2	10 Clips
	7/32" 1/4" 9/32" 5/16"	7/32" 2614 1/4" 2616 9/32" 2618 5/16" W008

1/4" SOCKETS, RATCHETS & ATTACHMENTS



* * * * * MADE IN USA

(12)

6

(12)











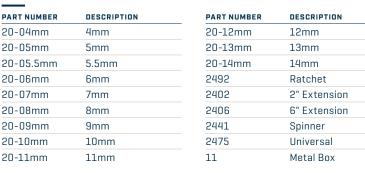


1/4" DRIVE SETS



17 PIECES-6 PT. STANDARD METRIC SOCKET SET SET NUMBER 221

(IJ





WRIGHTTOOL.COM

25 PIECES-6 PT. STANDARD & DEEP METRIC SOCKET SET Set number 224	6
SET NUMBER 224	

PART NUMBER	DESCRIPTION
6 PT. STANDARD M	ETRIC SOCKETS
20-05mm	5mm
20-06mm	6mm
20-07mm	7mm
20-08mm	8mm
20-09mm	9mm
6 PT. DEEP METRIC	SOCKETS
25-04mm	4mm
25-05mm	5mm
25-06mm	6mm
25-07mm	7mm
25-08mm	8mm
ATTACHMENTS	
2492	Ratchet
2402	2" Extension
2406	6" Extension

PART NUMBER	DESCRIPTION
6 PT. STANDARD MET	TRIC SOCKETS
20-10mm	10mm
20-11mm	11mm
20-12mm	12mm
20-13mm	13mm
20-14mm	14mm
6 PT. DEEP METRIC S	OCKETS
25-09mm	9mm
25-10mm	10mm
25-11mm	11mm
25-12mm	12mm
25-13mm	13mm
ATTACHMENTS	
2441	Spinner
2475	Universal
13	Box





II PIECES-6 PT. STANDARD METRIC SOCKET SET **SET NUMBER 256**

PART NUMBER	DESCRIPTION	PART NUMBER	DESCRIPTION
20-04mm	4mm	20-11mm	11mm
20-05mm	5mm	20-12mm	12mm
20-06mm	6mm	20-13mm	13mm
20-07mm	7mm	20-14mm	14mm
20-08mm	8mm	W108	Rail
20-09mm	9mm	W2	11 Clips
20-10mm	10mm		











(\mathbb{R})

WARNING: HAND USE ONLY, NOT FOR IMPACT USE

**** MADE IN US

(6)

I/4" DRIVE SETS



9 PIECES-6 PT. DEEP METRIC SOCKET SET SET NUMBER 257

PART NUMBER	DESCRIPTION	Р
25-05mm	5mm	2
25-06mm	6mm	2
25-07mm	7mm	2
25-08mm	8mm	W
25-09mm	9mm	V
25-10mm	10mm	

(U)

PART NUMBER	DESCRIPTION
25-11mm	11mm
25-12mm	12mm
25-13mm	13mm
W108	Rail
W2	9 Clips





II PIECES-HEX BIT SOCKET SET SET NUMBER 205

PART NUMBER	DESCRIPTION	PART NUMBER	DESCRIPTION
2202	1/16"	2210	3/16"
2203	5/64"	2212	7/32"
2204	3/32"	2214	1/4"
2205	7/64"	2218	5/16"
2206	1/8"	W008	Rail
2207	9/64"	W2	11 Clips
2208	5/32"		



5 PIECES-12 PT. STANDARD FLEX SOCKET SET SET NUMBER 207

PART NUMBER	DESCRIPTION	PAR
2708	1/4"	271
2710	5/16"	WO
2712	3/8"	W2
2714	7/16"	

PART NUMBER	DESCRIPTION
2716	1/2"
W008	Rail
W2	5 Clips



6

(12)











WRIGHTTOOL.COM

1/4" DRIVE RATCHETS & RENEWAL KITS





RATCHETS

Wright ratchets are engineered to be both strong and compact. While 1/4" drive ratchets are generally used in low torque applications, Wright ratchets are actually at home in the world of high torque. Compact design-standard head 25/32"—heavy-duty head 1-5/64". Precision machined 45 tooth action—works in the tightest places. One-piece kit is easily removed for inspection and lubrication. Contour handle for a comfortable grip.

PART NUMBER	DESCRIPTION
2426	Ratchet—45 Teeth, 4-3/4"—Single Pawl, Swing Arc 3/4"
2492*	Heavy-duty Ratchet—45 Teeth, 5-1/4", Contour Handle (Head Diameter only 1-5/64". Swing Arc 1")

*2492 ratchet is a single pawl, heavy-duty, round head ratchet that is superior in strength and durability. Meets or exceeds ASME B107.110.



Head Diameter only 25/32". Handle swings in 3/4" arc to get the next bite. Works in the tightest places. 45 teeth. Seven place indexing flex head.

PART NUMBER	DESCRIPTION
2495	Ratchet—45 Teeth - 5-1/2", Swing Arc 3/4" [Contour Grip] Single Pawl

Meets or exceeds ASME B107.110.

BLACK INDUSTRIAL FINISH RATCHET

PART NUMBER	DESCRIPTION
32426	1/4" Drive Ratchet, 4-3/4", Swing Arc 3/4"

Meets or exceeds ASME B107.110.



RENEWAL KITS

One piece, foolproof. Simply remove the snap ring and drop a new kit into place. On the spot repairs. Extends the life of the ratchet.

PART NUMBER	DESCRIPTION
2401	1/4" Drive Ratchet Renewal Kit for 2426 and 2495
2493	Renewal Kit for 2492
32401	1/4" Drive Black Renewal Kit for 32426

Note: When cleaning your ratchet lubricate with light oil only.







2495

32426

WARNING: WEAR SAFETY GOGGLES USER AND BYSTANDER









1/4" DRIVE HANDLES



FLEX HANDLE

Like all Wright flex joints, the square is assembled with steel pin and tension washer. Smoother friction in joint, eliminating binding. Better chrome plating because parts are plated individually before assembly. Eliminates rust. Seven place indexing flex head.

PART NUMBER	DESCRIPTION
2435	Flex Handle—5"

Meets or exceeds ASME B107.110.

ิเม



SPEEDER

PART NUMBER	DESCRIPTION
2445L	Speeder 16" long

Meets or exceeds ASME B107.110.

SPINNER

Spinner handle with plastic grip.

PART NUMBER	DESCRIPTION
2441	Spinner—6" (not pictured)
2442	Spinner with female end - 6"

Meets or exceeds ASME B107.110.















I/4" DRIVE ATTACHMENTS







PART NUMBER	DESCRIPTION	PART NUMBER	DESCRIPTION	
2402	2" Extension	2410	10" Extension	
2404	4" Extension	2414	14" Extension	
2406	6" Extension			

Meets or exceeds ASME B107.110.

J

ADAPTOR

PART NUMBER	DESCRIPTION	LENGTH	
2453	1/4" F x 3/8" M	1"	

Meets or exceeds ASME B107.110. Guarantee does not apply.



LOCKING ADAPTOR

PART NUMBER	DESCRIPTION
2413	Set Screw—Locking Adaptor 1/4" F x 1/4" M, 1-11/16" Long

Meets or exceeds ASME B107.110.



UNIVERSAL

Built-in spring tension for easy application to nut. No binding or locked joints; no sharp corners.

PART NUMBER	DESCRIPTION
2475	Universal 1-5/16" long

Meets or exceeds ASME B107.110.













WRIGHTTOOL.COM

I/4" DRIVE SOCKETS



							U
PART NUMBER	NOM. SIZE	SHAPE	L	DS	00	BD	
2005	5/32"	I	7/8"	17/64"	7/16"	5/32"	
2006	3/16"	1	7/8"	19/64"	7/16"	3/32"	
2007	7/32"	I	7/8"	11/32"	7/16"	7/64"	
2008	1/4"	I	7/8"	23/64"	7/16"	1/8"	
2009	9/32"	1	7/8"	13/32"	7/16"	9/64"	
2010	5/16"	П	7/8"	15/32"	15/32"	9/64"	
2011	11/32"	П	7/8"	31/64"	31/64"	5/32"	
2012	3/8"	П	7/8"	17/32"	17/32"	5/32"	
2014	7/16"	П	7/8"	39/64"	39/64"	7/32"	
2016	1/2"	П	7/8"	43/64"	43/64"	17/64"	

(U)

Meets or exceeds ASME B107.110.

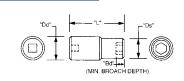
6 PT. STANDARD SOCKETS

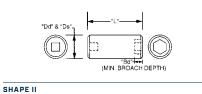
6 PT. STANDARD METRIC SOCKETS

						Ľ	
PART NUMBER	NOM. SIZE	SHAPE	L	DS	00	BD	
20-04mm	4mm	1	22.23	7.14	11.90	4.76	
20-05mm	5mm	I	22.23	8.33	12.70	3.97	
20-05.5mm	5.5mm	I	22.23	8.73	11.90	7.14	
20-06mm	6mm	I.	22.23	9.92	12.70	3.97	
20-07mm	7mm	I	22.23	10.41	11.23	3.97	
20-08mm	8mm	II	22.23	12.70	12.70	3.97	
20-09mm	9mm	П	22.23	12.45	12.45	4.36	
20-10mm	10mm	П	22.23	15.08	15.08	5.95	
20-11mm	11mm	П	22.23	15.88	15.88	5.95	
20-12mm	12mm	П	22.23	16.67	16.67	7.14	
20-13mm	13mm	П	22.23	17.46	17.46	7.54	
20-14mm	14mm	П	24.60	19.05	19.05	9.53	

Meets or exceeds ASME B107.110.

REFERENCE DIAGRAMS





SHAPE I

WRIGHTTOOL.COM











(f)

(f)

I/4" DRIVE SOCKETS



6 PT. DEEP SOCKETS

						-
PART NUMBER	NOM. SIZE	SHAPE	L	DS	DD	BD
2506	3/16"	I	1-15/16"	5/16"	15/32"	3/16"
2507	7/32"	I	2"	11/32"	15/32"	7/64"
2508	1/4"	I	2"	3/8"	7/16"	1/8"
2509	9/32"	I	2"	13/32"	7/16"	9/64"
2510	5/16"	П	2"	7/16"	7/16"	9/64"
2511	11/32"	П	2"	31/64"	31/64"	5/32"
2512	3/8"	П	2"	17/32"	17/32"	5/32"
2514	7/16"	П	2"	39/64"	39/64"	7/32"
2516	1/2"	П	2"	43/64"	43/64"	17/64"

Meets or exceeds ASME B107.110. Refer to reference diagrams on page 138.

(IJ)

6 PT. DEEP METRIC SOCKETS

PART NUMBER	NOM. SIZE	SHAPE	L	DS	00	BD
25-04mm	4mm	I	50.30	7.14	11.90	2.38
25-05mm	5mm	I.	50.30	8.33	12.70	5.55
25-06mm	6mm	I	50.30	9.53	12.70	6.35
25-07mm	7mm	I	50.80	10.41	11.23	10.32
25-08mm	8mm	П	50.80	12.70	12.70	10.32
25-09mm	9mm	П	50.80	12.45	12.45	11.51
25-10mm	10mm	П	50.80	14.68	14.68	13.10
25-11mm	11mm	П	50.80	15.86	15.86	13.89
25-12mm	12mm	II	50.80	16.67	16.67	15.06
25-13mm	13mm	II	50.80	18.25	18.25	17.86

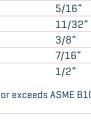
Meets or exceeds ASME B107.110. Refer to reference diagrams on page 138.



8 PT. STANDARD SOCKETS

PART NUMBER	NOM. SIZE	SHAPE	L	DS	00	BD
2308	1/4"	II	15/16"	7/16"	7/16"	1/8"
2310	5/16"	П	15/16"	9/16"	9/16"	9/64"
2312	3/8"	П	15/16"	5/8"	5/8"	5/32"

Meets or exceeds ASME B107.110. Refer to reference diagrams on page 138.



WRIGHTTOOL.COM

**** MADE IN US

(6)

6

 $\textcircled{\blue}{\blue}$









I/4" DRIVE SOCKETS



(12)

(12)

(12)

12 PT. STANDARD SOCKETS

						-
PART NUMBER	NOM. SIZE	SHAPE	L	DS	00	BD
2106	3/16"	I	1"	5/16"	7/16"	3/32"
2107	7/32"	I.	1"	11/32"	7/16"	7/64"
2108	1/4"	l I	1"	3/8"	7/16"	1/8"
2109	9/32"	1	1"	7/16"	-	9/64"
2110	5/16"	П	1"	15/32"	15/32"	9/64"
2111	11/32"	П	1"	1/2"	1/2"	5/32"
2112	3/8"	П	1"	35/64"	35/64"	5/32"
2114	7/16"	Ш	1"	39/64"	39/64"	7/32"
2116	1/2"	Ш	1"	43/64"	43/64"	17/64"
2118	9/16"	П	1"	3/4"	3/4"	21/64"

Meets or exceeds ASME B107.110. Refer to reference diagrams on page 141.

(IJ

12 PT. DEEP SOCKETS



PART NUMBER	NOM. SIZE	SHAPE	L	DS	00	BD
2606	3/16"	I	2-1/32"	5/16"	7/16"	3/32"
2607	7/32"	1	2-1/32"	11/32"	7/16"	7/64"
2608	1/4"	1	2-1/32"	7/16"	-	3/16"
2609	9/32"	П	2-1/32"	15/32"	15/32"	7/32"
2610	5/16"	П	2-1/32"	15/32"	15/32"	7/32"
2611	11/32"	П	2-1/32"	1/2"	1/2"	1/4"
2612	3/8"	П	2-1/32"	35/64"	35/64"	1/4"
2614	7/16"	П	2-1/32"	39/64"	39/64"	9/32"
2616	1/2"	П	2-1/32"	43/64"	43/64"	5/16"
2618	9/16"	П	2-1/32"	3/4"	3/4"	5/16"

Meets or exceeds ASME B107.110. Refer to reference diagrams on page 141.



12 PT. FLEX SOCKETS

PART NUMBER	NOM.SIZE	SHAPE	L	DS	00	BD
2708	1/4"	111	1-7/32"	3/8"	1/2"	13/64"
2710	5/16"	III	1-5/16"	15/32"	1/2"	1/4"
2712	3/8"	III	1-3/8"	35/64"	1/2"	17/64"
2714	7/16"	III	1-7/16"	39/64"	1/2"	11/32"
2716	1/2"	111	1-15/32"	43/64"	1/2"	23/64"

Meets or exceeds ASME B107.110. Refer to reference diagrams on page 141.

WRIGHTTOOL.COM







1/4" DRIVE HEX & SCREWDRIVER Sockets & Bits



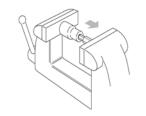
PART NUMBER	NOM. SIZE	SOCKET DIAMETER	OVERALL Length	REPLACEMENT BIT PART NUMBER	BIT LENGT
2202	1/16"	1/2"	1-15/16"	2202B	1-9/16"
2203	5/64"	1/2"	1-15/16"	2203B	1-5/16"
2204	3/32"	1/2"	1-15/16"	2204B	1-5/16"
2205	7/64"	1/2"	1-15/16"	2205B	1-5/16"
2206	1/8"	1/2"	1-15/16"	2206B	1-23/64"
2207	9/64"	1/2"	1-15/16"	2207B	1-21/64"
2208	5/32"	1/2"	1-15/16"	2208B	1-11/32"
2210	3/16"	1/2"	1-15/16"	2210B	1-11/32"
2212	7/32"	1/2"	1-15/16"	2212B	1-21/64"
2214	1/4"	1/2"	1-15/16"	2214B	1-11/32"
2218	5/16"	1/2"	2-1/16"	3210B	1-29/64"

LI)

REFERENCE DIAGRAMS

R

WRIGHTTOOL.COM





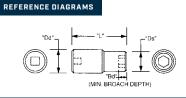
- NOMINAL BIT SIZE

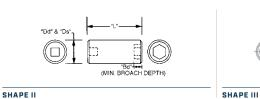
The design allows easy replacement of a broken bit. After driving out the remaining piece, simply press the new bit in using a bench vise.

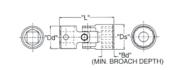


STANDARD SCREWDRIVER SOCKETS WITH BITS AND REPLACEMENT BITS

PART NUMBER	NOM. SIZE	SOCKET Diameter	OVERALL Length	REPLACEMENT BIT PART NUMBER	BIT LENGTH
2260	3/16"	1/2"	1-5/8"	2260B	1"
2261	1/4"	1/2"	1-5/8"	2261B	1"
2263	23/64"	1/2"	1-5/8"	2263B	1"







SHAPE I











1/4" DRIVE SCREWDRIVER SOCKETS & BITS



 \bigcirc

 \bigcirc



PHILLIPS SCREWDRIVER SOCKETS WITH BITS AND REPLACEMENT BITS

(U)

PART NUMBER	NOM. SIZE	OVERALL LENGTH	REPLACEMENT BIT PART NUMBER	BIT LENGTH
2265	#1	1-5/8"	2265B	1"
2266	#2	1-5/8"	2266B	1"





PART NUMBER	NOM. SIZE	OVERALL LENGTH	REPLACEMENT BIT PART NUMBER	BIT LENGTH
2267	#1	2-1/8"	2267B	2"
9203	#2	2-5/8"	2268B	2"



WRIGHTTOOL.COM



SQUARE BIT (ROBINSON) SOCKETS AND REPLACEMENT BITS

PART NUMBER	NDM. Size	RET Ring	SHAPE	OVERALL LENGTH (L)	BIT LENGTH (L1)	DIAMETER SOCKET END DS	DIAMETER DRIVE END DD	REPLACEMENT BIT
2270	RO	-	IV	1-1/2"	5/8"	1/2"	1/2"	2270B
2271	R1	-	IV	1-9/16"	11/16"	1/2"	1/2"	2271B
2272	R2	-	IV	1-9/16"	11/16"	1/2"	1/2"	2272B
2273	R3	-	IV	1-9/16"	11/16"	1/2"	1/2"	2273B

REPLACEMENT BIT



SHAPE IV





¢





1/4" DRIVE TORX® SOCKETS, BITS & HOLDERS





1/4"	DRIV	E TOR)	(® SOC	KETS
------	------	--------	--------	-------------

(IJ)

PART NUMBER	DR. SQ. SIZE	SHAPE	HEAD SIZE	L	DS	00
9250	1/4"	I.	E-6	1-1/16"	5/16"	1/2"
9251	1/4"	I.	E-7	1-1/16"	3/8"	1/2"
9252	1/4"	I	E-8	1-1/16"	13/32"	1/2"

I/4" DRIVE TORX® BITS



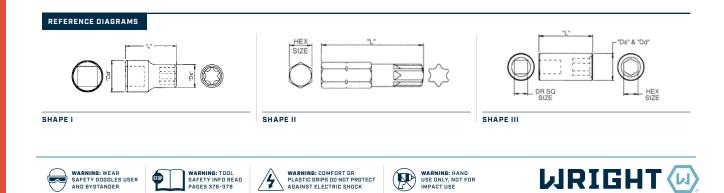
PART NUMBER	HEX SIZE	SHAPE	BIT SIZE	L
9271	1/4"	II	T-8	1"
9272	1/4"	II	T-10	1"
9273	1/4"	II	T-15	1"
9274	1/4"	II	T-20	1"
9275	1/4"	II	T-25	1"
9276	1/4"	II	T-27	1"
9277	1/4"	II	T-30	1"



8 PIECES— 1/4" DRIVE TORX® SET SET NUMBER 9295

PART NUMBER	DESCRIPTION
9271	Torx® T-8
9272	Torx® T-10
9273	Torx® T-15
9274	Torx® T-20
9275	Torx® T-25
9276	Torx® T-27
9277	Torx® T-30
9280	1/4" Hex x 1/4" Sq. Dr. Bit Holder

Skinpacked.



1/4" DRIVE TORX[®] SOCKETS, BITS & HOLDERS



ł	Å	Å	A	A	A	A	
	•	•		•	e	U	k

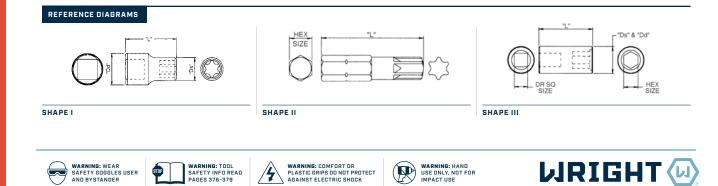
8 PIECES-TORX[®] SET **SET NUMBER 9295**

PART NUMBER	DESCRIPTION
9271	Torx® T-8
9272	Torx® T-10
9273	Torx® T-15
9274	Torx® T-20
9275	Torx® T-25
9276	Torx® T-27
9277	Torx® T-30
9280	1/4" Hex x 1/4" Sq. Dr. Bit Holder

Skinpacked.

	RTNUMBER	DESCRIPTION
1/4	I" DRIVE	
92	50	E-6 Torx® Socket
92	251	E-7 Torx® Socket
92	52	E-8 Torx® Socket
3/8	B" DRIVE	
92	55	E-10 Torx® Socket
92	56	E-12 Torx® Socket
92	257	E-14 Torx® Socket
92	58	E-16 Torx® Socket

(IJ)



1/4" DRIVE TORX[®] SOCKETS, BITS & HOLDERS



1/4" SOCKETS, RATCHETS & ATTACHMENTS



I/4" DRIVE BIT HOLDERS						
PART NUMBER	DR. SQ. SIZE	SHAPE	HEAD SIZE	L	DS	00
9280	1/4"	Ш	1/4"	1"	1/2"	1/2"

Printer Barren Barren
- 8 8
8-8-8-
8 8 8 8
- 8
and in [2] section [2] mill
a Garante Barrette B
Banan Banan Banan
a the second sec
Harris Carrier Bring
standing a subject to the
Contraction of the local sectors of the local secto
Contraction of the local division of the loc
- 8
marren barren e Birner
- 8 m 11 10783
- 0 - 1 - C
states a grant
and the second in the second of
Reading in succession in the succession

TORX® BIT HOLDER SETS

9276,













682



56 PIECES-12 PT. STANDARD SOCKET, 6 & 12 PT. DEEP SOCKET, 12 PT. FLEX SOCKET, 8 PT. STANDARD SOCKET, HEX BIT SOCKET, & PHILLIPS & STANDARD SCREWDRIVER SOCKET WITH BIT SET SET NUMBER 348

(U)

PART NUMBER	DESCRIPTION
12 PT. STANDARD S	
3108	1/4"
3110	5/16"
3112	3/8"
3114	7/16"
3116	1/2"
3118	9/16"
3120	5/8"
3 PT. DEEP SOCKET	rs
3508	1/4"
2 PT. DEEP SOCKE	
3612	3/8"
3614	7/16"
3616	1/2"
3618	9/16"
3620	5/8"
3622	11/16"
2 PT. FLEX SOCKE	TS
3712	3/8"
3714	7/16"
3716	1/2"
3718	9/16"
B PT. STANDARD S	OCKETS
3308	1/4"
3310	5/16"
3312	3/8"
IEX BIT SOCKETS	
3204	1/8"
3205	5/32"
3206	3/16"
3207	7/32"
HILLIPS SCREWD	RIVER SOCKET WITH BIT
3266	#2
3267	#3
PHILLIPS SCREWD	RIVER SOCKET WITH BIT
3260	1/4"
ATTACHMENTS	
3426	Ratchet
3403	3" Extension
3405	6" Extension
3412	12" Extension

PART NUMBER	DESCRIPTION	
12 PT. STANDARD SOCKETS		
3122	11/16"	
3124	3/4"	
3126	13/16"	
3128	7/8"	
3130	15/16"	
3132	1"	

6 PT. DEEP SOCKETS		
3510	5/16"	
12 PT. DEEP SO	CKETS	
3624	3/4"	
3626	13/16"	
3628	7/8"	
3630	15/16"	
3632	1"	

12 PT. FLEX SOCKETS		
3720	5/8"	
3722	11/16"	
3724	3/4"	

8 PT. STANDARD SOCKETS		
3314	7/16"	
3316	1/2"	

HEX BIT SOCKETS	
3208	1/4"
3210	5/16"
3212	3/8"

PHILLIPS	SCREWDRIVER SOCKET WITH BIT
3268	#4

				_
PHILLIPS	SCREWDRIVER	SOCKET	WITH BIT	

ATTACHMENTS	
3435	Flex Handle
3475	Universal
3443	Sliding T
WT1900RD	Tool Box with Tray



WRIGHTTOOL.COM









812



32 PIECES-12 PT. STANDARD & DEEP SOCKET, 8 PT. STANDARD SOCKET & 12 PT. FLEX SOCKETS SET **SET NUMBER 346**

PART NUMBER	DESCRIPTION
12 PT. STANDARD S	SOCKETS
3112	3/8"
3114	7/16"
3116	1/2"
3118	9/16"
3120	5/8"
12 PT. DEEP SOCKE	TS
3612	3/8"
3614	7/16"
3616	1/2"
3618	9/16"
3620	5/8"
8 PT. STANDARD S	OCKETS
3308	1/4"
3310	5/16"
12 PT. FLEX SOCKE	TS
3714	7/16"
3716	1/2"
3718	9/16"
ATTACHMENTS	
3426	Ratchet
3403	3" Extension
3405	6" Extension
99	Metal Box

(U)

PART NUMBER	DESCRIPTION	
12 PT. STANDARD	SOCKETS	
3122	11/16"	
3124	3/4"	
3126	13/16"	
3128	7/8"	

12 PT. DEEP SOCKETS

11/16"
3/4"
13/16"
7/8"

8 PT. STANDARD SOCKETS 3312 3/8"

12 PT. FLEX SOCKETS		
3720	5/8"	
3724	3/4"	

ATTACHMENTS	
3412	12" Extension
3435	Flex Handle
3475	Universal



WRIGHTTOOL.COM













31 PIECES-6 PT. STANDARD & DEEP SOCKET SET SET NUMBER 339

PART NUMBER	DESCRIPTION
6 PT. STANDARD SO	KETS
3008	1/4"
3010	5/16"
3012	3/8"
3014	7/16"
3016	1/2"
3018	9/16"
3020	5/8"
6 PT. DEEP SOCKETS	
3508	1/4"
3510	5/16"
3512	3/8"
3514	7/16"
3516	1/2"
3518	9/16"
3520	5/8"
ATTACHMENTS	
3426	Ratchet
3403	3" Extension
3405	6" Extension

(U)

PART NUMBER	DESCRIPTION	
6 PT. STANDARD S	OCKETS	
3022	11/16"	
3024	3/4"	
3026	13/16"	
3028	7/8"	
3030	15/16"	
3032	1"	

MADE IN US/

6

6

6 PT. DEEP SOCKETS	
3522	11/16"
3524	3/4"
3526	13/16"
3528	7/8"
3530	15/16"
3532	1"

ATTACHMENTS	
3435	Flex Handle
3475	Universal
98	Metal Box



31 PIECES-6 PT. STANDARD & DEEP SAE SOCKET SET SET NUMBER 339-MC

PART NUMBER	DESCRIPTION
6 PT. STANDARD SC	JCKETS
3008	1/4"
3010	5/16"
3012	3/8"
3014	7/16"
3016	1/2"
3018	9/16"
3020	5/8"
6 PT. DEEP SOCKET	S
3508	1/4"
3510	5/16"
3512	3/8"
3514	7/16"
3516	1/2"
3518	9/16"
3520	5/8"
ATTACHMENTS	
3426	Ratchet
3403	3" Extension
3405	6" Extension

*Storage cases available for individual purchase.

 PART NUMBER
 DESCRIPTION

 B PT. STANDARD SOCKETS
 3022

 3022
 11/16"

 3024
 3/4"

 3026
 13/16"

 3028
 7/8"

 3030
 15/16"

 3032
 1"

11/16"	
==,=0	
3/4"	
13/16"	
7/8"	
15/16"	
1"	
	13/16" 7/8" 15/16"

ATTACHMENTS 3435 Flex Handle 3475 Universal 98 339-CASE*









29 PIECES-12 PT. STANDARD & DEEP SOCKET SET **SET NUMBER 340**

PART NUMBER	DESCRIPTION
12 PT. STANDARD	SOCKETS
3108	1/4"
3110	5/16"
3112	3/8"
3114	7/16"
3116	1/2"
3118	9/16"
3120	5/8"
12 PT. DEEP SOCK	ETS
3612	3/8"
3614	7/16"
3616	1/2"
3618	9/16"
3620	5/8"
3622	11/16"
ATTACHMENTS	
3426	Ratchet
3403	3" Extension
3405	6" Extension

PART NUMBER	DESCRIPTION	
12 PT. STANDARD	SOCKETS	
3122	11/16"	
3124	3/4"	
3126	13/16"	
3128	7/8"	
3130	15/16"	
3132	1"	

12 PT. DEEP SC	ICKETS	
3624	3/4"	
3626	13/16"	
3628	7/8"	
3630	15/16"	
3632	1"	

Flex Handle
Universal
Metal Box













(12)

3/8" SOCKETS, RATCHETS & ATTACHMENTS



21 PIECES-6 PT. STANDARD & DEEP SOCKET SET SET NUMBER 337

PART NUMBER	DESCRIPTION
6 PT. STANDARD SC	ICKETS
3012	3/8"
3014	7/16"
3016	1/2"
3018	9/16"
3020	5/8"
6 PT. DEEP SOCKET	S
3512	3/8"
3514	7/16"
3516	1/2"
3518	9/16"
3520	5/8"
ATTACHMENTS	
3426	Ratchet
3405	6" Extension

(U)

PART NUMBER	DESCRIPTION
6 PT. STANDARD SO	ICKETS
3022	11/16"
3024	3/4"
3026	13/16"
3028	7/8"
6 PT. DEEP SOCKET	S
3522	11/16"
3524	3/4"
3526	13/16"
3528	7/8"
ATTACHMENTS	
3435	Flex Handle
W416	Metal Box

MADE IN USA

6

(12)

(12)



21 PIECES-12 PT. STANDARD & DEEP SOCKET SET SET NUMBER 338

PART NUMBER	DESCRIPTION
12 PT. STANDARD	SOCKETS
3112	3/8"
3114	7/16"
3116	1/2"
3118	9/16"
3120	5/8"
12 PT. DEEP SOCKE	ETS
3612	3/8"
3614	7/16"
3616	1/2"
3618	9/16"
3620	5/8"
ATTACHMENTS	
3426	Ratchet
3405	6" Extension

PART NUMBER DESCRIPTION 12 PT. STANDARD SOCKETS 3122 3122 11/16" 3124 3/4" 3126 13/16"

3128

12 PT. DEEP SC	ICKETS
3622	11/16"
3624	3/4"
3626	13/16"
3628	7/8"

7/8"

ATTACHMENTS	
3435	Flex Handle
W416	Metal Box

14 PIECES—12 PT. STANDARD SOCKET SET SET NUMBER 334

PART NUMBER	DESCRIPTION
3112	3/8"
3114	7/16"
3116	1/2"
3118	9/16"
3120	5/8"
3122	11/16"
3124	3/4"
3126	13/16"

PART NUMBER	DESCRIPTION
3128	7/8"
3426	Ratchet, Knurled Grip
3403	3" Extension
3412	12" Extension
3435	Flex Handle
3475	Universal
W417	Metal Box















調

P. Dave

14 PIECES-6 PT. STANDARD SOCKET SET SET NUMBER 335

(U)

PART NUMBER	DESCRIPTION	PART NUMBER	DESCRIPTION
3012	3/8"	3028	7/8"
3014	7/16"	3426	Ratchet
3016	1/2"	3403	3" Extension
3018	9/16"	3405	6" Extension
3020	5/8"	3435	Flex Handle
3022	11/16"	3475	Universal
3024	3/4"	W408	Metal Box
3026	13/16"		

13 PIECES-6 PT. STANDARD SOCKET SET SET NUMBER 329

PART NUMBER	DESCRIPTION	PART NUMBER	DESCRIPTION
3012	3/8"	3026	13/16"
3014	7/16"	3028	7/8"
3016	1/2"	3426	Ratchet
3018	9/16"	3405	6" Extension
3020	5/8"	3435	Flex Handle
3022	11/16"	3475	Universal
3024	3/4"	W408	Metal Box

13 PIECES-12 PT. STANDARD SOCKET SET **SET NUMBER 330**

PART NUMBER	DESCRIPTION	PART NUMBER	DESCRIPTION
3112	3/8"	3126	13/16"
3114	7/16"	3128	7/8"
3116	1/2"	3426	Ratchet
3118	9/16"	3405	6" Extension
3120	5/8"	3435	Flex Handle
3122	11/16"	3475	Universal
3124	3/4"	W408	Metal Box

II PIECES-6 PT. STANDARD SOCKET SET **SET NUMBER 327**

PARTNUMBER	DESCRIPTION	PARTNUMBER	DESCRIPTION
3012	3/8"	3024	3/4"
3014	7/16"	3026	13/16"
3016	1/2"	3028	7/8"
3018	9/16"	3426	Ratchet
3020	5/8"	3405	6" Extension
3022	11/16"	W408	Metal Box

ESCRIPTION	
/4"	
3/16"	



* * * * * MADE IN US/

(6)

6

(12)

6







WRIGHTTOOL.COM











AAAAAAAAAAAAA

II PIECES-I2 PT. STANDARD SOCKET SET **SET NUMBER 328**

(U)

PART NUMBER	DESCRIPTION	PART NUMBER	DESCRIPTION
3112	3/8"	3124	3/4"
3114	7/16"	3126	13/16"
3116	1/2"	3128	7/8"
3118	9/16"	3426	Ratchet
3120	5/8"	3405	6" Extension
3122	11/16"	W408	Metal Box

II PIECES-6 PT. STANDARD SOCKET SET **SET NUMBER 312**

PART NUMBER	DESCRIPTION	PART NUMBER	DESCRIPTION
3008	1/4"	3022	11/16"
3010	5/16"	3024	3/4"
3012	3/8"	3026	13/16"
3014	7/16"	3028	7/8"
3016	1/2"	W010	Rail
3018	9/16"	W3	11 Clips
3020	5/8"		



WRIGHTTOOL.COM



9 PIECES-6 PT. DEEP SOCKET SET **SET NUMBER 304**

PART NUMBER	DESCRIPTION	PART NUMBER	DESCRIPTION
3512	3/8"	3524	3/4"
3514	7/16"	3526	13/16"
3516	1/2"	3528	7/8"
3518	9/16"	W010	Rail
3520	5/8"	W3	9 Clips
3522	11/16"		

II PIECES-8 PT. STANDARD SOCKET SET SET NUMBER 379

PART NUMBER	DESCRIPTION	PART NUMBER	DESCRIPTION
3308	1/4"	3322	11/16"
3310	5/16"	3324	3/4"
3312	3/8"	3326	13/16"
3314	7/16"	3328	7/8"
3316	1/2"	W010	Rail
3318	9/16"	W3	11 Clips
3320	5/8"		

















* * * * * MADE IN USA VV

6

(6)





10 PIECES-12 PT. STANDARD SOCKET SET SET NUMBER 378

PART NUMBER	DESCRIPTION	PART NUMBER	DESCRIPTION
3110	5/16"	3122	11/16"
3112	3/8"	3124	3/4"
3114	7/16"	3126	13/16"
3116	1/2"	3128	7/8"
3118	9/16"	W010	Rail
3120	5/8"	W3	10 Clips



9 PIECES-12 PT. DEEP SOCKET SET **SET NUMBER 300**

PART NUMBER	DESCRIPTION	PART NUMBER	DESCRIPTION	
3612	3/8"	3624	3/4"	
3614	7/16"	3626	13/16"	
3616	1/2"	3628	7/8"	
3618	9/16"	W010	Rail	
3620	5/8"	W3	9 Clips	
3622	11/16"			

111199000

WRIGHTTOOL.COM



7 PIECES-12 PT. FLEX SOCKET SET **SET NUMBER 308**

PART NUMBER	DESCRIPTION	PART NUMBER	DESCRIPTION
3712	3/8"	3722	11/16"
3714	7/16"	3724	3/4"
3716	1/2"	W008	Rail
3718	9/16"	W3	7 Clips
3720	5/8"		



8 PIECES-FLARE NUT 12 PT. CROWFOOT WRENCH SET **SET NUMBER 702**

PART NUMBER	DESCRIPTION	PART NUMBER	DESCRIPTION
1060	5/8"	1070	15/16"
1062	11/16"	1072	1"
1064	3/4"	1074	1-1/16"
1066	13/16"	W010	Rail
1068	7/8"	W3	8 Clips













(12)

(12)

(12)

* * * * * MADE IN USA VV



7 PIECES-HEX BIT SOCKET SET SET NUMBER 305

PART NUMBER	DESCRIPTION	PART NUMBER	DESCRIPTION
3204	1/8"	3210	5/16"
3205	5/32"	3212	3/8"
3206	3/16"	W008	Rail
3207	7/32"	W3	7 Clips
3208	1/4"		



10 PIECES-3/8" & 1/2" DRIVE HEX BIT SOCKET SET SET NUMBER 311

PART NUMBER	DESCRIPTION
3/8" DRIVE HEX BIT	SOCKETS
3204	1/8"
3205	5/32"
3206	3/16"
3207	7/32"
1/2" DRIVE HEX BIT	SOCKETS
4216	1/2"
4218	9/16"
4220	5/8"

PART NUMBER DESCRIPTION 3/8" DRIVE HEX BIT SOCKETS 3208 1/4" 3210 5/16" 3212 3/8"

1/2" DRIVE HEX BIT SOCKETS		
W010	Rail	
W3	7 Clips	
W4	3 Clips	



5 PIECES-SCREWDRIVER SOCKET SET SET NUMBER 306

PART NUMBER	DESCRIPTION	PART NUMBER	DESCRIPTION	
3266	Phillips Number 2	3262	3/8" Blade	
3267	Phillips Number 3	W3	5 Clips	
3268	Phillips Number 4	W008	Rail	
3260	1/4" Blade			



7 PIECE-LONG LENGTH HEX BIT SOCKET SET **SET NUMBER 316**

PART NUMBER	DESCRIPTION	PART NUMBER	DESCRIPTION
32LO4	1/8"	32L08	1/4"
32L05	5/32"	32L10	5/16"
32L06	3/16"	32L12	3/8"
32L07	7/32"	W008	Rail
W3	7 Clips		



\bigcirc \models

* * * * * MADE IN USA JV



WRIGHTTOOL.COM









27 PIECES-6 PT. STANDARD & DEEP METRIC SOCKET SET **SET NUMBER 377**

PART NUMBER	DESCRIPTION
6 PT. STANDARD MI	ETRIC SOCKETS
30-06mm	6mm
30-07mm	7mm
30-08mm	8mm
30-09mm	9mm
30-10mm	10mm
30-11mm	11mm
30-12mm	12mm
6 PT. DEEP METRIC	SOCKETS
35-10mm	10mm
35-11mm	11mm
35-12mm	12mm
35-13mm	13mm
35-14mm	14mm
ATTACHMENTS	
3426	Ratchet
3405	6" Extension

(U)

PART NUMBER	DESCRIPTION
6 PT. STANDARD MET	RIC SOCKETS
30-13mm	13mm
30-14mm	14mm
30-15mm	15mm
30-16mm	16mm
30-17mm	17mm
30-18mm	18mm
30-19mm	19mm
6 PT. DEEP METRIC S	OCKETS
35-15mm	15mm
35-16mm	16mm
35-17mm	17mm
35-18mm	18mm
35-19mm	19mm
ATTACHMENTS	
3435	Flex Handle
W316	Metal Box

MADE IN USA

6



19 PIECES-6 & 12 PT. STANDARD METRIC SOCKET SET (6)**SET NUMBER 364**

PART NUMBER	DESCRIPTION
6 PT. STANDARD M	ETRIC SOCKETS
30-06mm	6mm
12 PT. STANDARD N	METRIC SOCKETS
31-08mm	8mm
31-09mm	9mm
31-10mm	10mm
31-11mm	11mm
31-12mm	12mm
31-13mm	13mm
ATTACHMENTS	
3426	Ratchet
3403	3" Extension
3412	12" Extension

PART NUMBER	DESCRIPTION
6 PT. STANDARD ME	TRIC SOCKETS
30-07mm	7mm
12 PT. STANDARD M	ETRIC SOCKETS
31-14mm	14mm
31-15mm	15mm
31-16mm	16mm
31-17mm	17mm
31-18mm	18mm
31-19mm	19mm
ATTACHMENTS	
3435	Flex Handle
3475	Universal
W417	Metal Box



WRIGHTTOOL.COM



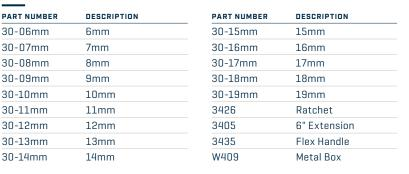


STOP



17 PIECES-6 PT. STANDARD METRIC SOCKET SET SET NUMBER 366

(IJ)



WRIGHTTOOL.COM

14 PIECES-6 PT. STANDARD METRIC SOCKET SET SET NUMBER 367

PART NUMBER	DESCRIPTION	PARTN
30-06mm	6mm	30-14
30-07mm	7mm	30-15
30-08mm	8mm	30-16
30-09mm	9mm	30-17
30-10mm	10mm	3426
30-11mm	11mm	3403
30-12mm	12mm	W409
30-13mm	13mm	

PART NUMBER	DESCRIPTION
30-14mm	14mm
30-15mm	15mm
30-16mm	16mm
30-17mm	17mm
3426	Ratchet
3403	3" Extension
W409	Metal Box

MADE IN US

6

(6)

















12 PIECES-12 PT. STANDARD METRIC SOCKET SET **SET NUMBER 349**

(U)

PART NUMBER	DESCRIPTION	PART NUMBER	DESCRIPTION
31-08mm	8mm	31-15mm	15mm
31-09mm	9mm	31-16mm	16mm
31-10mm	10mm	31-17mm	17mm
31-11mm	11mm	31-18mm	18mm
31-12mm	12mm	31-19mm	19mm
31-13mm	13mm	W110	Rail
31-14mm	14mm	W3	12 Clips





9999900

14 PIECES-6 PT. STANDARD METRIC SOCKET SET **SET NUMBER 354**

PART NUMBER	DESCRIPTION	PART NUMBER	DESCRIPTION
30-06mm	6mm	30-14mm	14mm
30-07mm	7mm	30-15mm	15mm
30-08mm	8mm	30-16mm	16mm
30-09mm	9mm	30-17mm	17mm
30-10mm	10mm	30-18mm	18mm
30-11mm	11mm	30-19mm	19mm
30-12mm	12mm	W110	Rail
30-13mm	13mm	W3	14 Clips

14 PIECES-6 PT. DEEP METRIC SOCKET SET SET NUMBER 355

PART NUMBER	DESCRIPTION	PART NUMBER	DESCRIPTION
35-06mm	6mm	35-14mm	14mm
35-07mm	7mm	35-15mm	15mm
35-08mm	8mm	35-16mm	16mm
35-09mm	9mm	35-17mm	17mm
35-10mm	10mm	35-18mm	18mm
35-11mm	11mm	35-19mm	19mm
35-12mm	12mm	W110	Rail
35-13mm	13mm	W3	14 Clips





WRIGHTTOOL.COM













6

* * * * * MADE IN USA VV



8 PIECES-HEX BIT METRIC SOCKET SET SET NUMBER 353

PART NUMBER	DESCRIPTION	PART NUMBER	DESCRIPTION
32-02mm	2mm	32-06mm	6mm
32-02.5mm	2.5mm	32-08mm	8mm
32-03mm	3mm	32-10mm	10mm
32-04mm	4mm	W108	Rail
32-05mm	5mm	W3	8 Clips



9 PIECES-3/8" & I/2" DRIVE HEX BIT METRIC SOCKET SET **SET NUMBER 360**

PART NUMBER	DESCRIPTION	PART NUMBER	DESCRIPTION		
32-04mm	4mm	42-12mm	12mm		
32-05mm	5mm	42-14mm	14mm		
32-06mm	6mm	42-17mm	17mm		
32-07mm	7mm	W110	Rail		
32-08mm	8mm	W3	6 Clips		
32-10mm	10mm	W4	3 Clips		



WRIGHTTOOL.COM

5 PIECE-LONG LENGTH METRIC HEX BIT SOCKET SET SET NUMBER 361

PART NUMBER	DESCRIPTION	PART NUMBER	DESCRIPTION
32L-04mm	4mm	32L10mm	10mm
32L-05mm	5mm	WT108	Rail
32L-06mm	6mm	W3	5 Clips
32L-08mm	8mm		

* * * * * MADE IN USA VIV









3/8" DRIVE IMPACT SOCKET SETS



8 PIECES-6 PT. STANDARD IMPACT SOCKET SET **SET NUMBER 313**

(U)

PART NUMBER	DESCRIPTION	PART NUMBER	DESCRIPTION	
3810	5/16"	3820	5/8"	
3812	3/8"	3822	11/16"	
3814	7/16"	3824	3/4"	
3816	1/2"	W008	Rail	
3818	9/16"	W3	8 Clips	



8 PIECES-6 PT. DEEP IMPACT SOCKET SET **SET NUMBER 314**

PART NUMBER	DESCRIPTION	PART NUMBER
3910	5/16"	3920
3912	3/8"	3922
3914	7/16"	3924
3916	1/2"	W008
3918	9/16"	W3



WRIGHTTOOL.COM

7 PIECES-IMPACT HEX-BIT SOCKET SET **SET NUMBER 362**

PART NUMBER	DESCRIPTION	PART NUMBER	DESCRIPTION
32B04	1/8"	32B10	5/16"
32B05	5/32"	32B12	3/8"
32B06	3/16"	W008	Rail
32B07	7/32"	W3	7 Clips
32B08	1/4"		

* * * * * MADE IN USA VV

(6)

6

DESCRIPTION 5/8" 11/16" 3/4"

Rail 8 Clips











3/8" DRIVE POWER SOCKET SETS



7 PIECES-6 PT. DEEP UNIVERSAL POWER SOCKET SET **SET NUMBER 333**

PART NUMBER	DESCRIPTION	PART
3952	3/8"	3962
3954	7/16"	3964
3956	1/2"	W008
3958	9/16"	W3
3960	5/8"	

(IJ)

VV (6)

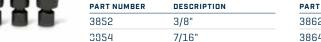
3/8" SOCKETS, RATCHETS & ATTACHMENTS

* * * * * MADE IN USA

PART NUMBER	DESCRIPTION
3962	11/16"
3964	3/4"
W008	Rail
W3	7 Clips

Guarantee does not apply.







6 7 PIECES-6 PT. STANDARD UNIVERSAL POWER SOCKET SET **SET NUMBER 332**

PART NUMBER	DESCRIPTION	PART NUI
3852	3/8"	3862
3854	7/16"	3864
3856	1/2"	W008
3858	9/16"	W3
3860	5/8"	

PART NUMBER	DESCRIPTION	
3862	11/16"	
3864	3/4"	
W008	Rail	
W3	7 Clips	

Guarantee does not apply.











3/8" DRIVE IMPACT & POWER SOCKET SETS





12 PIECES-6 PT. STANDARD IMPACT METRIC SOCKET SET **SET NUMBER 356**

PART NUMBER	DESCRIPTION	PART NUMBER
38-08mm	8mm	38-15mm
38-09mm	9mm	38-16mm
38-10mm	10mm	38-17mm
38-11mm	11mm	38-18mm
38-12mm	12mm	38-19mm
38-13mm	13mm	W110
38-14mm	14mm	W3

(W)

PART NUMBER	DESCRIPTION
38-15mm	15mm
38-16mm	16mm
38-17mm	17mm
38-18mm	18mm
38-19mm	19mm
W110	Rail
W3	12 Clips





WRIGHTTOOL.COM

9 PIECES-METRIC IMPACT HEX-BIT SOCKET SET **SET NUMBER 363**

10 PIECES-6 PT. DEEP IMPACT METRIC UNIVERSAL POWER SOCKET SET

PART NUMBER	DESCRIPTION	PART NUMBER	DESCRIPTION
32B-02mm	2mm	32B-07mm	7mm
32B-02.5mm	2.5mm	32B-08mm	8mm
32B-03mm	3mm	32B-10mm	10mm
32B-04mm	4mm	W108	Rail
32B-05mm	5mm	W3	9 Clips
32B-06mm	6mm		



PART NUMBER 39-50mm ***** 39-51mm 39-52mm

DESCRIPTION	PART NUMBER	DESCRIPTION
10mm	39-56mm	16mm
11mm	39-57mm	17mm
12mm	39-58mm	18mm
13mm	39-59mm	19mm
14mm	W113	Rail
15mm	W3	10 Clips

Guarantee does not apply.

39-53mm 39-54mm 39-55mm

SET NUMBER 352

12 PIECES-6 PT. DEEP IMPACT METRIC SOCKET SET **SET NUMBER 357**

PART NUMBER	DESCRIPTION	PART NU
39-08mm	8mm	39-15n
39-09mm	9mm	39-16r
39-10mm	10mm	39-17n
39-11mm	11mm	39-18n
39-12mm	12mm	39-19n
39-13mm	13mm	W110
39-14mm	14mm	W3

PART NUMBER	DESCRIPTION
39-15mm	15mm
39-16mm	16mm
39-17mm	17mm
39-18mm	18mm
39-19mm	19mm
W110	Rail
W3	12 Clips









(6)

(6)

6

WARNING: TOOL SAFETY INFO READ PAGES 376-379

1111111



3/8" DRIVE IMPACT & POWER SOCKET SETS

(IJ)





14 PIECES-6 PT. STANDARD IMPACT METRIC SOCKET SET **SET NUMBER 359**

PART NUMBER	DESCRIPTION	PART NUMBER	DESCRIPTION
38-06mm	6mm	38-14mm	14mm
38-07mm	7mm	38-15mm	15mm
38-08mm	8mm	38-16mm	16mm
38-09mm	9mm	38-17mm	17mm
38-10mm	10mm	38-18mm	18mm
38-11mm	11mm	38-19mm	19mm
38-12mm	12mm	W113	Rail
38-13mm	13mm	W3	14 Clips





WRIGHTTOOL.COM

14 PIECES-6 PT. DEEP IMPACT METRIC SOCKET SET **SET NUMBER 358**

PART NUMBER	DESCRIPTION	PART NUMBER	DESCRIPTION
39-06mm	6mm	39-14mm	14mm
39-07mm	7mm	39-15mm	15mm
39-08mm	8mm	39-16mm	16mm
39-09mm	9mm	39-17mm	17mm
39-10mm	10mm	39-18mm	18mm
39-11mm	11mm	39-19mm	19mm
39-12mm	12mm	W113	Rail
39-13mm	13mm	W3	14 Clips



5 PIECES-6 PT. STANDARD METRIC UNIVERSAL POWER SOCKET SET SET NUMBER 35

PART NUMBER	DESCRIPTION	PAR
38-50mm	10mm	38-
38-52mm	12mm	W1
38-53mm	13mm	W3
38-54mm	14mm	

Guarantee does not apply.

PART NUMBER	DESCRIPTION
38-55mm	15mm
W108	Rail
W3	5 Clips



WARNING: WEAR SAFETY GOGGLES USER AND BYSTANDER









(6)

(6)

(6)

3/8" DRIVE RATCHETS & RENEWAL KITS



3/8" SOCKETS, RATCHETS & ATTACHMENTS



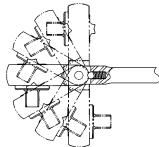
ROUND HEAD RATCHETS

Ū

Our standard round head handles have 41 precision machined teeth. The double pawl kits used in all handles [Comfort Grip—Nitrile and Contour design steel] gives exceptionally long life. Allowing the 41 teeth to operate as an 82 tooth action and a 4-1/2° arc swing, while retaining the longer wearing characteristics of 41 teeth.

PART NUMBER	DESCRIPTION	OVERALL LENGTH	SWING ARC	NUMBER OF TEETH	HEAD DIAMETER	RENEWAL KIT NUMBER
3400	Nitrile Comfort Grip- Double Pawl	7-1/32"	1-1/4"	41	1-1/4"	3491
3425	Long Contour Handle- Double Pawl	10"	1-3/4"	41	1-1/4"	3491
3426	Knurled Grip-Double Pawl	7"	1-1/4"	41	1-1/4"	3491
3427	Knurled Grip, Flex Head-Double Pawl	9-11/16"	1-1/2"	41	1-1/4"	3491
3428	Nitrile Comfort Grip, Flex Head-Double Pawl	10-3/4"	1-3/4"	41	1-1/4"	3491
3429	Nitrile Comfort Grip, Bent Flex Head Ergonomic Double Offset-Double Pawl	10-3/4"	1-3/4"	41	1-1/4"	3491
3430	Compact-Palm Size- Single Pawl. Contour Handle	5-1/4"	1"	45	1-1/32"	3432
3433	Knurled Handle, Raised Cap, Lineman's Ratchet-Double Pawl	7"	1-1/4"	41	1-1/4"	3434
3440	Compact-Palm Size Flex Head-Single Pawl Contour Handle	5-3/4"	1"	45	1-1/32"	3432
3490	Contour Handle- Double Pawl	7-3/4"	1-1/4"	41	1-1/4"	3491
33426	Black Knurled Grip- Double Pawl	7"	1-1/4"	41	1-1/4"	33491

Double Pawl allows 41 teeth to operate with 82 tooth action and a 4-1/2° arc swing. Wright Tool gives you several handle and head styles to fit the toughest job application. Drop forged from 4140 chrome moly steel, our smallest ratchet, at 4-3/4" to our longest at 11", we have a ratchet to fit your needs. Meets or exceeds ASME B107.110.



Seven Place Indexing Flex Head 3427, 3428, 3429, 3440









3/8" DRIVE RATCHETS & RENEWAL KITS





PEAR SHAPED RATCHETS

IJ

One-piece drop forging—two moving parts, contour handle, built-in spinner. Our pear-shaped ratchet is a compact open-head design with contour steel handle. The heavy 30 tooth knurl acts as a spinner, and is easily cleanable in high dirt situations. The unique design also allows for special application.

PART NUMBER	DESCRIPTION	OVERALL Length	SWING ARC	NUMBER OF TEETH	HEAD DIAMETER	RENEWAL KIT NUMBER
3480	Pear-Shaped Open Head-Single Pawl	7-7/8"	2-1/4"	30	1-1/8"	3481
3482	Pear-Shaped Open Head Combination 3/8" and 1/4" Drives (crew chief ratchet)	7-7/8"	2-1/4"	30	1-1/8"	3483

Meets or exceeds ASME B107.110.



WRIGHTTOOL.COM

RENEWAL KITS

Simple one-piece construction. Makes cleaning or repair simple.

PART NUMBER	DESCRIPTION
33491	For 33426
3432	For 3430, 3440 Ratchets
3481	For 3480 Ratchet
3483	For 3482 Ratchet
3491	For 3400, 3425, 3426, 3427, 3428, 3429, 3490, Ratchets (Double Pawl)
3434	For 3433

Note: When cleaning your ratchet lubricate with light oil only.











3/8" DRIVE HANDLES



RATCHET SPINNER

IJ

One piece. Easy to use.

PART NUMBER	DESCRIPTION
3431	For use on 3/8" Sockets, 1-1/4" Length

Meets or exceeds ASME B107.110.

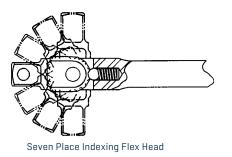


FLEX HANDLES

Steel pin and tension washer construction for extra strength. No binding or locked joints.

PART NUMBER	DESCRIPTION	LENGTH	
3435	Knurled Steel Handle	8-15/32"	
3438	Nitrile Handle	9-11/16"	
3439	Contour Handle	10-3/4"	

Meets or exceeds ASME B107.110.





SLIDING T

Head held in place by friction ball-allows easy movement to ends of bar with no overhang. Works in tighter places.

PART NUMBER DESCRIPTION 3443 Sliding T-7"

Meets or exceeds ASME B107.110.



SPEEDER

PART NUMBER DESCRIPTION 3445L Speeder 16-1/2" long

Meets or exceeds ASME B107.110.



WRIGHTTOOL.COM







* * * * *

3/8" DRIVE ATTACHMENTS



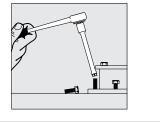
EXTENSIONS

PART NUMBER	DESCRIPTION
3402	1-1/2"
3403	3"
3405	6"
3408	8"
3412	12"
3424	24"
3422	34" Extra Long Black Oxide

Meets or exceeds ASME B107.110.

(U)





WRIGHTTOOL.COM

WOBBLE EXTENSIONS, 16°

PART NUMBER	DESCRIPTION
3409	1-1/2"
3410	3"
3411	5-1/4"

Meets or exceeds ASME B107.110.









3/8" DRIVE ATTACHMENTS





ADAPTORS

Permits interchange of handles, sockets, and drive tools from one size to another. Not replaced if square ends are twisted off.

PART NUMBER	DESCRIPTION	LENGTH	
3452	3/8" F x 1/4" M	1-1/16"	
3454	3/8" F x 1/2" M	1-3/8"	

Meets or exceeds ASME B107.110. Guarantee does not apply.

DESCRIPTION

Π



LOCKING ADAPTOR

PART NUMBER	
3413	

Set screw-locking adaptor 3/8" F x 3/8" M, 2-1/16" long

Meets or exceeds ASME B107.110.



WRIGHTTOOL.COM

UNIVERSAL

Built-in spring tension for easy application to the nut. No binding or locked joints. No sharp corners.

PART NUMBER	DESCRIPTION
3475	Universal

Meets or exceeds ASME B107.110.







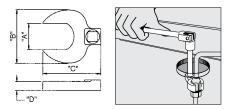


3/8" DRIVE ATTACHMENTS



(12)





METRIC CROWFOOT WRENCHES, OPEN END

PART NUMBER	A NOM. SIZE	В	C	D	
10-10mm	10mm	19.84	30.16	5.16	
10-11mm	11mm	22.23	32.15	5.16	
10-12mm	12mm	24.60	34.93	6.35	
10-13mm	13mm	24.60	34.93	6.35	
10-14mm	14mm	29.37	34.13	6.35	
10-15mm	15mm	29.37	38.89	7.14	
10-16mm	16mm	31.75	41.28	8.33	
10-17mm	17mm	35.32	42.86	8.33	
10-19mm	19mm	39.69	45.24	8.73	

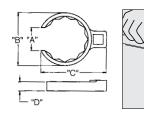
Meets or exceeds ASME B107.100

(U)



CROWFOOT WRENCHES-FLARE NUT 12 PT.

PART NUMBER	NOM. SIZE	A WIDTH OF SLOT	B DIAMETER OF HEAD	C Length	D WIDTH OF HEAD
1060	5/8"	15/32"	15/16"	47/64"	11/16"
1062	11/16"	17/32"	1-1/32"	25/32"	11/16"
1064	3/4"	9/16"	1-1/8"	53/64"	23/32"
1066	13/16"	5/8"	1-13/64"	7/8"	23/32"
1068	7/8"	11/16"	1-19/64"	15/16"	3/4"
1070	15/16"	25/32"	1-3/8"	15/16"	3/4"
1072	1"	3/4"	1-29/64"	1-1/64"	25/32"
1074	1-1/16"	25/32"	1-17/32"	1-3/64"	25/32"



WRIGHTTOOL.COM



Meets or exceeds ASME B107.100.







WARNING: COMFORT OR PLASTIC GRIPS DO NOT PROTECT AGAINST ELECTRIC SHOCK



3/8" DRIVE IMPACT ATTACHMENTS





IMPACT UNIVERSAL JOINT

J

PART NUMBER 3800

DESCRIPTION Universal (Pin Lock) OVERALL LENGTH 2-7/16" (Pin Lock)

Meets or exceeds ASME B107.110.



IMPACT ADAPTOR

PART NUMBER	DESCRIPTION	LENGTH
3899	3/8" F x 1/2" M	1-3/8"

Meets or exceeds ASME B107.110. Guarantee does not apply.



IMPACT EXTENSIONS

PART NUMBER	DESCRIPTION
3903	3" Extension (Ball)
3906	6" Extension (Ball)
3908	12" Extension (Ball)

Meets or exceeds ASME B107.110.

3/8" SOCKETS, RATCHETS & ATTACHMENTS

WRIGHTTOOL.COM











6 PT.	STAND	ARD S	OCKETS
• • • • •	• • • • • • •		

PART NUMBER	NOM. SIZE	SHAPE	L	DS	00	BD
3008	1/4"		15/16"	7/16"	21/32"	1/8"
3010	5/16"	1	15/16"	15/32"	21/32"	9/64"
3012	3/8"	I	15/16"	37/64"	21/32"	5/32"
3014	7/16"	II	15/16"	41/64"	41/64"	7/32"
3016	1/2"	II	1"	23/32"	23/32"	17/64"
3018	9/16"	II	1"	49/64"	49/64"	21/64"
3020	5/8"	II	1"	55/64"	55/64"	3/8"
3022	11/16"	II	1"	15/16"	15/16"	3/8"
3024	3/4"	II	1-1/8"	1"	1"	7/16"
3026	13/16"	II	1-1/8"	1-5/64"	1-5/64"	1/2"
3028	7/8"	II	1-9/32"	1-9/64"	1-9/64"	11/16"
3030	15/16"	II	1-3/8"	1-1/4"	1-1/4"	47/64"
3032	1"	П	1-3/8"	1-5/16"	1-5/16"	23/32"

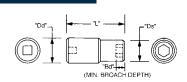
Meets or exceeds ASME B107.110.

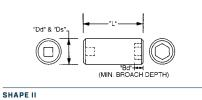
6 PT. STANDARD METRIC SOCKETS

						•
PART NUMBER	NOM. SIZE	SHAPE	L	DS	00	BD
30-06mm	6mm	1	24.13	10.16	15.88	3.96
30-07mm	7mm	1	24.13	10.98	15.88	3.96
30-08mm	8mm	I.	24.13	12.17	15.88	5.16
30-09mm	9mm	I.	25.13	13.46	15.88	5.56
30-10mm	10mm	П	24.13	15.11	15.11	5.94
30-11mm	11mm	П	24.13	15.88	15.88	7.14
30-12mm	12mm	П	24.13	17.48	17.48	7.95
30-13mm	13mm	П	24.13	18.29	18.29	7.95
30-14mm	14mm	П	24.13	19.43	19.43	9.93
30-15mm	15mm	П	24.13	20.57	20.57	9.93
30-16mm	16mm	П	25.40	22.23	22.23	10.31
30-17mm	17mm	П	25.40	23.37	23.37	9.93
30-18mm	18mm	П	25.40	24.61	24.61	10.31
30-19mm	19mm	П	25.40	25.40	25.40	11.91

Meets or exceeds ASME B107.110.

REFERENCE DIAGRAMS





WRIGHTTOOL.COM











(6)

WRIGHT 😡

MADE IN USA



6 PT. DEEP SOCKETS (6)							
PART NUMBER	NOM. SIZE	SHAPE	L	DS	00	BD	
3508	1/4"	I	2-7/32"	13/32"	5/8"	5/32"	
3510	5/16"	I.	2-7/32"	15/32"	5/8"	5/32"	
3512	3/8"	1	2-1/2"	9/16"	21/32"	5/32"	
3514	7/16"	II	2-1/2"	41/64"	41/64"	7/32"	
3516	1/2"	II	2-1/2"	23/32"	23/32"	17/64"	
3518	9/16"	II	2-1/2"	51/64"	51/64"	11/32"	
3520	5/8"	II	2-1/2"	7/8"	7/8"	3/8"	
3522	11/16"	II	2-1/2"	61/64"	61/64"	3/8"	
3524	3/4"	II	2-3/4"	1"	1"	1-23/32"	
3526	13/16"	II	2-3/4"	1-1/16"	1-1/16"	1-61/64"	
3528	7/8"	II	2-7/8"	1-9/64"	1-9/64"	2-1/4"	
3530	15/16"	П	3-3/64"	1-1/4"	1-1/4"	2-13/32"	
3532	1"	II	3-3/64"	1-5/16"	1-5/16"	2-3/8"	

Meets or exceeds ASME B107.110. Refer to reference diagrams on page 170.

(IJ

6 PT. DEEP METRIC SOCKETS

PART NUMBER	NOM. SIZE	SHAPE	L	DS	00	BD			
35-06mm	6mm	I	53.98	10.29	16.51	3.96			
35-07mm	7mm	1	53.98	11.05	16.51	3.96			
35-08mm	8mm	I	53.98	11.94	16.51	4.78			
35-09mm	9mm	1	53.98	12.95	16.51	5.94			
35-10mm	10mm	I	53.98	14.73	16.51	5.94			
35-11mm	11mm	II	53.98	16.51	16.51	7.14			
35-12mm	12mm	II	53.98	17.78	17.78	7.95			
35-13mm	13mm	II	53.98	18.42	18.42	7.95			
35-14mm	14mm	II	54.36	19.94	19.94	9.93			
35-15mm	15mm	II	69.85	21.97	21.97	9.93			
35-16mm	16mm	П	69.85	22.10	22.10	9.93			
35-17mm	17mm	II	69.85	23.75	23.75	9.93			
35-18mm	18mm	П	69.85	24.31	24.31	48.43			
35-19mm	19mm	II	69.85	25.53	25.53	48.86			

Meets or exceeds ASME B107.110. Refer to reference diagrams on page 170.

MADE IN US/

(6)



WRIGHTTOOL.COM









(6)



6 PT. SPARK PLUG HOLDING SOCKETS

PART NUMBER	NOM. SIZE	SHAPE	L	DS	00	BD
3588	18mm Spark Plug Holding	I	2-1/2"	31/32"	3/4" Hex	1-1/2"
3590	5/8" Spark Plug Holding	1	2-1/2"	7/8"	3/4" Hex	1-15/32"
3596	13/16" Spark Plug Holding	I	2-5/8"	1-1/16"	7/8" Hex	1-21/32"

Meets or exceeds ASME B107.110. Refer to reference diagrams on page 170.

(U)



PART NUMBER	NOM. SIZE	SHAPE	L	DS	00	BD
3308	1/4"	I.	1-5/64"	15/32"	5/8"	1/8"
3310	5/16"	I.	1-5/64"	9/16"	5/8"	9/64"
3312	3/8"	П	1-5/64"	5/8"	5/8"	5/32"
3314	7/16"	П	1-5/64"	3/4"	3/4"	7/32"
3316	1/2"	П	1-5/64"	13/16"	13/16"	17/64"
3318	9/16"	П	1-5/64"	15/16"	15/16"	21/64"
3320	5/8"	П	1-5/64"	1-1/16"	1-1/16"	3/8"
3322	11/16"	П	1-5/64"	1-9/64"	1-9/64"	15/32"
3324	3/4"	П	1-5/64"	1-13/64"	1-13/64"	17/32"
3326	13/16"	П	1-7/32"	1-19/64"	1-19/64"	35/64"
3328	7/8"	П	1-5/16"	1-3/8"	1-3/8"	39/64"

Meets or exceeds ASME B107.110, Refer to reference diagrams on page 170.

3/8" SOCKETS, RATCHETS & ATTACHMENTS













PART NUMBER	NOM. SIZE	SHAPE	L	DS	00	BD
3108	1/4"	I.	15/16"	13/32"	5/8"	1/8"
3110	5/16"	I.	15/16"	15/32"	21/32"	9/64"
3112	3/8"	1	15/16"	37/64"	21/32"	5/32"
3114	7/16"	II	15/16"	41/64"	41/64"	7/32"
3116	1/2"	II	1"	23/32"	23/32"	17/64"
3118	9/16"	II	1"	49/64"	49/64"	21/64"
3120	5/8"	II	1"	55/64"	55/64"	3/8"
3122	11/16"	II	1"	15/16"	15/16"	3/8"
3124	3/4"	II	1-1/8"	1"	1"	7/16"
3126	13/16"	II	1-1/8"	1-5/64"	1-5/64"	29/64"
3128	7/8"	II	1-9/32"	1-9/64"	1-9/64"	11/16"
3130	15/16"	П	1-3/8"	1-1/4"	1-1/4"	47/64"
3132	1"	П	1-3/8"	1-5/16"	1-5/16"	23/32"

Meets or exceeds ASME B107.110.

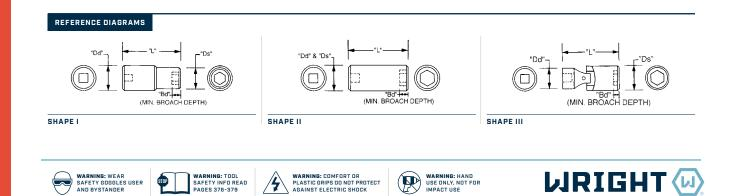


WRIGHTTOOL.COM

(U)

PART NUMBER	NOM. SIZE	SHAPE	L	DS	00	BD			
31-08mm	8mm	I	24.13	12.17	15.88	3.96			
31-09mm	9mm	1	24.13	13.46	15.88	4.37			
31-10mm	10mm	П	24.13	15.11	15.11	4.78			
31-11mm	11mm	П	24.13	15.88	15.88	5.94			
31-12mm	12mm	П	24.13	17.48	17.48	6.35			
31-13mm	13mm	П	24.13	18.29	18.29	7.95			
31-14mm	14mm	П	24.13	19.43	19.43	9.93			
31-15mm	15mm	П	24.13	20.57	20.57	9.93			
31-16mm	16mm	П	25.40	22.23	22.23	10.31			
31-17mm	17mm	II	25.40	23.37	23.37	9.93			
31-18mm	18mm	П	25.40	24.61	24.61	10.31			
31-19mm	19mm	П	25.40	25.40	25.40	11.89			
31-20mm	20mm	II	31.75	27.38	27.38	16.78			
31-21mm	21mm	П	31.75	27.78	27.78	16.45			
31-22mm	22mm	П	33.35	29.36	29.36	17.71			

Meets or exceeds ASME B107.110.



MADE IN USA

(12)



12 PT. DEEP SOCKETS (12)									
PART NUMBER	NOM. SIZE	SHAPE	L	DS	00	BD			
3612	3/8"	l.	2-1/2"	35/64"	21/32"	5/32"			
3614	7/16"	II	2-1/2"	41/64"	41/64"	7/32"			
3616	1/2"	II	2-1/2"	23/32"	23/32"	17/64"			
3618	9/16"	Ш	2-1/2"	49/64"	49/64"	21/64"			
3620	5/8"	II	2-1/2"	55/64"	55/64"	3/8"			
3622	11/16"	Ш	2-1/2"	15/16"	15/16"	3/8"			
3624	3/4"	Ш	2-3/4"	1"	1"	1-59/64"			
3626	13/16"	II	2-3/4"	1-1/16"	1-1/16"	1-61/64"			
3628	7/8"	Ш	2-7/8"	1-9/64"	1-9/64"	2-1/4"			
3630	15/16"	II	3-3/64"	1-1/4"	1-1/4"	2-13/32"			
3632	1"	II	3-3/64"	1-5/16"	1-5/16"	2-3/8"			

Meets or exceeds ASME B107.110. Refer to reference diagrams on page 170.

IJ



WRIGHTTOOL.COM

12 PT. DEEP METRIC SOCKETS

PART NUMBER	NOM. SIZE	SHAPE	L	DS	00	BD
36-09mm	9mm	1	63.50	13.46	15.88	4.37
36-10mm	10mm	1	63.50	15.11	15.88	4.78
36-11mm	11mm	П	63.50	15.88	15.88	5.56
36-12mm	12mm	П	63.50	17.48	17.48	5.94
36-13mm	13mm	II	63.50	18.29	18.29	6.76
36-14mm	14mm	II	63.50	19.43	19.43	8.33
36-15mm	15mm	П	63.50	20.57	20.57	8.33
36-17mm	17mm	П	63.50	23.37	23.37	9.53
36-19mm	19mm	II	63.50	25.40	25.40	11.13

Meets or exceeds ASME B107.110. Refer to reference diagrams on page 170.

12 PT. FLEX SOCKETS

1				
(U		S	
		37	6	1
		1	,	1
		- 12 -		11

						_
PART NUMBER	NOM. SIZE	SHAPE	L	DS	00	BD
3712	3/8"	III	1-23/32"	9/16"	3/4"	5/16"
3714	7/16"	III	1-23/32"	5/8"	3/4"	5/16"
3716	1/2"	III	1-3/4"	3/4"	3/4"	11/32"
3718	9/16"	III	1-3/4"	3/4"	3/4"	11/32"
3720	5/8"	III	1-27/32"	7/8"	3/4"	7/16"
3722	11/16"	Ш	1-29/32"	15/16"	3/4"	7/16"
3724	3/4"	III	1-31/32"	1"	3/4"	1/2"

Meets or exceeds ASME B107.110. Refer to reference diagrams on page 170.



* * * * * MADE IN US/

6

(12)

(12)







3/8" DRIVE BLACK INDUSTRIAL FINISH SOCKETS



(6)



6 PT. STANDARD SOCKETS

(11)

Black Industrial Finish

PART NUMBER	NOM. SIZE	SHAPE	L	DS	00	BD
33008	1/4"		15/16"	7/16"	21/32"	1/8"
33010	5/16"	1	15/16"	15/32"	21/32"	9/64"
33012	3/8"	1	15/16"	37/64"	21/32"	5/32"
33014	7/16"	П	15/16"	41/64"	41/64"	7/32"
33016	1/2"	П	1"	23/32"	23/32"	17/64"
33018	9/16"	П	1"	49/64"	49/64"	21/64"
33020	5/8"	П	1"	55/64"	55/64"	3/8"
33022	11/16"	П	1"	15/16"	15/16"	3/8"
33024	3/4"	П	1-1/8"	1"	1"	7/16"
33026	13/16"	П	1-1/8"	1-5/64"	1-5/64"	1/2"
33028	7/8"	П	1-9/32"	1-9/64"	1-9/64"	11/16"
33030	15/16"	П	1-3/8"	1-1/4"	1-1/4"	47/64"
33032	1"	Ш	1-3/8"	1-5/16"	1-5/16"	23/32"

For hand use only. Meets or exceeds ASME B107.110.

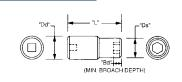
6 PT. DEEP SOCKETS

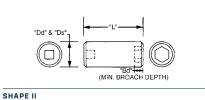
Black Industrial Finish

PART NUMBER	NOM. SIZE	SHAPE	L	DS	00	BD
PARTNUMBER	NUM. SIZE	SHAPE	L	03	00	80
33508	1/4"	I	2-7/32"	13/32"	5/8"	5/32"
33510	5/16"	1	2-7/32"	15/32"	5/8"	5/32"
33512	3/8"	1	2-1/2"	35/64"	21/32"	5/32"
33514	7/16"	П	2-1/2"	41/64"	41/64"	7/32"
33516	1/2"	II	2-1/2"	23/32"	23/32"	17/64"
33518	9/16"	П	2-1/2"	49/64"	49/64"	11/32"
33520	5/8"	П	2-1/2"	55/64"	55/64"	3/8"
33522	11/16"	II	2-1/2"	15/16"	15/16"	3/8"
33524	3/4"	П	2-1/2"	1"	1"	1-23/32"
33526	13/16"	П	2-9/16"	1-1/16"	1-1/16"	1-61/64"
33528	7/8"	П	2-7/8"	1-9/64"	1-9/64"	2-1/4"
33530	15/16"	П	3-3/64"	1-1/4"	1-1/4"	2-13/32"
33532	1"	П	3-3/64"	1-5/16"	1-5/16"	2-3/8"

For hand use only. Meets or exceeds ASME B107.110.

REFERENCE DIAGRAMS





SHAPE I

WRIGHTTOOL.COM









_

3/8" DRIVE BLACK INDUSTRIAL FINISH SOCKETS



(12)

(12)



STOP

SAFETY INFO READ PAGES 376-379

12 PT. STANDARD SOCKETS

Ы

Black Industrial Finish

PART NUMBER	NDM. SIZE	SHAPE	L	DS	00	BD
33108	1/4"	I	15/16"	13/32"	5/8"	1/8"
33110	5/16"	1	15/16"	15/32"	21/32"	9/64"
33112	3/8"	1	15/16"	37/64"	21/32"	5/32"
33114	7/16"	II	15/16"	41/64"	41/64"	7/32"
33116	1/2"	II	1"	23/32"	23/32"	17/64"
33118	9/16"	П	1"	49/64"	49/64"	21/64"
33120	5/8"	П	1"	55/64"	55/64"	3/8"
33122	11/16"	П	1"	15/16"	15/16"	3/8"
33124	3/4"	П	1-1/8"	1"	1"	7/16"
33126	13/16"	П	1-1/8"	1-5/64"	1-5/64"	29/64"
33128	7/8"	П	1-9/32"	1-9/64"	1-9/64"	11/16"
33130	15/16"	П	1-3/8"	1-1/4"	1-1/4"	47/64"
33132	1"	II	1-3/8"	1-5/16"	1-5/16"	23/32"

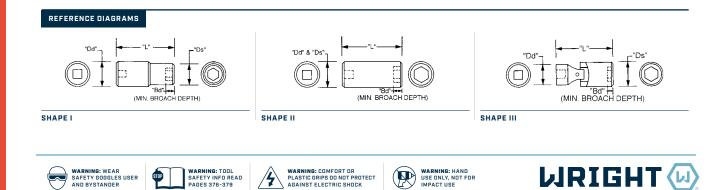
For hand use only. Meets or exceeds ASME B107.110.

12 PT. DEEP SOCKETS

Black Industrial Finish

PART NUMBER	NOM. SIZE	SHAPE	L	DS	00	80
33612	3/8"		2-1/2"	35/64"	21/32"	5/32"
33614	7/16"	П	2-1/2"	41/64"	41/64"	7/32"
33616	1/2"	П	2-1/2"	23/32"	23/32"	17/64"
33618	9/16"	П	2-1/2"	49/64"	49/64"	21/64"
33620	5/8"	П	2-1/2"	55/64"	55/64"	3/8"
33622	11/16"	П	2-1/2"	15/16"	15/16"	3/8"
33624	3/4"	П	2-1/2"	1"	1"	1-59/64"
33626	13/16"	П	2-9/16"	1-1/16"	1-1/16"	1-61/64"
33628	7/8"	Ш	2-7/8"	1-9/64"	1-9/64"	2-1/4"

For hand use only. Meets or exceeds ASME B107.110.



 (\mathbb{P})

4

WRIGHTTOOL.COM

3/8" DRIVE IMPACT SOCKETS



6

6



6 PT. STANDARD IMPACT SOCKETS

U

						_
PART NUMBER	NOM. SIZE	SHAPE	L	DS	00	BD
3810	5/16"	I	1-1/16"	33/64"	3/4"	7/64"
3812	3/8"	I	1-1/16"	39/64"	3/4"	5/32"
3814	7/16"	I	1-1/16"	11/16"	3/4"	7/32"
3816	1/2"	П	1-3/32"	3/4"	3/4"	13/64"
3818	9/16"	II	1-1/8"	55/64"	55/64"	1/4"
3820	5/8"	П	1-1/8"	15/16"	15/16"	9/32"
3822	11/16"	П	1-1/8"	63/64"	63/64"	5/16"
3824	3/4"	П	1-3/16"	1-1/32"	1-1/32"	23/64"

Meets or exceeds ASME B107.110. Refer to reference diagrams on page 173.



WRIGHTTOOL.COM

6 PT. STANDARD IMPACT METRIC SOCKETS 6								
PART NUMBER	NOM. SIZE	SHAPE	L	DS	00	BD		
38-06mm	6mm		28.58	10.16	15.88	3.96		
38-07mm	7mm	1	28.58	11.51	15.88	4.78		
38-08mm	8mm	I	28.58	13.08	17.48	5.94		
38-09mm	9mm	I	28.58	14.30	17.48	5.94		
38-10mm	10mm	I	28.58	16.13	18.26	7.14		
38-11mm	11mm	I	28.58	17.07	18.26	7.14		
38-12mm	12mm	II	28.58	17.86	17.86	7.95		
38-13mm	13mm	II	28.58	19.05	19.05	7.95		
38-14mm	14mm	II	28.58	20.24	20.24	9.93		
38-15mm	15mm	П	28.58	21.44	21.44	11.13		
38-16mm	16mm	П	28.58	22.63	22.63	11.13		
38-17mm	17mm	II	28.58	24.21	24.21	11.91		
38-18mm	18mm	П	28.58	25.02	25.02	11.91		
38-19mm	19mm	П	28.58	26.19	26.19	13.11		

Meets or exceeds ASME B107.110. Refer to reference diagrams on page 173.



6 PT. DEEP IMPACT SOCKETS

						•
PART NUMBER	NOM. SIZE	SHAPE	L	DS	DD	BD
3910	5/16"	I	2-1/4"	33/64"	3/4"	3/32"
3912	3/8"	I	2-1/4"	39/64"	3/4"	7/64"
3914	7/16"	1	2-1/4"	11/16"	3/4"	13/64"
3916	1/2"	П	2-1/4"	3/4"	3/4"	13/64"
3918	9/16"	II	2-1/4"	55/64"	55/64"	11/32"
3920	5/8"	П	2-1/4"	15/16"	15/16"	3/8"
3922	11/16"	П	2-5/16"	61/64"	61/64"	3/8"
3924	3/4"	П	2-5/16"	1-1/32"	1-1/32"	7/16"

Meets or exceeds ASME B107.110. Refer to reference diagrams on page 173.











3/8" DRIVE IMPACT & UNIVERSAL POWER SOCKETS



(6)

(6)

6

3/8" SOCKETS, RATCHETS & ATTACHMENTS

6 PI. DEEP	IMPAUI ME	I RIC SU
PART NUMBER	NOM. SIZE	SHAPE
39-06mm	6mm	I
39-07mm	7mm	I
39-08mm	8mm	
39-09mm	9mm	
39-10mm	10mm	I
39-11mm	11mm	
39-12mm	12mm	П
39-13mm	13mm	П
39-14mm	14mm	П
39-15mm	15mm	П
39-16mm	16mm	П

NEED IMPACT METRIC SOCKETS

Ы

с <u>с</u> 56.36 56.36 56.36	DS 10.80 11.56	17.15 17.15	BD 3.96 4.78	
56.36	11.56			
		17.15	478	
56.36			٦.70	
	12.70	17.48	5.94	
56.36	15.09	17.48	5.94	
56.36	16.13	18.26	7.14	
56.36	17.07	18.26	7.14	
56.36	17.86	17.86	7.14	
56.36	19.05	19.05	7.95	
56.36	20.24	20.24	43.72	
56.36	21.44	21.44	43.39	
56.36	22.63	22.63	43.06	
63.50	24.21	24.21	49.83	
63.50	25.02	25.02	49.50	
63 50	26.19	26.19	49.17	
	56.36 56.36 56.36 56.36 56.36 56.36 63.50 63.50	56.36 17.07 56.36 17.86 56.36 19.05 56.36 20.24 56.36 21.44 56.36 22.63 63.50 24.21	56.36 17.07 18.26 56.36 17.86 17.86 56.36 19.05 19.05 56.36 20.24 20.24 56.36 21.44 21.44 56.36 22.63 22.63 63.50 24.21 24.21 63.50 25.02 25.02	56.3617.0718.267.1456.3617.8617.867.1456.3619.0519.057.9556.3620.2420.2443.7256.3621.4421.4443.3956.3622.6322.6343.0663.5024.2124.2149.8363.5025.0225.0249.50

Meets or exceeds ASME B107.110. Refer to reference diagrams on page 173.



6 PT. STANDARD LENGTH UNIVERSAL POWER SOCKETS

						-
PART NUMBER	NOM. SIZE	SHAPE	L	DS	00	BD
3852	3/8"	III	2-1/32"	7/8"	13/16"	7/64"
3854	7/16"	III	2-1/32"	7/8"	13/16"	13/64"
3856	1/2"	III	2-5/32"	7/8"	13/16"	13/64"
3858	9/16"	III	2-5/32"	7/8"	13/16"	5/16"
3860	5/8"	III	2-9/32"	1"	13/16"	9/32"
3862	11/16"	III	2-9/32"	1"	13/16"	5/16"
3864	3/4"	III	2-9/32"	1-1/8"	13/16"	11/32"

Guarantee does not apply. Meets or exceeds ASME B107.110. Refer to reference diagrams on page 173.



6 PT. STANDARD LENGTH METRIC UNIVERSAL POWER SOCKETS

PART NUMBER	NOM. SIZE	SHAPE	L	DS	00	BD	
38-50mm	10mm	III	51.61	22.23	20.65	5.16	
38-51mm	11mm	III	51.61	22.23	20.65	5.94	
38-52mm	12mm	III	54.76	22.23	20.65	5.94	
38-53mm	13mm	Ш	54.76	22.23	20.65	7.14	
38-54mm	14mm	III	54.76	22.23	20.65	7.14	
38-55mm	15mm	III	57.94	25.40	20.65	7.14	
38-56mm	16mm	Ш	57.94	25.40	20.65	9.93	
38-57mm	17mm	Ш	57.94	25.40	20.65	11.91	
38-58mm	18mm	III	57.94	25.40	20.65	11.91	
38-59mm	19mm	Ш	57.94	28.58	20.65	11.91	

Guarantee does not apply. Meets or exceeds ASME B107.110. Refer to reference diagrams on page 173.







3/8" DRIVE UNIVERSAL POWER SOCKETS



6

6



6 PT. DEEP LENGTH UNIVERSAL POWER SOCKETS

J

PART NUMBER	NOM. SIZE	SHAPE	L	DS	00	BD
3952	3/8"	III	2-31/32"	7/8"	13/16"	7/64"
3954	7/16"	Ш	2-31/32"	7/8"	13/16"	13/64"
3956	1/2"	Ш	2-31/32"	7/8"	13/16"	13/64"
3958	9/16"	Ш	2-31/32"	7/8"	13/16"	5/16"
3960	5/8"	Ш	3-1/32"	1"	13/16"	9/32"
3962	11/16"	Ш	3-1/32"	1"	13/16"	5/16"
3964	3/4"	Ш	3-1/32"	1-1/8"	13/16"	11/32"

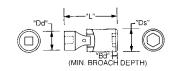
Guarantee does not apply. Meets or exceeds ASME B107.110.

6 PT. DEEP LENGTH METRIC UNIVERSAL POWER SOCKETS

PART NUMBER	NOM. SIZE	SHAPE	L	DS	00	BD	
39-50mm	10mm	III	75.41	22.23	20.65	5.16	
39-51mm	11mm	III	75.41	22.23	20.65	5.94	
39-52mm	12mm	III	75.41	22.23	20.65	5.94	
39-53mm	13mm	III	75.41	22.23	20.65	7.14	
39-54mm	14mm	III	75.41	22.23	20.65	7.14	
39-55mm	15mm	III	75.41	25.40	20.65	7.14	
39-56mm	16mm	III	76.99	25.40	20.65	9.93	
39-57mm	17mm	III	76.99	25.40	20.65	11.91	
39-58mm	18mm	III	76.99	25.40	20.65	11.91	
39-59mm	19mm	Ш	76.99	28.58	20.65	11.91	

Guarantee does not apply. Meets or exceeds ASME B107.110.

REFERENCE DIAGRAM



SHAPE III





WARNING: WEAR SAFETY GOGGLES USER AND BYSTANDER WARNING: TOOL SAFETY INFO READ PAGES 376-379 STOP



WARNING: COMFORT OR PLASTIC GRIPS DO NOT PROTECT AGAINST ELECTRIC SHOCK

3/8" DRIVE HEX SOCKETS & BITS





HEX BIT SOCKETS & REPLACEMENT HEX BITS

(IJ)

PART NUMBER	NOM. SIZE	SHAPE	L	DS	00	L1	REPLACEMENT BIT PART NUMBER	BIT LENGTH
3204	1/8"	Ш	1-7/8"	19/32"	11/16"	13/16"	3204B	1-1/4"
3205	5/32"	Ш	1-7/8"	19/32"	11/16"	13/16"	3205B	1-1/4"
3206	3/16"	Ш	1-7/8"	19/32"	11/16"	13/16"	3206B	1-1/4"
3207	7/32"	Ш	1-7/8"	19/32"	11/16"	13/16"	3207B	1-1/4"
3208	1/4"	Ш	1-7/8"	19/32"	11/16"	13/16"	3208B	1-1/4"
3210	5/16"	Ш	1-7/8"	19/32"	11/16"	13/16"	3210B	1-1/4"
3212	3/8"	IV	1-7/8"	3/4"	-	13/16"	3212B	1-1/4"

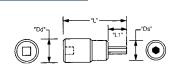


WRIGHTTOOL.COM

METRIC HEX BIT SOCKETS & REPLACEMENT HEX BITS

PART NUMBER	NOM. SIZE	SHAPE	L	DS	00	L1	REPLACEMENT BIT PART NUMBER	BIT LENGTH
32-02mm	2mm	Ш	47.00	15.00	17.40	20.00	32M02B	31.75
32-02.5mm	2.5mm	Ш	47.00	15.00	17.40	20.00	32M02.5B	31.75
32-03mm	3mm	Ш	47.00	15.00	17.40	20.00	32M03B	31.75
32-04mm	4mm	Ш	47.00	15.00	17.40	20.00	32M04B	31.75
32-05mm	5mm	Ш	47.00	15.00	17.40	20.00	32M05B	31.75
32-06mm	6mm	Ш	47.00	15.00	17.40	20.00	32M06B	31.75
32-07mm	7mm	Ш	47.00	15.00	17.40	20.00	32M07B	31.75
32-08mm	8mm	Ш	47.00	15.00	17.40	20.00	32M08B	31.75
32-10mm	10mm	IV	47.00	19.00	-	20.00	32M10B	31.75

REFERENCE	DIAGRAMS
NEI ENENGE	BIAGRAMO



SHAPE III

SHAPE IV







"Dd" & "Ds'

Ξ

<u>-"L1"</u>

€



3/8" DRIVE SCREWDRIVER SOCKETS & BITS





REPLACEMENT BIT

PART NUMBER	NOM. SIZE	SOCKET DIA.	OVERALL LENGTH	PART NUMBER	BIT LENGTH
3260	1/4"	11/16"	1-7/8"	3260B	1-1/64"
3261	5/16"	11/16"	1-7/8"	3261B	1-1/64"
3262	3/8"	11/16"	1-7/8"	3262B	1-1/64"

(U)



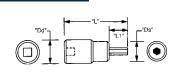
PHILLIPS SCREWDRIVER SOCKETS WITH BITS & REPLACEMENT BITS

PART NUMBER	NOM. SIZE	SOCKET DIA.	OVERALL LENGTH	REPLACEMENT BIT PART NUMBER	BIT LENGTH
3265	#1	11/16"	1-13/16"	3265B	1"
3266	#2	11/16"	1-13/16"	3266B	1"
3267	#3	11/16"	1-13/16"	3267B	1-1/64"
3268	#4	11/16"	2-1/16"	3268B	1-1/4"

REPLACEMENT BIT

WRIGHTTOOL.COM





SHAPE III

SHAPE IV







"Dd" & "Ds'

Ξ

+"L1"



3/8" DRIVE LONG HEX SOCKETS & BITS



LONG HEX BIT SOCKETS & REPLACEMENT LONG HEX BITS

(IJ)

PART NUMBER	NOM. SIZE	SHAPE	L	DS	00	L1	REPLACEMENT BIT PART NUMBER	BIT LENGTH
32L04	1/8"	Ш	6-1/8"	19/32"	11/16"	5-1/16"	32L04B	5-1/2"
32L05	5/32"	Ш	6-1/8"	19/32"	11/16"	5-1/16"	32L05B	5-1/2"
32L06	3/16"	Ш	6-1/8"	19/32"	11/16"	5-1/16"	32L06B	5-1/2"
32L07	7/32"	Ш	6-1/8"	19/32"	11/16"	5-1/16"	32L07B	5-1/2"
32L08	1/4"	Ш	6-1/8"	19/32"	11/16"	5-1/16"	32L08B	5-1/2"
32L10	5/16"	Ш	6-1/8"	19/32"	11/16"	5-1/16"	32L10B	5-1/2"
32L12	3/8"	IV	6-17/64"	3/4"	-	5-5/64"	32L12B	5-1/2"

LONG METRIC HEX BIT SOCKETS & REPLACEMENT LONG HEX BITS

PART NUMBER	NOM. SIZE	SHAPE	L	DS	00	ы	REPLACEMENT BIT PART NUMBER	BIT LENGTH
32L-04mm	4mm		155.45	14.94	17.48	128.27	32L-04MMB	139.70
32L-05mm	5mm	Ш	155.45	14.94	17.48	128.27	32L-05MMB	139.70
32L-06mm	6mm	Ш	155.45	14.94	17.48	128.27	32L-06MMB	139.70
32L-08mm	8mm	Ш	155.45	14.94	17.48	128.27	32L-08MMB	139.70
32L-10mm	10mm	IV	158.00	19.00	-	128.27	32L-10MMB	139.70



WRIGHTTOOL.COM

Ł	- -

Do

REFERENCE DIAGRAMS

SHAPE III

"Dd" & "Ds"	
	\bigcirc

SHAPE IV





101



 (\bigcirc)



3/8" DRIVE IMPACT HEX SOCKETS & BITS



3/8" SOCKETS, RATCHETS & ATTACHMENTS



0

IMPACT HEX BIT SOCKETS & REPLACEMENT HEX BITS

(U)

PART NUMBER	NOM. SIZE	L	00	L1	BIT LENGTH	REPLACEMENT BIT PART NUMBER
32B04	1/8"	2"	3/4"	13/16"	1-1/4"	32B04B
32B05	5/32"	2"	3/4"	13/16"	1-1/4"	32B05B
32B06	3/16"	2"	3/4"	13/16"	1-1/4"	32B06B
32B07	7/32"	2"	3/4"	13/16"	1-1/4"	32B07B
32B08	1/4"	2"	3/4"	13/16"	1-1/4"	32B08B
32B10	5/16"	2"	3/4"	13/16"	1-1/4"	32B10B
32B12	3/8"	2"	3/4"	13/16"	1-1/4"	32B12B

METRIC IMPACT HEX BIT SOCKETS & REPLACEMENT HEX BITS

	PART NUMBER	NOM. SIZE	L	00	L1	BIT LENGTH	REPLACEMENT BIT PART NUMBER
9	32B-02mm	2mm	50.80	19.05	20.62	31.75	32BM02B
	32B-02.5mm	2.5mm	50.80	19.05	20.62	31.75	32BM02.5B
	32B-03mm	3mm	50.80	19.05	20.62	31.75	32BM03B
	32B-04mm	4mm	50.80	19.05	20.62	31.75	32BM04B
	32B-05mm	5mm	50.80	19.05	20.62	31.75	32BM05B
	32B-06mm	6mm	50.80	19.05	20.62	31.75	32BM06B
	32B-07mm	7mm	50.80	19.05	20.62	31.75	32BM07B
	32B-08mm	8mm	50.80	19.05	20.62	31.75	32BM08B
	32B-10mm	10mm	50.80	19.05	20.62	31.75	32BM10B











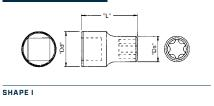
3/8" DRIVE TORX SOCKETS, BITS, HOLDER & BITS SET

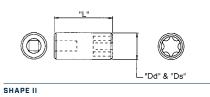


3/8" DRIVE TORX® SOCKETS

PART NUMBER	DR. SQUARE SIZE	SHAPE	HEAD SIZE	L	DS	00
9255	3/8"	I	E-10	1-1/4"	1/2"	11/16"
9256	3/8"	1	E-12	1-1/4"	5/8"	11/16"
9257	3/8"	П	E-14	1-1/4"	11/16"	11/16"
9258	3/8"	П	E-16	1-1/4"	3/4"	3/4"

REFERENCE DIAGRAMS





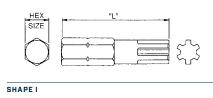
(U)

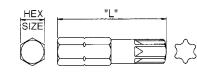
TORX® BITS

ART NUMBER	HEX SIZE	SHAPE	BIT SIZE	L
281	5/16"	I	6mm Ribe	1-1/4"
9282	5/16"	П	T-30	1-1/4"
9283	5/16"	II	T-40	1-1/4"
9284	5/16"	Ш	T-45	1-1/4"
9285	5/16"	П	T-47	1-1/4"
9286	5/16"	II	T-50	1-1/4"

REFERENCE DIAGRAMS

WRIGHTTOOL.COM





SHAPE II

7 PIECES- 3/8" DRIVE TORX[®] SET **SET NUMBER 9296**

9281	6mm Ribe
9282	Torx® T-30
9283	Torx® T-40
9284	Torx® T-45
9285	Torx® T-47
9286	Torx® T-50
9290	5/16" Hex x 3/8" Sq. Dr. Bit Holder









* * * * * MADE IN US/

 $\langle \rangle$



3/8" DRIVE TORX SOCKETS, HOLDER & BITS SET



3/8" SOCKETS, RATCHETS & ATTACHMENTS

11		

7 PIECES- 3/8" DRIVE TORX[®] SET **SET NUMBER 9296**

Skinpacked.



PART NUMBER	DESCRIPTION
1/4" DRIVE	
9250	E-6 Torx® Socket
9251	E-7 Torx® Socket
9252	E-8 Torx® Socket
3/8" DRIVE	
9255	E-10 Torx® Socket
9256	E-12 Torx® Socket
9257	E-14 Torx® Socket
9258	E-16 Torx® Socket











3/8" DRIVE TORX BIT HOLDERS, BITS & Holder & Bits Set

ס /סיי חםועב דחם אום חבום מעובר ייס / סיי

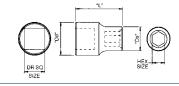
(U)





PART NUMBER	DR. SQUARE SIZE	SHAPE	HEAD SIZE	L	DS	00
9290	3/8" Dr. 5/16" Hex Bit Holder	I	5/16"	1-1/4"	9/16"	11/16"
9292	3/8" Dr. 7/16" Hex Bit Holder	I	7/16"	1-1/2"	7/8"	11/16"

REFERENCE DIAGRAM



SHAPE I



5/16" TORX[®] BITS FOR 3/8" DRIVE HOLDER

PART NUMBER	HEX SIZE	SHAPE	BIT SIZE	L
9281	5/16"		6mm Ribe	1-1/8"
9282	5/16"	II	T-30	1-1/8"
9283	5/16"	II	T-40	1-1/8"
9284	5/16"	II	T-45	1-1/8"
9285	5/16"	II	T-47	1-1/8"
9286	5/16"	II	T-50	1-1/8"

Refer to socket dimensional drawings on pages 178.



3/8" DRIVE TORX® BIT HOLDER SETS

PART NUMBER 9296

DESCRIPTION 3/8" Dr. Torx® Bit Set - 7 Pieces 9281, 9282, 9283, 9284, 9285, 9286 Torx® Bits, 9290 Bit Holder

3/8" SOCKETS, RATCHETS & ATTACHMENTS











27 PIECES-12 PT. STANDARD & DEEP SOCKET SET **SET NUMBER 427**



(12)

(12)

PART NUMBER	DESCRIPTION	
12 PT. STANDARD	SOCKETS	
4114	7/16"	
4116	1/2"	
4118	9/16"	
4120	5/8"	
4122	11/16"	
4124	3/4"	
4126	13/16"	
12 PT. DEEP SOCKI	ETS	
4616	1/2"	
4618	9/16"	
4620	5/8"	
4622	11/16"	
ATTACHMENTS		
4426	Ratchet	
4405	5" Extension	
4410	10" Extension	
4435	Flex Handle	

PART NUMBER	DESCRIPTION	
12 PT. STANDARD	SOCKETS	
4128	7/8"	
4130	15/16"	
4132	1"	
4134	1-1/16"	
4136	1-1/8"	
4140	1-1/4"	

12 PT. DEEP SOCKET	S
4624	3/4"
4626	13/16"
4628	7/8"
4630	15/16"
ATTACHMENTS	
4445	Speeder
4475	Universal
WT2100RD	Heavy-duty Box with Tray



25 PIECES-12 PT. STANDARD SOCKET SET **SET NUMBER 424**

PART NUMBER	DESCRIPTION
4112	3/8"
4114	7/16"
4116	1/2"
4118	9/16"
4119	19/32"
4120	5/8"
4121	21/32"
4122	11/16"
4124	3/4"
4125	25/32"
4126	13/16"
4128	7/8"
4130	15/16"

PART NUMBER	DESCRIPTION
4131	31/32"
4132	1"
4134	1-1/16"
4136	1-1/8"
4138	1-3/16"
4140	1-1/4"
4426	Ratchet, 10-1/2"
4402	2" Extension
4405	5" Extension
4410	10" Extension
4435	Flex Handle
4475	Universal
W418	Metal Box











24 PIECES—12 PT. STANDARD & DEEP SOCKET SET SET NUMBER 425

PART NUMBER	DESCRIPTION
12 PT. STANDARD	SOCKETS
4114	7/16"
4116	1/2"
4118	9/16"
4120	5/8"
4122	11/16"
4124	3/4"
4126	13/16"
12 PT. DEEP SOCK	ETS
4616	1/2"
4618	9/16"
4620	5/8"
4622	11/16"
ATTACHMENTS	
4426	Ratchet
4410	10" Extension

PART NUMBER	DESCRIPTION	
12 PT. STANDARD	SOCKETS	
4128	7/8"	
4130	15/16"	
4132	1"	
4134	1-1/16"	
4136	1-1/8"	
4140	1-1/4"	
12 PT. DEEP SOCKI	ETS	

12 PT. DEEP SOCKET	S
4624	3/4"
4626	13/16"
4628	7/8"
4630	15/16"
ATTACHMENTS	
4435	Flex Handle
WT1900RD	Tool Box with Tray



18 PIECES-6 PT. STANDARD SOCKET SET SET NUMBER 423

PART NUMBER	DESCRIPTION
4012	3/8"
4014	7/16"
4016	1/2"
4018	9/16"
4020	5/8"
4022	11/16"
4024	3/4"
4026	13/16"
4028	7/8"
4030	15/16"

DESCRIPTION PART NUMBER 1" 4032 4034 1-1/16" 4036 1-1/8" 4038 1-3/16" 4040 1-1/4" 4426 Ratchet, 10-1/2" 4405 5" Extension 4435 Flex Handle W417 Metal Box

18 PIECES-6 PT. STANDARD SOCKET SET Set number 423-MC

PART NUMBER	DESCRIPTION
4012	3/8"
4014	7/16"
4016	1/2"
4018	9/16"
4020	5/8"
4022	11/16"
4024	3/4"
4026	13/16"
4028	7/8"
4030	15/16"

PART NUMBER	DESCRIPTION
4032	1"
4034	1-1/16"
4036	1-1/8"
4038	1-3/16"
4040	1-1/4"
4426	Ratchet, 10-1/2"
4405	5" Extension
4435	Flex Handle
423-CASE	Blow Mold Case*

*Storage cases available for individual purchase.





WRIGHTTOOL.COM









(12)

6

6



100

19 PIECES-12 PT. STANDARD SOCKET SET **SET NUMBER 422**

PART NUMBER	DESCRIPTION	PART NUMBER	DESCRIPTION
4112	3/8"	4132	1"
4114	7/16"	4134	1-1/16"
4116	1/2"	4136	1-1/8"
4118	9/16"	4138	1-3/16"
4120	5/8"	4140	1-1/4"
4122	11/16"	4426	Ratchet
4124	3/4"	4405	5" Extension
4126	13/16"	4435	Flex Handle
4128	7/8"	4475	Universal
4130	15/16"	W417	Metal Box

15 PIECES-12 PT. STANDARD SOCKET SET **SET NUMBER 417**

PART NUMBER	DESCRIPTION	PART NUMBER	DESCRIPTION
4114	7/16"	4130	15/16"
4116	1/2"	4132	1"
4118	9/16"	4134	1-1/16"
4120	5/8"	4136	1-1/8"
4122	11/16"	4140	1-1/4"
4124	3/4"	4426	Ratchet
4126	13/16"	4405	5" Extension
4128	7/8"	W411	Metal Box

12 PIECES-12 PT. STANDARD SOCKET SET **SET NUMBER 418**

PART NUMBER	DESCRIPTION	
4114	7/16"	
4116	1/2"	
4118	9/16"	
4120	5/8"	
4122	11/16"	
4124	3/4"	
4126	13/16"	

DESCRIPTION PART NUMBER 4128 7/8" 4130 15/16" 4132 1" 4426 Ratchet 4405 5" Extension W411 Metal Box



(12)

* * * * * MADE IN US/

(12)















(IJ)

mmnnnnnnnnn

2222222222



(6)

 $\textcircled{\blue}{\blue}$

14 PIECES-6 PT. STANDARD SOCKET SET **SET NUMBER 419**

(U)

PART NUMBER	DESCRIPTION	PART NUMBER	DESCRIPTION
4014	7/16"	4030	15/16"
4016	1/2"	4032	1"
4018	9/16"	4034	1-1/16"
4020	5/8"	4036	1-1/8"
4022	11/16"	4038	1-3/16"
4024	3/4"	4040	1-1/4"
4026	13/16"	2-W010	Rails
4028	7/8"	W4	14 Clips

86 36 161 f nnnnn



13 PIECES-8 PT. STANDARD SOCKET SET SET NUMBER 450

DESCRIPTION

7/16'

1/2"

9/16"

5/8"

3/4"

7/8"

11/16'

13/16"

PART NUMBER

4314

4316

4318

4320

4322

4324

4326

4328

PART NUMBER	DESCRIPTION	
4330	15/16"	
4332	1"	
4334	1-1/16"	
4336	1-1/8"	
4340	1-1/4"	
2-W010	Rails	
W4	13 Clips	

14 PIECES-12 PT. STANDARD SOCKET SET **SET NUMBER 416**

ESCRIPTION		
	PART NUMBER	DESCRIPTION
/16"	4130	15/16"
/2"	4132	1"
/16"	4134	1-1/16"
/8"	4136	1-1/8"
1/16"	4138	1-3/16"
/4"	4140	1-1/4"
3/16"	2-W010	Rails
/8"	W4	14 Clips
1	/4" 3/16"	4140 8/16" 2-W010



1/2" SOCKETS, RATCHETS & ATTACHMENTS

















II PIECES-I2 PT. DEEP SOCKET SET SET NUMBER 402

PART NUMBER DESCRIPTION	PART NUMBER
4616 1/2"	4630
4618 9/16"	4632
4620 5/8"	4634
4622 11/16"	4636
4624 3/4"	W013
4626 13/16"	W4
4628 7/8"	





WRIGHTTOOL.COM

8 PIECES-12 PT. DEEP SOCKET SET **SET NUMBER 409**

PART NUMBER	DESCRIPTION	PART NUMBER	DESCRIPTION
4616	1/2"	4626	13/16"
4618	9/16"	4628	7/8"
4620	5/8"	4630	15/16"
4622	11/16"	W010	Rail
4624	3/4"	W4	8 Clips



8 PIECES-6 PT. DEEP SOCKET SET **SET NUMBER 410**

PART NUMBER	DESCRIPTION	PART NUMBER	DESCRIPTION
4516	1/2"	4526	13/16"
4518	9/16"	4528	7/8"
4520	5/8"	4530	15/16"
4522	11/16"	W010	Rail
4524	3/4"	W4	8 Clips





(12)

WARNING: WEAR SAFETY GOGGLES USER AND BYSTANDER











(12)

DESCRIPTION 15/16" 1" 1-1/16"

1-1/8" Rail 11 Clips





II PIECES-6 PT. DEEP SOCKET SET SET NUMBER 414

(IJ)

PART NUMBER	DESCRIPTION	PART NUMBER
4516	1/2"	4530
4518	9/16"	4532
4520	5/8"	4534
4522	11/16"	4536
4524	3/4"	W013
4526	13/16"	W4
4528	7/8"	



7 PIECES-HEX BIT SOCKET SET SET NUMBER 405

PART NUMBER	DESCRIPTION	PART NUMBER
4208	1/4"	4218
4210	5/16"	4220
4212	3/8"	W008
4214	7/16"	W4
4216	1/2"	

PART NUMBER	DESCRIPTION
4218	9/16"
4220	5/8"
W008	Rail
W4	7 Clips



WRIGHTTOOL.COM

7 PIECE–LONG LENGTH HEX BIT SOCKET SET **SET NUMBER 406**

PART NUMBER	DESCRIPTION	PART NUMBER
42L08	1/4"	42L18
42L10	5/16"	42L20
42L12	3/8"	W008
42L14	7/16"	W4
42L16	1/2"	

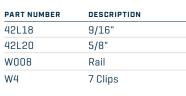




Photo represent depiction of flare nut crowfoot, actual set has 15 pieces

15 PIECES-FLARE NUT, 12 PT. CROWFOOT WRENCH SET SET NUMBER 703

PART NUMBER	DESCRIPTION
1080	1-1/8"
1081	1-3/16"
1082	1-1/4"
1083	1-5/16"
1084	1-3/8"
1085	1-7/16"
1086	1-1/2"
1087	1-9/16"
1088	1-5/8"

PART NUMBER	DESCRIPTION
1089	1-11/16"
1090	1-3/4"
1091	1-13/16"
1092	1-7/8"
1093	1-15/16"
1094	2"
2-W010	Rails
W4	15 Clips

(12)











DESCRIPTION 15/16" 1"

1-1/16" 1-1/8" Rail 11 Clips

* * * * * MADE IN US/

(6)



22 PIECES-12 PT. STANDARD METRIC SOCKET SET **SET NUMBER 472**

(U)



(12)

PART NUMBER	DESCRIPTION	PART NUMBER	DESCRIPTION
41-09mm	9mm	41-21mm	21mm
41-10mm	10mm	41-22mm	22mm
41-11mm	11mm	41-23mm	23mm
41-12mm	12mm	41-24mm	24mm
41-13mm	13mm	41-25mm	25mm
41-14mm	14mm	41-26mm	26mm
41-15mm	15mm	41-30mm	30mm
41-16mm	16mm	41-32mm	32mm
41-17mm	17mm	4426	Ratchet
41-18mm	18mm	4405	5" Extension
41-19mm	19mm	W418	Metal Box
41-20mm	20mm		



WRIGHTTOOL.COM

18 PIECES-12 PT. STANDARD METRIC SOCKET SET SET NUMBER 469

PART NUMBER	DESCRIPTION	PART NUMBER	DESCRIPTION	
41-12mm	12mm	41-22mm	22mm	
41-13mm	13mm	41-23mm	23mm	
41-14mm	14mm	41-24mm	24mm	
41-15mm	15mm	41-25mm	25mm	
41-16mm	16mm	41-26mm	26mm	
41-17mm	17mm	41-27mm	27mm	
41-18mm	18mm	41-30mm	30mm	
41-19mm	19mm	41-32mm	32mm	
41-20mm	20mm	2-W110	Rails	
41-21mm	21mm	W4	18 Clips	



10 PIECES-12 PT. DEEP METRIC SOCKET SET SET NUMBER 473

PART NUMBER	DESCRIPTION	PART NUMBER	DESCRIPTION
46-16mm	16mm	46-22mm	22mm
46-17mm	17mm	46-24mm	24mm
46-18mm	18mm	46-25mm	25mm
46-19mm	19mm	46-26mm	26mm
46-20mm	20mm	W113	Rail
46-21mm	21mm	W4	10 Clips



(12)











6 PIECES-HEX BIT SOCKET SET SET NUMBER 453

PART NUMBER	DESCRIPTION	PART NUMBER	DESCRIPTION	
42-06mm	6mm	42-14mm	14mm	
42-08mm	8mm	42-17mm	17mm	
42-10mm	10mm	W108	Rail	
42-12mm	12mm	W4	6 Clips	



6 PIECES-LONG LENGTH METRIC HEX BIT SOCKET SET SET NUMBER 454

PART NUMBER	DESCRIPTION	PARTN
42L-06mm	6mm	42L-14
42L-08mm	8mm	42L-1
42L-10mm	10mm	W108
42L-12mm	12mm	W4

PART NUMBER	DESCRIPTION	
42L-14mm	14mm	
42L-17mm	17mm	
W108	Rail	
W4	6 Clips	

MADE IN USA













27 PIECES-6-PT. STANDARD & DEEP IMPACT SOCKET SET (6) **SET NUMBER 40715-MC**

PART NUMBER	DESCRIPTION
6 PT. STANDARD S	OCKETS
4912	3/8"
4914	7/16"
4916	1/2"
4918	9/16"
4920	5/8"
4922	11/16"
4924	3/4"
6 PT. DEEP SOCKE	TS
4814	7/16"
4816	1/2"
4818	9/16"
4822	11/16"
4824	3/4"
4826	13/16"
ATTACHMENTS	
40715-CASE	Blow Mold Case*

U

PART NUMBER	DESCRIPTION
6 PT. STANDARD S	OCKETS
4926	13/16"
4928	7/8"
4930	15/16"
4932	1"
4934	1-1/16"
4936	1-1/8"
4940	1-1/4"
6 PT. DEEP SOCKE	TS
4830	15/16"
4832	1"
4834	1-1/16"
4836	1-1/8"
4840	1-1/4"

*Storage cases available for individual purchase.



30 PIECES-6-PT. DEEP SAE & METRIC IMPACT SOCKET SET 6 Set Number 40767-MC

PART NUMBER	DESCRIPTION
3 PT. DEEP SOCKETS	3
4912	3/8"
4914	7/16"
4916	1/2"
4918	9/16"
4920	5/8"
4922	11/16"
4924	3/4"
OPT. DEEP SOCKETS	3
49-10mm	10mm
49-11mm	11mm
49-12mm	12mm
49-13mm	13mm
49-14mm	14mm
19-15mm	15mm
49-16mm	16mm
49-17mm	17mm
TTACHMENTS	
10767-CASE	Blow Mold Case*

PART NUMBER	DESCRIPTION
6 PT. DEEP SOCKETS	
4926	13/16"
4928	7/8"
4930	15/16"
4932	1"
4934	1-1/16"
4936	1-1/8"
4940	1-1/4"
6 PT. DEEP SOCKETS	
49-18mm	18mm
49-19mm	19mm
49-20mm	20mm
49-21mm	21mm
49-22mm	22mm
49-23mm	23mm
49-24mm	24mm
49-27mm	27mm

*Storage cases available for individual purchase.













1/2" SOCKETS, RATCHETS & ATTACHMENTS



6 32 PIECES-6-PT. STANDARD & DEEP IMPACT SOCKET SET SET NUMBER 46667-MC

PART NUMBER	DESCRIPTION
6 PT. STANDARD SI	DCKETS
48-10mm	10mm
48-11mm	11mm
48-12mm	12mm
48-13mm	13mm
48-14mm	14mm
48-15mm	15mm
48-16mm	16mm
48-17mm	17mm
6 PT. DEEP SOCKET	S
49-10mm	10mm
49-11mm	11mm
49-12mm	12mm
49-13mm	13mm
49-14mm	14mm
49-15mm	15mm
49-16mm	16mm
49-17mm	17mm
ATTACHMENTS	
46667-CASE	Blow Mold Case *

(IJ)

PART NUMBER	DESCRIPTION
6 PT. STANDARD SOC	KETS
48-18mm	18mm
48-19mm	19mm
48-20mm	20mm
48-21mm	21mm
48-22mm	22mm
48-23mm	23mm
48-24mm	24mm
48-27mm	27mm
6 PT. DEEP SOCKETS	
49-18mm	18mm
49-19mm	19mm
49-20mm	20mm
49-21mm	21mm
49-22mm	22mm
49-23mm	23mm
49-24mm	24mm
49-27mm	27mm

*Storage cases available for individual purchase.











7 PIECES-6 PT. STANDARD IMPACT SOCKET SET **SET NUMBER 408**

(U)

PART NUMBER	DESCRIPTION	PART NUMBER	DESCRIPTION	
4814	7/16"	4824	3/4"	
4816	1/2"	4826	13/16"	
4818	9/16"	W008	Rail	
4820	5/8"	W4	7 Clips	
4822	11/16"			



II PIECES-6 PT. STANDARD IMPACT SOCKET SET **SET NUMBER 4II**

PART NUMBER	DESCRIPTION	PART NUMBER	DESCRIPTION
4814	7/16"	4828	7/8"
4816	1/2"	4830	15/16"
4818	9/16"	4832	1"
4820	5/8"	4834	1-1/16"
4822	11/16"	W013	Rail
4824	3/4"	W4	11 Clips
4826	13/16"		

13 PIECES-6 PT. STANDARD IMPACT SOCKET SET SET NUMBER 415

PART NUMBER	DESCRIPTION	PART NUMBER	DESCRIPTION
4814	7/16"	4830	15/16"
4816	1/2"	4832	1"
4818	9/16"	4834	1-1/16"
4820	5/8"	4836	1-1/8"
4822	11/16"	4840	1-1/4"
4824	3/4"	2-W010	Rails
4826	13/16"	W4	13 Clips
4828	7/8"		









(6)

6

(6)











6



1 100

14 PIECES-6 PT. DEEP IMPACT SOCKET SET **SET NUMBER 407**

(IJ)

PART NUMBER	DESCRIPTION	PART NUMBER	DESCRIPTION
4912	3/8"	4928	7/8"
4914	7/16"	4930	15/16"
4916	1/2"	4932	1"
4918	9/16"	4934	1-1/16"
4920	5/8"	4936	1-1/8"
4922	11/16"	4940	1-1/4"
4924	3/4"	2-W010	Rails
4926	13/16"	W4	14 Clips

II PIECES-6 PT. DEEP IMPACT SOCKET SET SET NUMBER 412

PART NUMBER	DESCRIPTION	PART NUMBER	DESCRIPTION
4912	3/8"	4926	13/16"
4914	7/16"	4928	7/8"
4916	1/2"	4930	15/16"
4918	9/16"	4932	1"
4920	5/8"	W013	Rail
4922	11/16"	W4	11 Clips
4924	3/4"		



PART NUMBER	DESCRIPTION	PART NUMBER	DESCRIPTION
42808	1/4"	42B18	9/16"
42B10	5/16"	42B20	5/8"
42B12	3/8"	W008	Rail
42B14	7/16"	W4	7 Clips
42B16	1/2"		



WRIGHTTOOL.COM

WARNING: WEAR SAFETY GOGGLES USER AND BYSTANDER







6

(IJ)





16 PIECES-6 PT. STANDARD METRIC IMPACT SOCKET SET SET NUMBER 466

ART NUMBER	DESCRIPTION	PART NUMBER	DESCRIPTION
18-10mm	10mm	48-19mm	19mm
48-11mm	11mm	48-20mm	20mm
48-12mm	12mm	48-21mm	21mm
48-13mm	13mm	48-22mm	22mm
48-14mm	14mm	48-23mm	23mm
48-15mm	15mm	48-24mm	24mm
48-16mm	16mm	48-27mm	27mm
48-17mm	17mm	2-W110	Rails
48-18mm	18mm	W4	16 Clips





WRIGHTTOOL.COM

(6) 12 PIECES-6 PT. STANDARD METRIC IMPACT SOCKET SET **SET NUMBER 460**

PART NUMBER	DESCRIPTION	PART NUMBER	DESCRIPTION
48-10mm	10mm	48-17mm	17mm
48-11mm	11mm	48-18mm	18mm
48-12mm	12mm	48-19mm	19mm
48-13mm	13mm	48-20mm	20mm
48-14mm	14mm	48-21mm	21mm
48-15mm	15mm	W113	Rail
48-16mm	16mm	W4	12 Clips

16 PIECES-6 PT. DEEP METRIC IMPACT SOCKET SET SET NUMBER 467

PART NUMBER	DESCRIPTION	PART NUMBER	DESCRIPTION
49-10mm	10mm	49-19mm	19mm
49-11mm	11mm	49-20mm	20mm
49-12mm	12mm	49-21mm	21mm
49-13mm	13mm	49-22mm	22mm
49-14mm	14mm	49-23mm	23mm
49-15mm	15mm	49-24mm	24mm
49-16mm	16mm	49-27mm	27mm
49-17mm	17mm	2-W110	Rails
49-18mm	18mm	W4	16 Clips



**** MADE IN USA

(6)













12 PIECES-6 PT. DEEP METRIC IMPACT SOCKET SET SET NUMBER 461

(IJ)

PART NUMBER	DESCRIPTION	PART NUMBER	DESCRIPTION	
49-10mm	10mm	49-17mm	17mm	
49-11mm	11mm	49-18mm	18mm	
49-12mm	12mm	49-19mm	19mm	
49-13mm	13mm	49-20mm	20mm	
49-14mm	14mm	49-21mm	21mm	
49-15mm	15mm	W113	Rail	
49-16mm	16mm	W4	12 Clips	





6 PIECES-METRIC IMPACT HEX BIT SOCKET SET SET NUMBER 455

PART NUMBER	DESCRIPTION	PART NUM
42B-06MM	6mm	42B-14N
42B-08MM	8mm	42B-17N
42B-10MM	10mm	W108
42B-12MM	12mm	W4

PART NUMBER	DESCRIPTION
42B-14MM	14mm
42B-17MM	17mm
W108	Rail
W4	6 Clips

MADE IN US/

(6)



5 PIECE ADAPTOR SET SET NUMBER 9501

PART NUMBER	DESCRIPTION
2453	1/4" Drive Adaptor 1/4" F x 3/8" M
3452	3/8" Drive Adaptor 3/8" F x 1/4" M
3454	3/8" Drive Adaptor 3/8" F x 1/2" M
4453	1/2" Drive Adaptor 1/2" F x 3/8" M
4902	1/2" Drive Impact Adaptor 1/2" F x 3/4" M (Ball Lock)
W010	Rail
W2	1 Clip
W3	2 Clips
W4	2 Clips

Guarantee does not apply.



4 PIECE ADAPTOR SET SET NUMBER 9500

PART NUMBER	DESCRIPTION
3899	3/8" Drive Impact Adaptor 3/8" F x 1/2" M (Ball Lock)
4900	1/2" Drive Impact Adaptor 1/2" F x 3/8" M (Ball Lock)
4902	1/2" Drive Impact Adaptor 1/2" F x 3/4" M (Ball Lock)
6900	3/4" Drive Impact Adaptor 3/4" F x 1/2" M (Ball Lock)
Cardboard Box	

Guarantee does not apply.









I/2" DRIVE RATCHETS





WRIGHTTOOL.COM

ROUND HEAD RATCHETS

(IJ

Wright Tool 1/2" drive drop-forged ratchets are the workhorses of the industry. Compact round and pear shaped heads, short handle arc swings, easily changed kits, choice of handle style and problem solving designs. The ratchets are engineered to balance within normal range of sockets to minimize the "nose heavy feeling." Round-head ratchets are 45 tooth design. Single pawl delivers 8[°] arc, double pawl gives 90 tooth action or 4[°] of arc.

PART NUMBER	DESCRIPTION	OVERALL Length	SWING ARC	NUMBER OF TEETH	HEAD Diameter	RENEWAL KIT NUMBER
4400	Nitrile Comfort Grip-Double Pawl	10-1/2"	1-1/4"	45	1-5/8"	4491
4401	Short Nitrile Comfort Grip- Double Pawl	8-3/8"	1-1/4"	45	1-5/8"	4491
4425	Long Knurled Grip- Double Pawl	15"	2"	45	1-5/8"	4491
4426	Knurled Grip- Double Pawl	10-1/4"	1-1/4"	45	1-5/8"	4491
4427	Flex Head Knurled Grip-Double Pawl	12-1/4"	1-1/4"	45	1-5/8"	4491
4428	Construction Spud Ratchet, Black, 1/2" Sq. Drive Heavy-duty Round Head-Double Pawl	15"	2"	45	1-5/8"	34491
4430	Flex Head Knurled Grip-Double Pawl	18"	2-1/4"	45	1-5/8"	4491
4433	Knurled Handle, Raised Cap, Lineman's Ratchet– Double Pawl	10-1/4"	1-1/4"	45	1-5/8"	4432
4490	Contour Grip- Double Pawl	11"	1-1/4"	45	1-5/8"	4491
4494	Long Contour Grip-Double Pawl	15"	2"	45	1-5/8"	4491
34426	Knurled Handle, Black-Double Pawl	10-1/4"	1-1/4"	45	1-5/8"	34491

Meets or exceeds ASME B107.110.

Seven Place Indexing Flex Head—4427, 4430









1/2" DRIVE RATCHETS & RENEWAL KITS





PEAR SHAPED RATCHETS

Wright Tool 1/2" drive drop-forged ratchets are the workhorses of the industry. Compact round and pear shaped heads, short handle arc swings, easily changed kits, choice of handle style and problem solving designs. The ratchets are engineered to balance within normal range of sockets to minimize the "nose heavy feeling." Pear shaped ratchets are so compact they are the same head size as most 3/8" drive ratchets.

PART NUMBER	DESCRIPTION	OVERALL Length	SWING ARC	NUMBER OF TEETH	HEAD DIAMETER	RENEWAL KIT NUMBER
4480*	Open Head, Pear Shape-Single Pawl	10-1/2"	3-1/4"	30	1-5/16"	4481
4482*	Pear Head, Contour Handle Scaffold Wrench, Soft Face Hammer head/special 7/8" socket-Single Pawl	10-1/2"	3-1/4"	30	1-5/16"	N/A
4488*	WrightGrip® SB Scaffold Ratchet	10-1/2"	3-1/4"	30	1-5/16"	N/A

Meets or exceeds ASME B107.110. *These units are strong and versatile enough to be used as a scaffold hammer. They are highly favored in high dirt situations because they are so easily cleaned. See page 200 for alternate deep socket for 4482 and 4488.



RENEWAL KITS & REPLACEMENT PARTS

One piece, foolproof. Just drop into place. Extends life of ratchet. On-the-spot purchase eliminates waiting for repair.

PART NUMBER	DESCRIPTION
4432	For 4433 Ratchet (Double Pawl)
4481	For 4480 Ratchet (Single Pawl)
4491	For 4400, 4401, 4425, 4426, 4427, 4430, 4490, 4494 Ratchets (Double Pawl)
34491	For 34426, 4428 Ratchet, Black (Double Pawl)
9039	Replacement Tip for 4482 Scaffold Ratchet

Note: When cleaning your ratchet lubricate with light oil only.



WRIGHTTOOL.COM



WARNING: WEAR SAFETY GOGGLES USER AND BYSTANDER







1/2" DRIVE HANDLES





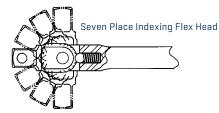
FLEX HANDLES

IJ

Steel pin and tension washer construction for extra strength. No binding or locked joints.

PART NUMBER	DESCRIPTION	OVERALL LENGTH
4434	Knurled Steel Handle	24"
4435	Knurled Steel Handle	18"
4437	Knurled Steel Handle	10-5/8"
4438	Nitrile Handle	18"
4439	Contour Handle	16-9/16"
34435	Black Knurled Steel Handle	18"

Meets or exceeds ASME B107.110. With swivel blocks at both ends, our Twin Flex wrench handle accommodates two different sizes of types of attachments. This makes it easy to customize for special situations that require more than one tool. Adding various combinations of sockets or crowfoot wrench ends lets you use the Twin Flex as a flare nut wrench, breaker bar, crank or speed handle.







SLIDING T

Head held in place by friction ball so it can slide to ends of bar with no overhang. Works in tighter places.

PART NUMBER	DESCRIPTION
4443	10-11/16"

Meets or exceeds ASME B107.110.

SPEEDER

PART NUMBER	DESCRIPTION
4445L	Speeder 19" long

Meets or exceeds ASME B107.110.











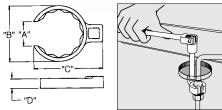


1/2" DRIVE ATTACHMENTS



(12)





PART NUMBER	NOM. SIZE	A WIDTH OF SLOT	B DIAMETER OF HEAD	C Length	D WIDTH OF HEAD
1080	1-1/8"	27/32"	1-5/8"	25/16"	7/8"
1081	1-3/16"	29/32"	1-11/16"	2-3/8"	7/8"
1082	1-1/4"	15/16"	1-25/32"	2-3/8"	7/8"
1083	1-5/16"	31/32"	1-27/32"	2-1/2"	7/8"
1084	1-3/8"	1-1/16"	1-15/16"	2-9/16"	15/16"
1085	1-7/16"	1-1/16"	2"	2-5/8"	15/16"
1086	1-1/2"	1-1/8"	2-1/16"	2-11/16"	15/16"
1087	1-9/16"	1-5/32"	2-5/32"	2-3/4"	15/16"
1088	1-5/8"	1-7/32"	2-7/32"	2-3/4"	15/16"
1089	1-11/16"	1-5/16"	2-5/16"	2-7/8"	1"
1090	1-3/4"	1-5/16"	2-3/8"	2-15/16"	1"
1091	1-13/16"	1-11/32"	2-15/32"	3"	1"
1092	1-7/8"	1-3/8"	2-9/16"	3-1/8"	1-1/16"
1093	1-15/16"	1-7/16"	2-5/8"	3-1/4"	1-1/16
1094	2"	1-9/16"	2-23/32"	3-1/4"	1-1/16"

Meets or exceeds ASME B107.100.

(U)

CROWFOOT WRENCHES-FLARE NUT 12 PT.

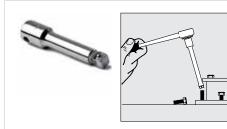


WRIGHTTOOL.COM

EXTENSIONS

PART NUMBER	DESCRIPTION
4402	2"
4405	5"
4410	10"
4420	20"

Meets or exceeds ASME B107.110.



WOBBLE EXTENSIONS

PART NUMBER	DESCRIPTION
4409	2"

Meets or exceeds ASME B107.110.









I/2" DRIVE ATTACHMENTS



2" BLACK EXTENSION

PART NUMBER	DESCRIPTION
34402	2" Black Extension

Meets or exceeds ASME B107.110.



I/2" DRIVE 6 PT. 7/8" DEEP SOCKET

Alternate socket for scaffolding wrenches 4482 & 4488.

PART NUMBER DESCRIPTION

4528D 1/2" Drive 6 Pt. 7/8" Deep Socket

Meets or exceeds ASME B107.110.



ADAPTOR

For interchanges of sockets and attachments from one drive size to another.

PART NUMBER	DESCRIPTION	LENGTH
4453	1/2" F x 3/8" M	1-1/2"

Meets or exceeds ASME B107.110. Guarantee does not apply.



WRIGHTTOOL.COM

LOCKING ADAPTOR

PART NUMBER

IMBER DESCRIPTION Set Screw - Locking Adaptor 1/2" F x 1/2" M

Meets or exceeds ASME B107.110.



UNIVERSAL

Built-in spring tension for easy application to the nut. No binding or locked joints. No sharp corners.

PART NUMBER DESCRIPTION

4475 Universal

Meets or exceeds ASME B107.110











1/2" DRIVE IMPACT ATTACHMENTS





IMPACT UNIVERSAL JOINT

DESCRIPTION

Universal (Pin Lock)

Ū

PART NUMBER 4800

OVERALL LENGTH 2-11/16"

Meets or exceeds ASME B107.110.

POWER ADAPTOR

PART NUMBER	DESCRIPTION	LENGTH
4422	7/16" Hex M x 1/2" Sq./ Pin Lock	2-1/8"

Meets or exceeds ASME B107.110.



IMPACT ADAPTORS

PART NUMBER	DESCRIPTION	LENGTH	
4900	1/2" F x 3/8" M (Ball Lock)	1-1/2"	
4902	1/2" F x 3/4" M (Ball Lock)	2"	

Meets or exceeds ASME B107.110. Guarantee does not apply.



IMPACT EXTENSIONS

PART NUMBER	DESCRIPTION
4903	2" Pin Lock
4905	5" Ball Lock
4909	10" Pin Lock
4910*	24" Ball Lock (1/2" F x 3/8" M) Special Applications
49E18	18" Pin Lock
49E24	24" Pin Lock

*4910 - Commonly called Transmission Extension. Meets or exceeds ASME B107.110.















ART NUMBER	NOM. SIZE	SHAPE	L	DS	00	BD
4012	3/8"	I.	1-1/2"	39/64"	7/8"	5/32"
4014	7/16"	I.	1-1/2"	43/64"	7/8"	7/32"
4016	1/2"	I.	1-1/2"	47/64"	7/8"	7/64"
4018	9/16"	I.	1-1/2"	13/16"	7/8"	21/64"
4020	5/8"	П	1-1/2"	7/8"	7/8"	21/64"
4022	11/16"	П	1-1/2"	63/64"	63/64"	49/64"
4024	3/4"	П	1-1/2"	1-1/16"	1-1/16"	3/4"
4026	13/16"	П	1-9/16"	1-1/8"	1-1/8"	13/16"
4028	7/8"	П	1-5/8"	1-3/16"	1-3/16"	55/64"
4030	15/16"	П	1-5/8"	1-9/32"	1-9/32"	27/32"
4032	1"	П	1-11/16"	1-23/64"	1-23/64"	7/8"
4034	1-1/16"	III	1-3/4"	1-7/16"	1-7/64"	29/32"
4036	1-1/8"	III	1-13/16"	1-1/2"	1-7/64"	15/16"
4038	1-3/16"	III	1-7/8"	1-19/32"	1-7/64"	63/64"
4040	1-1/4"	III	1-59/64"	1-21/32"	1-7/64"	1"
4042	1-5/16"	III	1-61/64"	1-13/16"	1-7/64"	1-1/64"
4044	1-3/8"	III	2"	1-7/8"	1-1/4"	1-3/64"
4046	1-7/16"	III	2-1/16"	1-61/64"	1-1/4"	1-3/32"
4048	1-1/2"	111	2-1/8"	2-1/64"	1-1/4"	1-1/8"

(IJ

Meets or exceeds ASME B107.110. Refer to reference diagrams on page 203.



WARNING: WEAR SAFETY GOGGLES USER AND BYSTANDER

STOP

PART NUMBER	NOM. SIZE	SHAPE	L	DS	00	BD
4512	3/8"	I.	3-3/64"	39/64"	13/16"	5/32"
4514	7/16"	I.	3-3/64"	11/16"	13/16"	7/32"
4516	1/2"	1	3-3/64"	47/64"	7/8"	17/64"
4518	9/16"	I	3-3/64"	13/16"	7/8"	21/64"
4520	5/8"	I.	3-3/64"	7/8"	-	3/8"
4522	11/16"	П	3-3/64"	63/64"	63/64"	2-11/32"
4524	3/4"	П	3-3/64"	1-1/16"	1-1/16"	2-21/64"
4526	13/16"	П	3-3/64"	1-1/8"	1-1/8"	2-19/64"
4528	7/8"	П	3-3/64"	1-3/16"	1-3/16"	2-9/32"
4530	15/16"	П	3-3/64"	1-9/32"	1-9/32"	2-17/64"
4532	1"	III	3-3/64"	1-23/64"	1-23/64"	2-1/4"
4534	1-1/16"	III	3-3/64"	1-7/16"	1-7/64"	2-13/64"
4536	1-1/8"	III	3-3/64"	1-1/2"	1-7/64"	2-11/64"
4540	1-1/4"	III	3-3/64"	1-21/32"	1-7/64"	2-1/8"
4542	1-5/16"	III	3-3/64"	1-13/16"	1-7/64"	2-7/64"
4544	1-3/8"	III	3-3/64"	1-7/8"	1-1/4"	2-3/32"
4546	1-7/16"	III	3-3/64"	1-61/64"	1-1/4"	2-1/16"
4548	1-1/2"	111	3-3/64"	2-1/64"	1-1/4"	2-3/64"

Meets or exceeds ASME B107.110. Refer to reference diagrams on page 203.



WRIGHTTOOL.COM





WARNING: TOOL SAFETY INFO READ PAGES 376-379











6 PT. SPARK PLUG HOLDING SOCKETS

PART NUMBER	NDM. SIZE	SHAPE	L	DS	00	BD
4590	5/8" Spark Plug Holding	Ш	2-1/2"	7/8"	-	3/16"
4596	13/16" Spark Plug Holding	Ш	2-5/8"	1-1/16"	7/8" hex	1/4"
4598	7/8" Spark Plug Holding	Ш	2-5/8"	1-3/16"	7/8" hex	5/32"

Meets or exceeds ASME B107.110.

8 PT. STANDARD SOCKETS

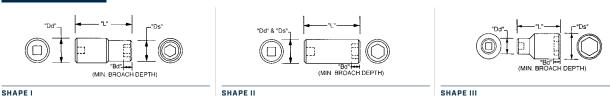


WRIGHTTOOL.COM

PART NUMBER	NOM. SIZE	SHAPE	L	DS	00	BD		
4312	3/8"	I.	1-7/16"	47/64"	13/16"	5/32"		
4314	7/16"	П	1-7/16"	13/16"	13/16"	7/32"		
4316	1/2"	I	1-7/16"	7/8"	7/8"	17/64"		
4318	9/16"	П	1-7/16"	31/32"	31/32"	47/64"		
4320	5/8"	П	1-7/16"	1-1/16"	1-1/16"	23/32"		
4322	11/16"	I	1-7/16"	1-3/16"	1-3/16"	11/16"		
4324	3/4"	П	1-15/32"	1-1/4"	1-1/4"	11/16"		
4326	13/16"	П	1-9/16"	1-5/16"	1-5/16"	49/64"		
4328	7/8"	Ш	1-3/4"	1-13/32"	1-7/64"	7/8"		
4330	15/16"	Ш	1-7/8"	1-37/64"	1-7/64"	31/32"		
4332	1"	Ш	1-15/16"	1-11/16"	1-7/64"	1"		
4334	1-1/16"	Ш	1-15/16"	1-3/4"	1-7/64"	63/64"		
4336	1-1/8"	Ш	2"	1-53/64"	1-1/4"	1-1/64"		
4340	1-1/4"	Ш	2-1/8"	1-61/64"	1-1/4"	1-3/32"		

Meets or exceeds ASME B107.110.















(8)



PART NUMBER	NOM. SIZE	SHAPE	L	DS	00	BD
4112	3/8"	I	1-1/2"	39/64"	7/8"	5/32"
4114	7/16"	l.	1-1/2"	43/64"	7/8"	7/32"
4116	1/2"	I	1-1/2"	47/64"	7/8"	17/64"
4118	9/16"	I.	1-1/2"	13/16"	7/8"	21/64"
4119	19/32"	П	1-1/2"	55/64"	55/64"	23/64"
4120	5/8"	П	1-1/2"	7/8"	7/8"	3/8"
4121	21/32"	П	1-1/2"	15/16"	15/16"	3/8"
4122	11/16"	П	1-1/2"	63/64"	63/64"	49/64"
4124	3/4"	П	1-1/2"	1-1/16"	1-1/16"	3/4"
4125	25/32"	П	1-1/2"	1-7/64"	1-7/64"	49/64"
4126	13/16"	П	1-9/16"	1-1/8"	1-1/8"	13/16"
4128	7/8"	П	1-5/8"	1-3/16"	1-3/16"	55/64"
4129	29/32"	П	1-5/8"	1-7/32"	1-7/32"	27/32"
4130	15/16"	П	1-5/8"	1-9/32"	1-9/32"	27/32"
4131	31/32"	П	1-21/32"	1-19/64"	1-19/64"	55/64"
4132	1"	П	1-21/32"	1-23/64"	1-23/64"	27/32"
4134	1-1/16"	III	1-3/4"	1-7/16"	1-7/64"	29/32"
4136	1-1/8"	III	1-13/16"	1-1/2"	1-7/64"	15/16"
4138	1-3/16"	III	1-7/8"	1-19/32"	1-7/64"	63/64"
4140	1-1/4"	III	1-59/64"	1-21/32"	1-7/64"	1"
4142	1-5/16"	III	1-31/32"	1-13/16"	1-7/64"	1-1/64"
4144	1-3/8"	III	2"	1-7/8"	1-1/4"	1-3/64"
4146	1-7/16"	Ш	2-1/16"	1-61/64"	1-1/4"	1-3/32"
4148	1-1/2"	111	2-1/8"	2"	1-1/4"	1-1/8"

Meets or exceeds ASME B107.110. Refer to reference diagrams on page 205.

(U)





WRIGHTTOOL.COM







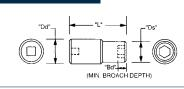




1-10mm 10mm 1 38.10 15.45 20.64 5.95 1-11mm 11mm 1 38.10 17.40 20.64 7.14 1-12mm 12mm 1 38.10 18.16 20.64 7.94 1-11mm 12mm 1 38.10 19.05 20.64 7.94 1-13mm 13mm 1 38.10 19.05 20.64 7.94 1-14mm 14mm 1 38.10 20.45 21.97 8.73 1-15mm 15mm 11 38.10 21.72 21.72 8.73 1-16mm 16mm 11 38.10 23.10 23.10 9.53 1-17mm 17mm 11 38.10 24.30 24.30 19.02 1-18mm 18mm 11 38.10 26.99 26.99 18.69 1-20mm 20mm 11 38.10 27.78 27.78 19.60 1-21mm 21mm 13 39.69 28.97 28.97 20.87 1-22mm 22mm 11 41.28	PART NUMBER	NOM. SIZE	SHAPE	L	DS	00	BD
1-11mm 11mm 1 38.10 17.40 20.64 7.14 1-12mm 12mm 1 38.10 18.16 20.64 7.94 1-13mm 13mm 1 38.10 19.05 20.64 7.94 1-13mm 13mm 1 38.10 19.05 20.64 7.94 1-14mm 14mm 1 38.10 20.45 21.97 8.73 1-15mm 15mm 11 38.10 21.72 21.72 8.73 1-16mm 16mm 11 38.10 23.10 23.10 9.53 1-17mm 17mm 18 38.10 24.30 24.30 19.02 1-18mm 18mm 11 38.10 25.40 25.40 19.05 1-20mm 20mm 11 38.10 26.99 26.99 18.69 1-20mm 20mm 11 39.69 28.97 28.97 20.87 1-22mm 21mm 11 41.28 30.18 30.18 22.11 1-23mm 23mm 11 41.28	41-09mm	9mm	1	38.10	14.99	20.64	5.55
1-12mm 12mm 1 38.10 18.16 20.64 7.94 1-13mm 13mm 1 38.10 19.05 20.64 7.94 1-14mm 14mm 1 38.10 20.45 21.97 8.73 1-14mm 14mm 1 38.10 21.72 21.72 8.73 1-15mm 15mm II 38.10 23.10 23.10 9.53 1-16mm 16mm II 38.10 24.30 24.30 19.02 1-17mm 17mm II 38.10 26.99 26.99 18.69 1-20mm 19mm II 38.10 27.78 27.78 19.60 1-21mm 19mm II 38.10 27.78 27.78 19.60 1-21mm 21mm II 39.69 28.97 28.97 20.87 1-22mm 22mm II 41.28 30.18 30.18 22.11 1-23mm 23mm II 41.28 33.34 33.34 22.71 1-24mm 24mm II 42.86 <td>41-10mm</td> <td>10mm</td> <td>1</td> <td>38.10</td> <td>15.45</td> <td>20.64</td> <td>5.95</td>	41-10mm	10mm	1	38.10	15.45	20.64	5.95
1-13mm 13mm 1 38.10 19.05 20.64 7.94 1-14mm 14mm 1 38.10 20.45 21.97 8.73 1-14mm 14mm 1 38.10 20.45 21.97 8.73 1-15mm 15mm II 38.10 21.72 21.72 8.73 1-16mm 16mm II 38.10 23.10 9.53 1-17mm 17mm II 38.10 24.30 24.30 19.02 1-18mm 18mm II 38.10 25.40 25.40 19.05 1-19mm 19mm II 38.10 26.99 26.99 18.69 1-20mm 20mm II 38.10 27.78 27.78 19.60 1-21mm 21mm II 39.69 28.97 28.97 20.87 1-22mm 22mm II 41.28 31.17 31.17 21.77 1-22mm 23mm II 41.28 33.34 32.69 21.44 1-25mm 25mm II 42.86 33.34 </td <td>41-11mm</td> <td>11mm</td> <td>1</td> <td>38.10</td> <td>17.40</td> <td>20.64</td> <td>7.14</td>	41-11mm	11mm	1	38.10	17.40	20.64	7.14
1-14mm 14mm 1 38.10 20.45 21.97 8.73 1-15mm 15mm 11 38.10 21.72 21.72 8.73 1-15mm 16mm 11 38.10 23.10 23.10 9.53 1-16mm 16mm 11 38.10 24.30 24.30 19.02 1-17mm 17mm 17mm 188.10 24.30 24.30 19.02 1-18mm 18mm 11 38.10 25.40 25.40 19.05 1-19mm 19mm 11 38.10 26.99 26.99 18.69 1-20mm 20mm 11 38.10 27.78 27.78 19.60 1-21mm 21mm 11 39.69 28.97 28.97 20.87 1-22mm 22mm 11 41.28 30.18 30.18 22.11 1-23mm 23mm 11 41.28 33.34 33.34 22.71 1-24mm 24mm 11 42.86 33.34 33.34 22.11 1-25mm 25mm 11	41-12mm	12mm	1	38.10	18.16	20.64	7.94
1-15mm15mmII38.1021.7221.728.731-16mm16mmII38.1023.1023.109.531-17mm17mmII38.1024.3024.3019.021-18mm18mmII38.1025.4025.4019.051-19mm19mmII38.1026.9926.9918.691-20mm20mmII38.1027.7827.7819.601-21mm21mmII39.6928.9728.9720.871-22mm22mmII41.2830.1830.1822.111-22mm23mmII41.2831.1731.1721.771-24mm24mmII42.8633.3433.3422.711-25mm25mmII44.4534.9328.1023.311-27mm27mmIII44.4536.5328.1022.981-28mm26mmIII46.0436.7328.1023.891-29mm29mmIII46.0438.1028.1023.891-30mm30mmIII47.6340.4628.1025.161-32mm32mmIII48.8142.0728.1025.68	41-13mm	13mm	1	38.10	19.05	20.64	7.94
1-16mm 16mm II 38.10 23.10 23.10 9.53 1-17mm 17mm II 38.10 24.30 24.30 19.02 1-18mm 18mm II 38.10 24.30 24.30 19.02 1-18mm 18mm II 38.10 25.40 25.40 19.05 1-19mm 19mm II 38.10 26.99 26.99 18.69 1-20mm 20mm II 38.10 27.78 27.78 19.60 1-21mm 21mm II 39.69 28.97 28.97 20.87 1-22mm 22mm II 41.28 30.18 30.18 22.11 1-23mm 23mm II 41.28 31.17 31.17 21.77 1-24mm 24mm II 42.86 33.34 33.34 22.11 1-25mm 25mm II 42.86 33.34 33.34 22.71 1-26mm 26mm III 44.45 34.93 28.10 23.98 1-27mm 27mm III <t< td=""><td>41-14mm</td><td>14mm</td><td>I.</td><td>38.10</td><td>20.45</td><td>21.97</td><td>8.73</td></t<>	41-14mm	14mm	I.	38.10	20.45	21.97	8.73
1-17mm 17mm II 38.10 24.30 24.30 19.02 1-18mm 18mm II 38.10 25.40 25.40 19.05 1-19mm 19mm II 38.10 26.99 26.99 18.69 1-20mm 20mm II 38.10 26.99 26.99 18.69 1-20mm 20mm II 38.10 27.78 27.78 19.60 1-21mm 21mm II 39.69 28.97 28.97 20.87 1-22mm 22mm II 41.28 30.18 30.18 22.11 1-23mm 23mm II 41.28 31.17 31.17 21.77 1-24mm 24mm II 42.86 33.34 33.34 22.11 1-25mm 25mm II 42.86 33.34 33.34 22.71 1-26mm 26mm III 44.45 34.93 28.10 23.31 1-27mm 27mm III 46.04 36.73 28.10 24.22 1-28mm 28mm III	41-15mm	15mm	П	38.10	21.72	21.72	8.73
1-18mm 18mm II 38.10 25.40 25.40 19.05 1-19mm 19mm II 38.10 26.99 26.99 18.69 1-20mm 20mm II 38.10 27.78 27.78 19.60 1-21mm 21mm II 39.69 28.97 28.97 20.87 1-22mm 22mm II 41.28 30.18 30.18 22.11 1-23mm 23mm II 41.28 31.17 31.17 21.77 1-24mm 24mm II 41.28 32.69 32.69 21.44 1-25mm 25mm II 42.86 33.34 33.34 22.71 1-26mm 26mm III 44.45 34.93 28.10 23.31 1-27mm 27mm III 44.45 36.53 28.10 22.98 1-28mm 28mm III 46.04 36.73 28.10 24.22 1-29mm 29mm III 46.04 38.10 28.10 23.89 1-30mm 30mm III	41-16mm	16mm	П	38.10	23.10	23.10	9.53
1-19mm19mmII38.1026.9926.9918.691-20mm20mmII38.1027.7827.7819.601-21mm21mmII39.6928.9728.9720.871-22mm22mmII41.2830.1830.1822.111-23mm23mmII41.2831.1731.1721.771-24mm24mmII41.2832.6932.6921.441-25mm25mmII42.8633.3433.3422.711-26mm26mmIII44.4534.9328.1023.311-27mm27mmIII44.4536.5328.1022.981-28mm28mmIII46.0436.7328.1024.221-29mm29mmIII46.0438.1028.1023.891-30mm30mmIII47.6340.4628.1025.161-32mm32mmIII48.8142.0728.1025.68	41-17mm	17mm	П	38.10	24.30	24.30	19.02
1-20mm 20mm II 38.10 27.78 27.78 19.60 1-21mm 21mm II 39.69 28.97 28.97 20.87 1-22mm 22mm II 41.28 30.18 30.18 22.11 1-23mm 23mm II 41.28 31.17 31.17 21.77 1-24mm 24mm II 41.28 32.69 32.69 21.44 1-25mm 25mm II 42.86 33.34 33.34 22.71 1-26mm 26mm III 44.45 34.93 28.10 23.31 1-27mm 27mm III 44.45 36.53 28.10 22.98 1-28mm 28mm III 46.04 36.73 28.10 24.22 1-29mm 29mm III 46.04 38.10 28.10 23.89 1-29mm 30mm III 47.63 40.46 28.10 25.16 1-30mm 30mm III 47.63 40.46 28.10 25.68	41-18mm	18mm	П	38.10	25.40	25.40	19.05
1-21mm 21mm II 39.69 28.97 28.97 20.87 1-22mm 22mm II 41.28 30.18 30.18 22.11 1-23mm 23mm II 41.28 31.17 31.17 21.77 1-24mm 24mm II 41.28 32.69 32.69 21.44 1-25mm 25mm II 42.86 33.34 33.34 22.71 1-26mm 26mm III 44.45 34.93 28.10 23.31 1-27mm 27mm III 44.45 36.53 28.10 22.98 1-28mm 28mm III 46.04 36.73 28.10 24.22 1-29mm 29mm III 46.04 38.10 28.10 23.89 1-29mm 29mm III 46.04 38.10 28.10 23.89 1-30mm 30mm III 47.63 40.46 28.10 25.16 1-32mm 32mm III 48.81 42.07 28.10 25.68	41-19mm	19mm	П	38.10	26.99	26.99	18.69
1-22mm 22mm II 41.28 30.18 30.18 22.11 1-23mm 23mm II 41.28 31.17 31.17 21.77 1-24mm 24mm II 41.28 32.69 32.69 21.44 1-25mm 25mm II 42.86 33.34 33.34 22.71 1-26mm 26mm III 44.45 34.93 28.10 23.31 1-27mm 27mm III 44.45 36.53 28.10 22.98 1-28mm 27mm III 46.04 36.73 28.10 24.22 1-29mm 29mm III 46.04 38.10 28.10 23.89 1-29mm 29mm III 46.04 38.10 28.10 23.89 1-30mm 30mm III 47.63 40.46 28.10 25.16 1-32mm 32mm III 48.81 42.07 28.10 25.68	41-20mm	20mm	П	38.10	27.78	27.78	19.60
1-23mm 23mm II 41.28 31.17 31.17 21.77 1-24mm 24mm II 41.28 32.69 32.69 21.44 1-25mm 25mm II 42.86 33.34 33.34 22.71 1-26mm 26mm III 44.45 34.93 28.10 23.31 1-27mm 27mm III 44.45 36.53 28.10 22.98 1-28mm 27mm III 46.04 36.73 28.10 24.22 1-29mm 29mm III 46.04 38.10 28.10 23.89 1-30mm 30mm III 47.63 40.46 28.10 25.16 1-32mm 32mm III 48.81 42.07 28.10 25.68	41-21mm	21mm	П	39.69	28.97	28.97	20.87
1-24mm 24mm II 41.28 32.69 32.69 21.44 1-25mm 25mm II 42.86 33.34 33.34 22.71 1-26mm 26mm III 44.45 34.93 28.10 23.31 1-27mm 27mm III 44.45 36.53 28.10 22.98 1-28mm 28mm III 46.04 36.73 28.10 24.22 1-29mm 29mm III 46.04 38.10 28.10 23.89 1-30mm 30mm III 47.63 40.46 28.10 25.16 1-32mm 32mm III 48.81 42.07 28.10 25.68	41-22mm	22mm	П	41.28	30.18	30.18	22.11
1-25mm25mmII42.8633.3433.3422.711-26mm26mmIII44.4534.9328.1023.311-27mm27mmIII44.4536.5328.1022.981-28mm28mmIII46.0436.7328.1024.221-29mm29mmIII46.0438.1028.1023.891-30mm30mmIII47.6340.4628.1025.161-32mm32mmIII48.8142.0728.1025.68	41-23mm	23mm	П	41.28	31.17	31.17	21.77
1-26mm 26mm III 44.45 34.93 28.10 23.31 1-27mm 27mm III 44.45 36.53 28.10 22.98 1-28mm 28mm III 46.04 36.73 28.10 24.22 1-29mm 29mm III 46.04 38.10 28.10 23.89 1-30mm 30mm III 47.63 40.46 28.10 25.16 1-32mm 32mm III 48.81 42.07 28.10 25.68	41-24mm	24mm	П	41.28	32.69	32.69	21.44
1-27mm 27mm III 44.45 36.53 28.10 22.98 1-28mm 28mm III 46.04 36.73 28.10 24.22 1-29mm 29mm III 46.04 38.10 28.10 23.89 1-29mm 29mm III 46.04 38.10 28.10 23.89 1-30mm 30mm III 47.63 40.46 28.10 25.16 1-32mm 32mm III 48.81 42.07 28.10 25.68	41-25mm	25mm	II	42.86	33.34	33.34	22.71
1-28mm 28mm III 46.04 36.73 28.10 24.22 1-29mm 29mm III 46.04 38.10 28.10 23.89 1-30mm 30mm III 47.63 40.46 28.10 25.16 1-32mm 32mm III 48.81 42.07 28.10 25.68	41-26mm	26mm	III	44.45	34.93	28.10	23.31
1-29mm 29mm III 46.04 38.10 28.10 23.89 1-30mm 30mm III 47.63 40.46 28.10 25.16 1-32mm 32mm III 48.81 42.07 28.10 25.68	41-27mm	27mm	III	44.45	36.53	28.10	22.98
1-30mm 30mm III 47.63 40.46 28.10 25.16 1-32mm 32mm III 48.81 42.07 28.10 25.68	41-28mm	28mm	III	46.04	36.73	28.10	24.22
1-32mm 32mm III 48.81 42.07 28.10 25.68	41-29mm	29mm	III	46.04	38.10	28.10	23.89
	41-30mm	30mm	III	47.63	40.46	28.10	25.16
1-36mm 36mm III 50.80 49.61 31.75 26.33	41-32mm	32mm	III	48.81	42.07	28.10	25.68
	41-36mm	36mm	Ш	50.80	49.61	31.75	26.33

Meets or exceeds ASME B107.110.



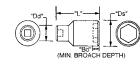


"Dd" & "Ds'





MADE IN USA



SHAPE I













12 PT. DEEP	SOCKETS					(12
PART NUMBER	NOM. SIZE	SHAPE	L	DS	00	BD
4612	3/8"		3-3/64"	39/64"	13/16"	37/64"
4614	7/16"	I	3-3/64"	11/16"	13/16"	23/32"
4616	1/2"	I	3-3/64"	47/64"	7/8"	17/64"
4618	9/16"	I	3-3/64"	13/16"	7/8"	21/64"
4620	5/8"	II	3-3/64"	7/8"	7/8"	3/8"
4622	11/16"	II	3-3/64"	63/64"	63/64"	2-1/8"
4624	3/4"	II	3-3/64"	1-1/16"	1-1/16"	2-1/8"
4626	13/16"	II	3-3/64"	1-1/8"	1-1/8"	2-1/8"
4628	7/8"	II	3-3/64"	1-3/16"	1-3/16"	2-1/8"
4630	15/16"	II	3-3/64"	1-9/32"	1-9/32"	2-1/8"
4632	1"	III	3-3/64"	1-23/64"	-	2-1/8"
4634	1-1/16"	III	3-3/64"	1-7/16"	1-7/64"	2-1/8"
4636	1-1/8"	III	3-3/64"	1-1/2"	1-7/64"	2-1/8"
4638	1-3/16"	III	3-3/64"	1-19/32"	1-7/64"	2-1/8"
4640	1-1/4"	III	3-3/64"	1-21/32"	1-7/64"	2-1/8"
4642	1-5/16"	III	3-3/64"	1-13/16"	1-7/64"	2-1/8"
4644	1-3/8"	III	3-3/64"	1-7/8"	1-1/4"	2-1/8"
4646	1-7/16"	III	3-3/64"	1-61/64"	1-1/4"	2-1/8"
4648	1-1/2"	Ш	3-3/64"	2-1/64"	1-1/4"	2-1/8"

Meets or exceeds ASME B107.110. Refer to reference diagrams on page 205.

12 PT. DEEP METRIC SOCKETS

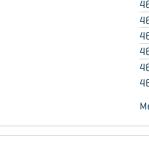
(U)



WRIGHTTOOL.COM

							$\mathbf{\nabla}$
PART NUMBER	NOM. SIZE	SHAPE	L	DS	00	BD	
46-09mm	9mm	I.	82.55	15.08	20.64	3.97	
46-10mm	10mm	I.	82.55	15.48	20.64	4.76	
46-11mm	11mm	1	82.55	17.53	20.64	5.55	
46-12mm	12mm	I	82.55	18.64	20.64	6.35	
46-13mm	13mm	I	82.55	18.67	21.97	6.75	
46-14mm	14mm	I.	82.55	20.32	21.97	8.33	
46-15mm	15mm	II	82.55	21.97	21.97	8.33	
46-16mm	16mm	II	82.55	23.11	23.11	9.53	
46-17mm	17mm	II	82.55	24.21	24.21	59.84	
46-18mm	18mm	П	82.55	25.40	25.40	59.51	
46-19mm	19mm	II	82.55	26.99	26.99	59.13	
46-20mm	20mm	II	82.55	27.78	27.78	64.05	
46-21mm	21mm	II	82.55	28.58	28.58	63.72	
46-22mm	22mm	П	82.55	30.16	30.16	63.38	
46-24mm	24mm	П	82.55	32.67	32.67	62.72	
46-25mm	25mm	III	82.55	33.34	28.10	61.11	
46-26mm	26mm	111	82.55	34.93	28.10	61.41	

Meets or exceeds ASME B107.110. Refer to reference diagrams on page 205.







WARNING: WEAR SAFETY GOGGLES USER AND BYSTANDER







1/2" DRIVE BLACK INDUSTRIAL FINISH SOCKETS



(6)



6 PT. STANDARD SOCKETS

L

Black Industrial Finish

PART NUMBER	NOM. SIZE	SHAPE	L	DS	00	BD
34012	3/8"	I	1-7/16"	39/64"	13/16"	5/32"
34014	7/16"		1-7/16"	11/16"	13/16"	7/32"
34016	1/2"	1	1-7/16"	3/4"	13/16"	7/64"
34018	9/16"	1	1-7/16"	53/64"	7/8"	21/64"
34020	5/8"	1	1-15/32"	29/32"	-	21/64"
34022	11/16"	II	1-15/32"	63/64"	63/64"	49/64"
34024	3/4"	II	1-15/32"	1-1/16"	1-1/16"	3/4"
34026	13/16"	II	1-9/16"	1-1/8"	1-1/8"	13/16"
34028	7/8"	II	1-5/8"	1-3/16"	1-3/16"	55/64"
34030	15/16"	II	1-5/8"	1-9/32"	1-9/32"	27/32"
34032	1"	II	1-11/16"	1-23/64"	1-23/64"	7/8"
34034	1-1/16"	III	1-3/4"	1-7/16"	1-7/64"	29/32"
34036	1-1/8"	III	1-13/16"	1-1/2"	1-7/64"	15/16"
34038	1-3/16"	III	1-7/8"	1-19/32"	1-7/64"	63/64"
34040	1-1/4"	III	1-59/64"	1-21/32"	1-7/64"	1"
34042	1-5/16"	III	1-61/64"	1-13/16"	1-7/64"	1-1/64"
34044	1-3/8"	III	2"	1-7/8"	1-1/4"	1-3/64"
34046	1-7/16"	III	2-1/16"	1-61/64"	1-1/4"	1-3/32"
34048	1-1/2"	Ш	2-1/8"	2-1/64"	1-1/4"	1-1/8"

For hand use only. Meets or exceeds ASME B107.110. Refer to reference diagrams on page 205.

6 PT. DEEP SOCKETS

Black Industrial Finish

PART NUMBER	NOM. SIZE	SHAPE	L	DS	00	BD
34514	7/16"	I	3-3/64"	11/16"	13/16"	7/32"
34516	1/2"		3-3/64"	3/4"	13/16"	17/64"
34518	9/16"	I	3-3/64"	53/64"	-	21/64"
34520	5/8"	II	3-3/64"	29/32"	29/32"	3/8"
34522	11/16"	II	3-3/64"	63/64"	63/64"	2-1/8"
34524	3/4"	II	3-3/64"	1-1/16"	1-1/16"	2-1/8"
34526	13/16"	II	3-3/64"	1-1/8"	1-1/8"	2-1/8"
34528	7/8"	II	3-3/64"	1-3/16"	1-3/16"	2-1/8"
34530	15/16"	II	3-3/64"	1-9/32"	1-9/32"	2-1/8"
34532	1"	III	3-3/64"	1-23/64"	1-23/64"	2-1/8"
34534	1-1/16"	III	3-3/64"	1-7/16"	1-7/64"	2-1/8"
34536	1-1/8"	III	3-3/64"	1-1/2"	1-7/64"	2-1/8"
34540	1-1/4"		3-3/64"	1-21/32"	1-7/64"	2-1/8"

For hand use only. Meets or exceeds ASME B107.110. Refer to reference diagrams on page 205.











1/2" DRIVE BLACK INDUSTRIAL FINISH SOCKETS



Œ

Black Industrial Finish

PART NUMBER	NOM. SIZE	SHAPE	L	DS	00	BD
34112	3/8"		1-7/16"	39/64"	13/16"	5/32"
34114	7/16"		1-7/16"	11/16"	13/16"	7/32"
34116	1/2"		1-7/16"	3/4"	13/16"	17/64"
34118	9/16"	I	1-7/16"	53/64"	7/8"	21/64"
34120	5/8"	II	1-15/32"	29/32"	29/32"	3/8"
34122	11/16"	II	1-15/32"	63/64"	63/64"	49/64"
34124	3/4"	П	1-15/32"	1-1/16"	1-1/16"	3/4"
34126	13/16"	П	1-9/16"	1-1/8"	1-1/8"	13/16"
34128	7/8"	II	1-5/8"	1-3/16"	1-3/16"	55/64"
34130	15/16"	П	1-5/8"	1-9/32"	1-9/32"	27/32"
34132	1"	П	1-21/32"	1-23/64"	1-23/64"	27/32"
34134	1-1/16"	III	1-3/4"	1-7/16"	1-7/64"	29/32"
34136	1-1/8"	III	1-13/16"	1-1/2"	1-7/64"	15/16"
34138	1-3/16"		1-7/8"	1-19/32"	1-7/64"	63/64"
34140	1-1/4"	III	1-59/64"	1-21/32"	1-7/64"	1"
34142	1-5/16"	III	1-31/32"	1-13/16"	1-7/64"	1-1/64"
34144	1-3/8"	III	2"	1-7/8"	1-1/4"	1-3/64"
34146	1-7/16"	III	2-1/16"	1-61/64"	1-1/4"	1-3/32"
34148	1-1/2"	III	2-1/8"	2"	1-1/4"	1-1/8"

For hand use only. Meets or exceeds ASME B107.110. Refer to reference diagrams on page 209.

12 PT. DEEP STANDARD SOCKETS

Black Industrial Finish

PART NUMBER	NOM. SIZE	SHAPE	L	DS	00	80
34612	3/8"		3-3/64"	39/64"	13/16"	37/64"
34614	7/16"	l	3-3/64"	11/16"	13/16"	23/32"
34616	1/2"	I	3-3/64"	3/4"	13/16"	17/64"
34618	9/16"	П	3-3/64"	53/64"	53/64"	21/64"
34620	5/8"	II	3-3/64"	29/32"	29/32"	3/8"
34622	11/16"	II	3-3/64"	63/64"	63/64"	2-1/8"
34624	3/4"	П	3-3/64"	1-1/16"	1-1/16"	2-1/8"
34626	13/16"	II	3-3/64"	1-1/8"	1-1/8"	2-1/8"
34628	7/8"	II	3-3/64"	1-3/16"	1-3/16"	2-1/8"
34630	15/16"	II	3-3/64"	1-9/32"	1-9/32"	2-1/8"
34632	1"	II	3-3/64"	1-23/64"	1-23/64"	2-1/8"
34634	1-1/16"	III	3-3/64"	1-7/16"	1-7/64"	2-1/8"
34636	1-1/8"	Ш	3-3/64"	1-1/2"	1-7/64"	2-1/8"
34638	1-3/16"	III	3-3/64"	1-19/32"	1-7/64"	2-1/8"
34640	1-1/4"	III	3-3/64"	1-21/32"	1-7/64"	2-1/8"
34642	1-5/16"	III	3-3/64"	1-13/16"	1-7/64"	2-1/8"
34644	1-3/8"	III	3-3/64"	1-7/8"	1-1/4"	2-1/8"
34646	1-7/16"	III	3-3/64"	1-61/64"	1-1/4"	2-1/8"
34648	1-1/2"		3-3/64"	2-1/64"	1-1/4"	2-1/8"


For hand use only. Meets or exceeds ASME B107.110. Refer to reference diagrams on page 209.



(12)

(12)

WRIGHT 😡



WRIGHTTOOL.COM

\frown	WARNING: WEAR
\sim	SAFETY GOGGLES USER
\mathcal{I}	AND BYSTANDER

¢









(3)

(6)



8 PT. (DOUBLE SQUARE) DEEP IMPACT SOCKETS

(IJ

	NOM 0175	0114.05				
PART NUMBER	NOM. SIZE	SHAPE	L	DS	00	BD
4772	3/8"	I.	3-1/4"	47/64"	15/16"	5/32"
4774	7/16"	I.	3-1/4"	13/16"	31/32"	7/32"
4776	1/2"	II	3-1/4"	31/32"	31/32"	17/64"
4778	9/16"	II	3-1/4"	1-1/32"	1-1/32"	21/64"
4780	5/8"	II	3-1/4"	1-5/32"	1-5/32"	2-33/64"
4782	11/16"	II	3-1/4"	1-1/4"	1-1/4"	2-1/2"
4784	3/4"	II	3-1/4"	1-5/16"	1-5/16"	2-15/32"
4786	13/16"	II	3-1/4"	1-3/8"	1-3/8"	2-29/64"
4788	7/8"	III	3-1/2"	1-9/16"	1-3/8"	2-5/8"
4790	15/16"	III	3-1/2"	1-5/8"	1-3/8"	2-19/32"
4792	1"	III	3-1/2"	1-3/4"	1-3/8"	2-37/64"
4794	1-1/16"	III	3-1/2"	1-27/32"	1-5/8"	2-35/64"
4796	1-1/8"	Ш	3-1/2"	2"	1-13/32"	2-33/64"

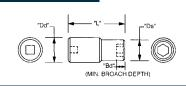
Meets or exceeds ASME B107.110.

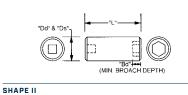
6 PT. STANDARD IMPACT SOCKETS

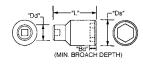
						U
PART NUMBER	NOM. SIZE	SHAPE	L	DS	00	BD
4812	3/8"	1	1-1/2"	21/32"	15/16"	5/32"
4814	7/16"	1	1-1/2"	23/32"	15/16"	7/32"
4816	1/2"	1	1-1/2"	51/64"	15/16"	7/64"
4818	9/16"	I.	1-1/2"	15/16"	15/16"	21/64"
4820	5/8"	II	1-1/2"	1"	1"	21/64"
4822	11/16"	II	1-1/2"	1-5/64"	1-5/64"	49/64"
4824	3/4"	II	1-1/2"	1-5/32"	1-5/32"	25/32"
4826	13/16"	II	1-9/16"	1-15/64"	1-15/64"	53/64"
4828	7/8"	II	1-5/8"	1-5/16"	1-5/16"	55/64"
4830	15/16"	II	1-11/16"	1-25/64"	1-25/64"	29/32"
4832	1"	П	1-23/32"	1-15/32"	1-15/32"	59/64"
4834	1-1/16"	III	1-3/4"	1-9/16"	1-3/8"	29/32"
4836	1-1/8"	III	1-13/16"	1-41/64"	1-3/8"	15/16"
4838	1-3/16"	III	1-7/8"	1-47/64"	1-3/8"	63/64"
4840	1-1/4"	III	1-15/16"	1-53/64"	1-3/8"	1-1/32"
4842	1-5/16"	III	2"	2"	1-3/8"	1-1/16"
4844	1-3/8"	III	2-1/16"	2-1/16"	1-17/32"	1-1/8"
4846	1-7/16"	III	2-5/32"	2-5/32"	1-17/32"	1-5/32"
4848	1-1/2"	III	2-3/16"	2-15/64"	1-17/32"	1-3/16"

Meets or exceeds ASME B107.110.

REFERENCE DIAGRAMS







SHAPE III











(12)

6



12 PT.	STAND	ARD IMPA	ACT SOCKETS
--------	--------------	----------	-------------

Ы

						V
PART NUMBER	NOM. SIZE	SHAPE	L	DS	00	BD
4864	7/16"	I.	1-15/32"	47/64"	15/16"	7/32"
4866	1/2"	I.	1-15/32"	13/16"	15/16"	17/64"
4868	9/16"	П	1-15/32"	15/16"	15/16"	21/64"
4870	5/8"	Ш	1-15/32"	1"	1"	3/8"
4872	11/16"	Ш	1-15/32"	1-1/16"	1-1/16"	49/64"
4874	3/4"	П	1-15/32"	1-5/32"	1-5/32"	3/4"
4876	13/16"	Ш	1-9/16"	1-15/64"	1-15/64"	53/64"
4878	7/8"	Ш	1-5/8"	1-5/16"	1-5/16"	55/64"
4880	15/16"	Ш	1-11/16"	1-25/64"	1-25/64"	29/32"
4882	1"	Ш	1-23/32"	1-7/16"	1-7/16"	59/64"
4884	1-1/16"	III	1-3/4"	1-1/2"	1-3/8"	29/32"
4886	1-1/8"	III	1-13/16"	1-5/8"	1-3/8"	15/16"
4888	1-3/16"	III	1-7/8"	1-11/16"	1-3/8"	63/64"
4890	1-1/4"	III	1-15/16"	1-3/4"	1-3/8"	1-1/32"
4892	1-5/16"	III	2"	2-1/64"	1-3/8"	1-1/16"
4894	1-3/8"	Ш	2-1/16"	2-1/16"	1-17/32"	1-1/8"
4896	1-7/16"	Ш	2-1/8"	2-5/32"	1-17/32"	1-5/32"
4898	1-1/2"	III	2-3/16"	2-15/64"	1-17/32"	1-3/16"

Meets or exceeds ASME B107.110. Refer to reference diagrams on page 209.

6 PT. STANDARD IMPACT METRIC SOCKETS



WRIGHTTOOL.COM

PART NUMBER	NOM. SIZE	SHAPE	L	DS	00	BD
48-10mm	10mm	I.	38.10	17.02	23.75	7.94
48-11mm	11mm	I.	38.10	18.16	23.75	7.14
48-12mm	12mm	I.	38.10	19.56	23.75	8.33
48-13mm	13mm	1	38.10	20.70	23.75	16.67
48-14mm	14mm	1	38.10	22.23	23.75	10.32
48-15mm	15mm	1	38.10	23.75	23.75	10.32
48-16mm	16mm	П	38.10	25.27	25.27	11.90
48-17mm	17mm	П	38.10	26.29	26.29	19.84
48-18mm	18mm	П	38.10	27.89	27.89	20.27
48-19mm	19mm	II	38.10	29.26	29.26	20.27
48-20mm	20mm	I	39.67	30.25	30.25	21.20
48-21mm	21mm	II	39.67	31.37	31.37	20.87
48-22mm	22mm	II	41.28	32.72	32.72	22.11
48-23mm	23mm	II	42.85	33.96	33.96	23.37
48-24mm	24mm	II	42.85	35.28	35.28	23.04
48-25mm	25mm	II	43.69	37.47	37.47	23.52
48-26mm	26mm	Ш	44.45	39.62	34.93	23.35
48-27mm	27mm	Ш	44.45	39.62	34.93	22.98
48-28mm	28mm	Ш	46.02	41.07	34.93	24.25
48-30mm	30mm	Ш	47.63	44.07	34.93	25.16
48-32mm	32mm	Ш	49.23	46.23	34.93	26.09
48-36mm	36mm	111	53.98	52.35	38.99	29.51

Meets or exceeds ASME B107.110. Refer to reference diagrams on page 209.











PART NUMBER	NOM. SIZE	SHAPE	L	DS	DD	BD
4912	3/8"	1	3-1/4"	21/32"	15/16"	5/32"
4914	7/16"	1	3-1/4"	23/32"	15/16"	7/32"
4916	1/2"	l I	3-1/4"	51/64"	15/16"	17/64"
4918	9/16"	1	3-1/4"	7/8"	31/32"	21/64"
4920	5/8"	П	3-1/4"	1"	1"	3/8"
4922	11/16"	П	3-1/4"	1-1/16"	1-1/16"	2-35/64"
4924	3/4"	П	3-1/4"	1-5/32"	1-5/32"	2-17/32"
4926	13/16"	П	3-1/4"	1-15/64"	1-15/64"	2-1/2"
4928	7/8"	П	3-1/4"	1-5/16"	1-5/16"	2-3/4"
4930	15/16"	П	3-1/4"	1-3/8"	1-3/8"	2-27/32"
4932	1"	П	3-1/2"	1-7/16"	1-7/16"	2-45/64"
4934	1-1/16"	III	3-1/2"	1-1/2"	1-3/8"	2-21/32"
4936	1-1/8"	III	3-1/2"	1-5/8"	1-3/8"	2-5/8"
4938	1-3/16"	III	3-1/2"	1-3/4"	1-3/8"	2-19/32"
4940	1-1/4"	Ш	3-1/2"	1-3/4"	1-3/8"	2-19/32"
4942	1-5/16"	Ш	3-5/8"	2-1/64"	1-3/8"	2-9/16"
4944	1-3/8"	III	3-5/8"	2-1/16"	1-17/32"	2-35/64"
4946	1-7/16"	Ш	3-5/8"	2-5/32"	1-17/32"	2-17/32"
4948	1-1/2"	III	3-5/8"	2-15/64"	1-17/32"	2-1/2"

Meets or exceeds ASME B107.110. Refer to reference diagrams on page 209.

J

12 PT. DEEP IMPACT SOCKET



12 PT. DEEP IMPACT SOCKET						
PART NUMBER	NOM. SIZE	SHAPE	L	DS	00	BD
4964	7/16"	1	3-1/4"	47/64"	15/16"	7/32"
4966	1/2"		3-1/4"	13/16"	15/16"	17/64"
4968	9/16"	П	3-1/4"	15/16"	15/16"	21/64"
4970	5/8"	П	3-1/4"	1"	1"	3/8"
4972	11/16"	П	3-1/4"	1-1/16"	1-1/16"	3/8"
4974	3/4"	П	3-1/4"	1-5/32"	1-5/32"	2-1/2"
4976	13/16"	П	3-1/4"	1-15/64"	1-15/64"	2-1/2"
4978	7/8"	П	3-1/4"	1-5/16"	1-5/16"	2-3/4"
4980	15/16"	П	3-1/4"	1-3/8"	1-3/8"	2-27/32"
4982	1"	П	3-1/2"	1-7/16"	1-7/16"	2-45/64"
4984	1-1/16"	III	3-1/2"	1-1/2"	1-3/8"	2-21/32"
4986	1-1/8"	Ш	3-1/2"	1-5/8"	1-3/8"	2-5/8"
4988	1-3/16"	III	3-1/2"	1-3/4"	1-3/8"	2-19/32"
4990A	1-1/4"	III	3-1/2"	1-3/4"	1-3/8"	2-19/32"
4992	1-5/16"	Ш	3-5/8"	2-1/64"	1-3/8"	2-9/16"
4994	1-3/8"	Ш	3-5/8"	2-1/16"	1-17/32"	2-35/64"
4996	1-7/16"	Ш	3-5/8"	2-5/32"	1-17/32"	2-17/32"
4998	1-1/2"	III	3-5/8"	2-15/64"	1-17/32"	2-1/2"

Meets or exceeds ASME B107.110. Refer to reference diagrams on page 209.











6

(5)



6 PT. DEEP METRIC IMPACT SOCKETS

J

PART NUMBER	NOM. SIZE	SHAPE	L	DS	00	BD
49-10mm	10mm	1	82.55	17.06	23.81	7.94
49-11mm	11mm	I	82.55	18.26	23.81	7.14
49-12mm	12mm	I	82.55	19.86	23.81	8.33
49-13mm	13mm	I	82.55	20.64	23.81	8.33
49-14mm	14mm	I	82.55	22.23	24.60	10.32
49-15mm	15mm	П	82.55	24.60	24.60	10.32
49-16mm	16mm	П	82.55	25.40	25.40	11.90
49-17mm	17mm	П	82.55	26.59	26.59	12.29
49-18mm	18mm	П	82.55	27.76	27.76	64.72
49-19mm	19mm	П	82.55	29.36	29.36	64.05
49-20mm	20mm	II	82.55	30.16	30.16	63.72
49-21mm	21mm	П	82.55	31.75	31.75	63.38
49-22mm	22mm	II	82.55	32.54	32.54	69.40
49-23mm	23mm	П	88.90	34.14	34.14	69.07
49-24mm	24mm	П	88.90	35.31	35.31	68.73
49-27mm	27mm	Ш	88.90	38.10	34.93	67.43
49-29mm	29mm	Ш	88.90	41.26	34.93	66.76
49-30mm	30mm	Ш	88.90	42.88	34.93	66.43
49-31mm	31mm	Ш	88.90	44.45	34.93	66.43
49-32mm	32mm	Ш	88.90	44.45	34.93	65.76
49-34mm	34mm	Ш	88.90	51.18	34.93	65.10
49-35mm	35mm	Ш	88.90	52.37	38.88	64.76
49-36mm	36mm	Ш	88.90	52.37	38.88	64.43

Meets or exceeds ASME B107.110.



5 PT. BLACK PENTA SOCKET

PART NUMBER	NOM. SIZE	SHAPE	L	DS	00	BD
THIN WALL SPT BI	ACK PENTA SOCKET					
9076	13/16" 5 Pt. Socket	11	1-15/16"	-	1-1/8"	13/16"
5 PT BLACK PENT	A IMPACT SOCKET					
90H76	13/16" 5 Pt. Impact Socket	11	1-15/16"	-	1-9/32"	13/16"

Note: The 9076 is not impact rated. For hand or drill use but not impact guns.

REFERENCE DIAGRAMS "Dd "Dd" & "Ds' 23 -1 (MIN. BROACH DEPTH) (MIN. BROACH DEPTH) SHAPE II

WRIGHT 😡

SHAPE I









I/2" DRIVE HEX SOCKETS & BITS



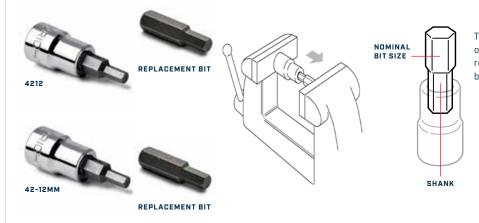
HEX BIT SOCKETS & REPLACEMENT HEX BITS

PART NUMBER	NOM. SIZE	SHAPE	L	DS	00	L1	REPLACEMENT BIT PART NUMBER	BIT LENGTH
4208	1/4"	III	2-7/32"	21/32"	15/16"	11/16"	3208B	1-1/2"
4210	5/16"	III	2-7/32"	43/64"	15/16"	11/16"	3210B	1-1/2"
4212	3/8"	III	2-7/16"	45/64"	15/16"	15/16"	4212B	1-1/2"
4214	7/16"	Ш	2-7/16"	3/4"	15/16"	15/16"	4214B	1-1/2"
4216	1/2"	IV	2-7/16"	15/16"	-	15/16"	4216B	1-1/2"
4218	9/16"	IV	2-7/16"	1-1/32"	-	15/16"	4218B	1-1/2"
4220	5/8"	IV	2-7/16"	1-1/32"	-	15/16"	4220B	1-1/2"

ิเม

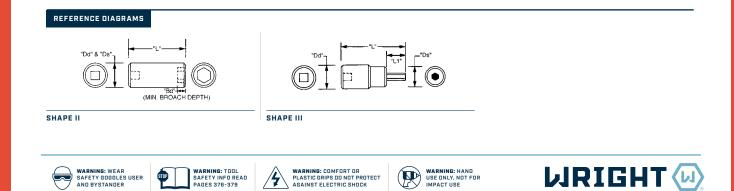
METRIC HEX BIT SOCKETS & REPLACEMENT HEX BITS

PART NUMBER	NOM. SIZE	SHAPE	L	DS	00	L1	REPLACEMENT BIT PART NUMBER	BIT LENGTH
42-06mm	6mm	Ш	56.00	16.94	23.78	17.22	32M06B	38.10
42-08mm	8mm	III	56.00	16.94	23.78	18.00	32M08B	38.10
42-10mm	10mm	III	62.00	19.00	23.78	24.38	42M10B	38.10
42-12mm	12mm	Ш	62.00	23.78	23.78	24.38	42M12B	38.10
42-14mm	14mm	П	62.00	26.00	26.00	24.38	42M14B	38.10
42-17mm	17mm	П	62.00	27.80	27.80	24.38	42M17B	38.10



The design allows easy replacement of a broken bit. After driving out the remaining piece, simply press the new bit in using a bench vise.

placement ng out the ress the new



1/2" DRIVE HEX SOCKETS & BITS



PART NUMBER	NOM. SIZE	SHAPE	L	DS	00	L1	REPLACEMENT BIT PART NUMBER	BIT LENGTH
42L08	1/4"	III	6-1/2"	43/64"	15/16"	5"	42L08B	5-1/24"
42L10	5/16"	Ш	6-1/2"	43/64"	15/16"	5"	42L10B	5-1/24"
42L12	3/8"	Ш	6-1/2"	45/64"	15/16"	5"	42L12B	5-1/24"
42L14	7/16"	Ш	6-1/2"	3/4"	15/16"	5"	42L14B	5-1/24"
42L16	1/2"	IV	6-1/2"	15/16"	-	5"	42L16B	5-1/24"
42L18	9/16"	IV	6-1/2"	1-1/32"	-	5"	42L18B	5-1/24"
42L20	5/8"	IV	6-1/2"	1-1/32"	-	5"	42L20B	5-1/24"

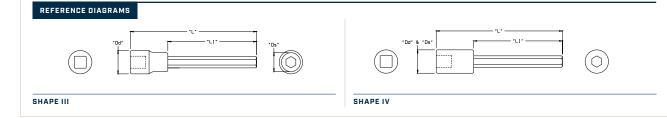
LONG LENGTH HEX BIT SOCKETS & REPLACEMENT HEX BITS

(U)

LONG LENGTH METRIC HEX BIT SOCKETS & REPLACEMENT HEX BITS



PART NUMBER	NOM. SIZE	SHAPE	L	DS	00	LI	REPLACEMENT BIT PART NUMBER	BIT LENGTH
42L-06mm	6mm	III	165.00	16.94	23.78	127.00	42L-06MMB	140.0
42L-08mm	8mm	Ш	165.00	16.94	23.78	127.00	42L-08MMB	140.0
42L-10mm	10mm	Ш	165.00	19.00	23.78	127.00	42L-10MMB	140.0
42L-12mm	12mm	IV	165.00	23.78	-	127.00	42L-12MMB	140.0
42L-14mm	14mm	IV	165.00	26.00	-	127.00	42L-14MMB	140.0
42L-17mm	17mm	IV	165.00	28.00	-	127.00	42L-17MMB	140.0



1/2" SOCKETS, RATCHETS & ATTACHMENTS













1/2" DRIVE IMPACT HEX SOCKETS & BITS



1/2" SOCKETS, RATCHETS & ATTACHMENTS



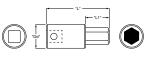
IMPACT HEX BIT SOCKETS & REPLACEMENT HEX BITS

(U)

PART NUMBER	NOM. SIZE	L	00	L1	BIT LENGTH	REPLACEMENT BIT PART NUMBER
42B08	1/4"	2-7/16"	15/16"	15/16"	1-1/2"	42B08B
42B10	5/16"	2-7/16"	15/16"	15/16"	1-1/2"	42B10B
42B12	3/8"	2-7/16"	15/16"	15/16"	1-1/2"	42B12B
42B14	7/16"	2-7/16"	15/16"	15/16"	1-1/2"	42B14B
42B16	1/2"	2-5/8"	1-1/16"	1"	1-5/8"	42B16B
42B18	9/16"	2-5/8"	1-1/16"	1"	1-5/8"	42B18B
42B20	5/8"	2-5/8"	1-1/16"	1"	1-5/8"	42B20B



REPLACEMENT BIT



METRIC IMPACT HEX BIT SOCKETS & REPLACE	MENT HEX BITS
---	---------------

PART NUMBER	NOM. SIZE	L	00	L1	BIT LENGTH	REPLACEMENT BIT PART NUMBER
42B-06MM	6mm	65.15	23.62	23.88	38.10	42BM06B
42B-08MM	8mm	65.15	23.62	23.88	38.10	42BM08B
42B-10MM	10mm	65.15	23.62	23.88	38.10	42BM10B
42B-12MM	12mm	66.68	26.80	25.40	41.28	42BM12B
42B-14MM	14mm	66.68	26.80	25.40	41.28	42BM14B
42B-17MM	17mm	66.68	26.80	25.40	41.28	42BM17B









1/2" DRIVE TORX® BITS & HOLDERS

(U)





I/2" DRIVE TORX® BITS

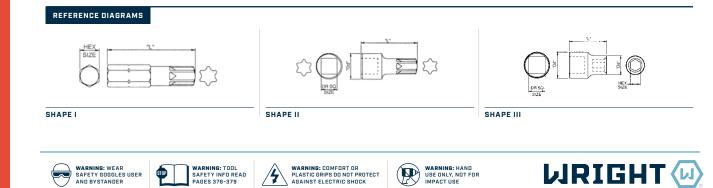
PART NUMBER	HEX SIZE	SHAPE	BIT SIZE	L
9287	7/16"		T-55	1-1/2"

S

1/2″ SQUAI	RE DRIVE TO	RX® DRIVER		
PART NUMBER	HEX SIZE	SHAPE	BIT SIZE	L
9288	1/2"	II	T-60	2-1/8"

81.			
		S /-	
	· ·		10

1/2″ DRIV	E TORX [®] BIT HOLDERS						\bigcirc
PART NUMBER	DESCRIPTION	SHAPE	DR. SQ. SIZE	HEX SIZE	L	00	00
9291	1/2" Dr. 7/16" Hex Bit Holder	III	1/2"	7/16"	1-1/2"	7/8"	11/16"



3/4" DRIVE SETS



3I PIECES-12 PT. STANDARD SOCKET SET SET NUMBER 631

(IJ)



(12)

(12)

PART NUMBER	DESCRIPTION	
6128	7/8"	
6130	15/16"	
6132	1"	
6134	1-1/16"	
6136	1-1/8"	
6138	1-3/16"	
6140	1-1/4"	
6142	1-5/16"	
6144	1-3/8"	
6146	1-7/16"	
6148	1-1/2"	
6150	1-9/16"	
6152	1-5/8"	
6154	1-11/16"	
6156	1-3/4"	
6158	1-13/16"	

PART NUMBER DESCRIPTION 6160 1-7/8" 2" 6164 6166 2-1/16" 6168 2-1/8" 6170 2-3/16" 6172 2-1/4" 6176 2-3/8" 6400 Ratchet 6403 3-1/2" Extension 6408 8" Extension 6416 16" Extension 6435 Flex Handle 6440 Bull Bar 6443 Sliding T 6475 Universal 237 Metal Box



PART NUMBER	DESCRIPTION
6152	1-5/8"
6154	1-11/16"
6156	1-3/4"
6158	1-13/16"
6160	1-7/8"
6164	2"
6400	Ratchet
6403	3-1/2" Extension
6408	8" Extension
6443	Sliding T
237	Metal Box



PART NUMBER	DESCRIPTION
6128	7/8"
6130	15/16"
6132	1"
6134	1-1/16"
6136	1-1/8"
6138	1-3/16"
6140	1-1/4"
6142	1-5/16"
6144	1-3/8"
6146	1-7/16"
6148	1-1/2"
6150	1-9/16"

PART NUMBER	DESCRIPTION
6152	1-5/8"
6154	1-11/16"
6156	1-3/4"
6158	1-13/16"
6160	1-7/8"
6164	2"
6400	Ratchet
6403	3-1/2" Extension
6408	8" Extension
6443	Sliding T
237	Metal Box









3/4" DRIVE SETS



1 10

10000

19 PIECES-12 PT. STANDARD SOCKET SET **SET NUMBER 618**

6148

DESCRIPTION	PART NUMBER	DESCRIPTION
7/8"	6152	1-5/8"
15/16"	6154	1-11/16"
1"	6156	1-3/4"
1-1/16"	6158	1-13/16"
1-1/8"	6160	1-7/8"
1-1/4"	6164	2"
1-5/16"	6400	Ratchet
1-3/8"	6408	8" Extension
1-7/16"	6435	Flex Handle
1-1/2"	237	Metal Box

13 PIECES-12 PT. STANDARD SOCKET SET **SET NUMBER 614**

PART NUMBER	DESCRIPTION	PART NUMBER	DESCRIPTION
6128	7/8"	6144	1-3/8"
6130	15/16"	6146	1-7/16"
6132	1"	6148	1-1/2"
6134	1-1/16"	6152	1-5/8"
6136	1-1/8"	6400	Ratchet
6140	1-1/4"	6408	8" Extension
6142	1-5/16"	96A	Metal Box

13 PIECES-6 PT. DEEP SOCKET SET SET NUMBER 625

PART NUMBER	DESCRIPTION	PART NUMBER	DESCRIPTION
6524	3/4"	6538	1-3/16"
6526	13/16"	6540	1-1/4"
6528	7/8"	6542	1-5/16"
6530	15/16"	6544	1-3/8"
6532	1"	6546	1-7/16"
6534	1-1/16"	6548	1-1/2"
6536	1-1/8"	23	Metal Box



* * * * * MADE IN USA

(12)

(12)

6











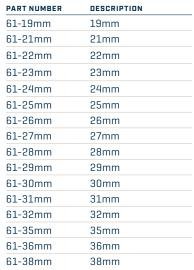




3/4" DRIVE SETS



31 PIECES—12 PT. STANDARD METRIC SOCKET SET SET NUMBER 650



ิเม

PART NUMBER	DESCRIPTION
61-41mm	41mm
61-42mm	42mm
61-46mm	46mm
61-50mm	50mm
61-54mm	54mm
61-55mm	55mm
61-58mm	58mm
61-60mm	60mm
6400	3/4" Drive Ratchet
6403	3-1/2" Extension
6408	8" Extension
6416	16" Extension
6435	3/4" Drive Flex Handle
6443	Sliding T
6475	Universal
237	Metal Box

MADE IN US/

(12)

(12)



WRIGHTTOOL.COM

24 PIECES-12 PT. STANDARD METRIC SOCKET SET SET NUMBER 624

PART NUMBER	DESCRIPTION
61-19mm	19mm
61-21mm	21mm
61-22mm	22mm
61-23mm	23mm
61-24mm	24mm
61-25mm	25mm
61-26mm	26mm
61-27mm	27mm
61-28mm	28mm
61-29mm	29mm
61-30mm	30mm
61-31mm	31mm
61-32mm	32mm

PART NUMBER	DESCRIPTION
61-35mm	35mm
61-36mm	36mm
61-38mm	38mm
61-41mm	41mm
61-42mm	42mm
61-46mm	46mm
61-50mm	50mm
61-54mm	54mm
61-55mm	55mm
61-58mm	58mm
61-60mm	60mm
Cardboard Carton	













9 PIECES-12 PT. STANDARD IMPACT SOCKET SET **SET NUMBER 603**

PART NUMBER	DESCRIPTION	
67H24	3/4"	
67H26	13/16"	
67H28	7/8"	
67H30	15/16"	
67H32	1"	

(U)

PART NUMBER	DESCRIPTION	
67H34	1-1/16"	
67H36	1-1/8"	
67H38	1-3/16"	
67H40	1-1/4"	
Cardboard Cart	on	



II PIECES-I2 PT. STANDARD IMPACT SOCKET SET **SET NUMBER 604**

PARTNUMBER	DESCRIPTION
PARINUMBER	DESCRIPTION
67H42	1-5/16"
67H44	1-3/8"
67H46	1-7/16"
67H48	1-1/2"
67H50	1-9/16"
67H52	1-5/8"

PART NUMBER	DESCRIPTION
67H54	1-11/16"
67H56	1-3/4"
67H58	1-13/16"
67H60	1-7/8"
67H64	2"
Cardboard Cart	on



WRIGHTTOOL.COM

9 PIECES-6 PT. STANDARD IMPACT SOCKET SET **SET NUMBER 609**

PART NUMBER	DESCRIPTION
6824	3/4"
6826	13/16"
6828	7/8"
6830	15/16"
6832	1"

PART NUMBER	DESCRIPTION	
6834	1-1/16"	
6836	1-1/8"	
6838	1-3/16"	
6840	1-1/4"	
Cardboard Carto	ิท	













**** MADE IN USA

(12)

(6)



14 PIECES-6 PT. STANDARD IMPACT SOCKET SET SET NUMBER 610

(JJ)

NUMBER	DESCRIPTION	PART NUMBER	DESCRIPTION	
	3/4"	6840	1-1/4"	
	13/16"	6842	1-5/16"	
	7/8"	6844	1-3/8"	
	15/16"	6846	1-7/16"	
	1"	6848	1-1/2"	
	1-1/16"	6852	1-5/8"	
	1-1/8"	22	Metal Box	
	1-3/16"			



14 PIECES-6 PT. STANDARD IMPACT SOCKET SET SET NUMBER 610-MC

PART NUMBER	DESCRIPTION	PART NUMBER	DESCRIPTION
6824	3/4"	6840	1-1/4"
6826	13/16"	6842	1-5/16"
6828	7/8"	6844	1-3/8"
6830	15/16"	6846	1-7/16"
6832	1"	6848	1-1/2"
6834	1-1/16"	6852	1-5/8"
6836	1-1/8"	610-CASE	Blow Mold Case*
6838	1-3/16"		

*Storage cases available for individual purchase.



8 PIECES-6 PT. DEEP IMPACT SOCKET SET Set number 608

PART NUMBER	DESCRIPTION	
6928	7/8"	
6930	15/16"	
6932	1"	
6934	1-1/16"	
6936	1-1/8"	

PART NUMBER	DESCRIPTION		
6940	1-1/4"		
6942	1-5/16"		
6948	1-1/2"		
Cardboard Carton			



5 PIECES-STANDARD IMPACT HEX BIT SOCKET SET SET NUMBER 606

PART NUMBER	DESCRIPTION	PA
6218	9/16"	62
6220	5/8"	62
6224	3/4"	Са

PART NUMBER	DESCRIPTION
6228	7/8"
6232	1"
Cardboard Cartor	1

ADE IN US

(6)

6

(6)







68-28mm

(U)



5 PIECES-STANDARD METRIC IMPACT HEX BIT SOCKET SET SET NUMBER 607

19 PIECES-6 PT. STANDARD METRIC IMPACT SOCKET SET

PART NUMBER	DESCRIPTION	PART NUMBER	DESCRIPTION	
62-14mm	14mm	62-22mm	22mm	
62-17mm	17mm	62-24mm	24mm	
62-19mm	19mm	Cardboard Car	ton	



SET NUMBE	ET NUMBER 655		
PART NUMBER	DESCRIPTION	PART NUMBER	DESCRIPTION
68-17mm	17mm	68-29mm	29mm
68-19mm	19mm	68-30mm	30mm
68-20mm	20mm	68-32mm	32mm
68-21mm	21mm	68-33mm	33mm
68-22mm	22mm	68-34mm	34mm
68-23mm	23mm	68-35mm	35mm
68-24mm	24mm	68-36mm	36mm
68-26mm	26mm	68-38mm	38mm
68-27mm	27mm	68-41mm	41mm

Cardboard Box



288888

14 PIECES-6 PT. DEEP METRIC IMPACT SOCKET SET **SET NUMBER 660**

PART NUMBER	DESCRIPTION	PART NUMBER
69-19mm	19mm	69-32mm
69-21mm	21mm	69-33mm
69-22mm	22mm	69-35mm
69-23mm	23mm	69-36mm
69-24mm	24mm	69-38mm
69-26mm	26mm	69-41mm
69-27mm	27mm	Cardboard Box
69-30mm	30mm	

28mm

PART NUMBER	DESCRIPTION
69-32mm	32mm
69-33mm	33mm
69-35mm	35mm
69-36mm	36mm
69-38mm	38mm
69-41mm	41mm
Cardboard Box	



**** MADE IN US/ VIV

6









3/4" DRIVE RATCHETS, RENEWAL KITS & FLEX HANDLES



3/4" SOCKETS, RATCHETS & ATTACHMENTS

RATCHETS

Drop forged, one-piece handle. Handle design allows operator to "feel" the fastener. Precision machined 45 tooth head gives long life and short arc swing. Kit is easily removed for cleaning or replacement.

PART NUMBER	DESCRIPTION	OVERALL LENGTH
6400	Knurled Steel Handle	24"
36400	Black Knurled Steel Handle	24"
6425	Long Black Knurled Steel Handle	42"
Meets or exceed	ds ASME B107.110.	
6400	6425	36400



RENEWAL KIT

PART NUMBER	DESCRIPTION
6402	45 Tooth, 6400 Ratchet
36402	For 6425, 36400 Ratchet—Black

Note: When cleaning your ratchet re-lubricate with light oil only.

Meets or exceeds ASME B107.110.



FLEX HANDLES

Steel pin and tension washer construction for added strength. No binding or locked joint.

PART NUMBER	DESCRIPTION	OVERALL LENGTH
6435	Knurled Steel Handle	23"
36435	Black Knurled Steel Handle	23"











3/4" DRIVE HANDLES & ATTACHMENTS





BULL BAR

2-set screw locking position head-knurled grip 24" length. Extra strength for heavy-duty applications. 1,000 ft. lbs

PART NUMBER	DESCRIPTION
6440	24"
6441	Repair Kit for 6440

Meets or exceeds ASME B107.110



SLIDING T

Head held in place by friction ball so it can slide to ends of bar with no overhang. Works in tighter places.

PARTNUMBER	LENGTH	
6443	17-1/2"	

Meets or exceeds ASME B107.110.

EXTENSIONS

PART NUMBER	DESCRIPTION
6403	3-1/2"
6408	8"
6416	16"

ADAPTOR

For interchange of sockets and attachments from one drive size to another.

PART NUMBER	DESCRIPTION	LENGTH
6450	3/4" F x 1/2" M	2-1/8"

Meets or exceeds ASME B107.110. Guarantee does not apply.



UNIVERSAL

Steel pin and tension washer construction for added strength. No binding or locked joint.

PART NUMBER	LENGTH
6475	3-13/16"

Meets or exceeds ASME B107.110.



WRIGHTTOOL.COM



















IMPACT UNIVERSAL JOINT

(IJ)

PART NUMBER	DESCRIPTION	RET RING	OVERALL LENGTH	00
6800	Universal	6581	3-1/2"	1-7/8"

Meets or exceeds ASME B107.110.



IMPACT ADAPTORS

PA	ART NUMBER	DESCRIPTION	RET RING	LENGTH
6	900	3/4" F x 1/2" M	6580	2-1/8"
6	901	3/4" F x 1" M	6581	2-1/2"

Meets or exceeds ASME B107.110. Guarantee does not apply.



WRIGHTTOOL.COM

IMPACT EXTENSIONS

PART NUMBER	DESCRIPTION	RET RING
6907	7"	6581
6910	10"	6581
6913	13"	6581
69E24	24"	6581
69E36	36"	6581













3/4" DRIVE IMPACT ATTACHMENTS





3/4" DRIVE RET RING® ONE-PIECE SOCKET RETAINERS

Conveniently replaces "O" Rings and Pins. See individual part numbers for size.

PART NUMBER	I.D.
6580	1-1/4"
6581	1-7/16"
6582	1-5/8"
6582A	1-3/4"

PART NUMBER	I.D.
6582C	2"
6582B	2-1/8"
6582D	2-1/4"

REFERENCE DIAGRAMS



STEP I

WRIGHTTOOL.COM

Place Socket Retainer over square driver. Place Socket on square driver aligning retention holes. Hold center pin of Retainer between thumb and index finger, and insert it through retention holes



STEP II

Push center pin of Socket Retainer all the way in.



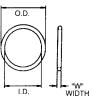
Pull O-ring of Socket Retainer up into groove on Socket.

STEP III

"O" RINGS AND PINS AS AN ALTERNATIVE TO RET RINGS

RET RING	RET RING ID	"O" RING	"O" RING WIDTH	"O" RING ID	PIN	PIN OD	PIN LENGTH
-	-	6574	1/8"	1-1/8"	6573	3/16"	1-1/16"
6580	1-1/4"	6575	1/8"	1-1/4"	6576	3/16"	1-1/4"
6581	1-7/16"	6577	1/8"	1-7/16"	6576	3/16"	1-1/4"
6582	1-5/8"	6578	1/8"	1-5/8"	6576	3/16"	1-1/4"
6582A	1-3/4"	8577	1/8"	1-3/4"	8576	3/16"	1-3/4"
6582C	2"	8577	1/8"	1-3/4"	8576	3/16"	1-3/4"
6582B	2-1/8"	8578	1/8"	2-1/8"	8580	3/16"	2-1/8"
6582D	2-1/4"	8578	1/8"	2-1/8"	8580	3/16"	2-1/8"















3/4" DRIVE SOCKETS



6 PT. DEEP	PT. DEEP SOCKETS 6					
PART NUMBER	NOM. SIZE	SHAPE	L	DS	00	BD
6524	3/4"	II	3-1/2"	1-15/64"	1-19/64"	1/2"
6526	13/16"	П	3-1/2"	1-19/64"	1-19/64"	1/2"
6528	7/8"	П	3-1/2"	1-3/8"	1-3/8"	17/32"
6530	15/16"	II	3-1/2"	1-27/64"	1-27/64"	9/16"
6532	1"	П	3-1/2"	1-15/32"	1-15/32"	19/32"
6534	1-1/16"	III	3-1/2"	1-37/64"	1-7/16"	2-1/2"
6536	1-1/8"	III	3-1/2"	1-21/32"	1-7/16"	2-31/64"
6538	1-3/16"	III	3-1/2"	1-23/32"	1-32/64"	2-15/32"
6540	1-1/4"	III	3-1/2"	1-55/64"	1-1/2"	2-7/16"
6542	1-5/16"	III	3-1/2"	1-29/32"	1-9/16"	2-27/64"
6544	1-3/8"	III	3-1/2"	1-29/32"	1-9/16"	2-13/32"
6546	1-7/16"	III	3-1/2"	2-1/16"	1-43/64"	2-3/8"
6548	1-1/2"	III	3-1/2"	2-3/32"	1-43/64"	2-23/64"
6552	1-5/8"	Ш	3-1/2"	2-7/32"	1-39/64"	2-5/16"

Meets or exceeds ASME B107.110. Refer to reference diagrams on page 227.

(U)

12 PT. STANDARD SOCKETS

PART NUMBER	NOM. SIZE	SHAPE	L	DS	00	BD
6124	3/4"	I	2"	1-15/64"	1-19/64"	1/2"
6126	13/16"	П	2"	1-19/64"	1-19/64"	1/2"
6128	7/8"	II	2"	1-3/8"	1-3/8"	1/2"
6130	15/16"	II	2"	1-13/32"	1-13/32"	35/64"
6132	1"	II	2-1/32"	1-15/32"	1-15/32"	1-1/32"
6134	1-1/16"	Ш	2-1/16"	1-9/16"	1-29/64"	1-3/64"
6136	1-1/8"	Ш	2-1/8"	1-43/64"	1-29/64"	1-5/64"
6138	1-3/16"	Ш	2-1/8"	1-23/32"	1-29/64"	1-1/16"
6140	1-1/4"	111	2-3/16"	1-27/32"	1-37/64"	1-7/64"
6142	1-5/16"	Ш	2-1/4"	1-29/32"	1-37/64"	1-5/32"
6144	1-3/8"	111	2-1/4"	1-29/32"	1-37/64"	1-1/8"
6146	1-7/16"	111	2-5/16"	2-1/16"	1-37/64"	1-11/64"
6148	1-1/2"	111	2-5/16"	2-3/32"	1-39/64"	1-5/32"
6150	1-9/16"	Ш	2-7/16"	2-3/32"	1-39/64"	1-1/4"
6152	1-5/8"	111	2-1/2"	2-7/32"	1-39/64"	1-19/64"
6154	1-11/16"	111	2-1/2"	2-5/16"	1-5/8"	1-9/32"
6156	1-3/4"	111	2-21/32"	2-25/64"	1-43/64"	1-13/32"
6158	1-13/16"	111	2-13/16"	2-1/2"	1-3/4"	1-35/64"
6160	1-7/8"	Ш	2-7/8"	2-19/32"	1-3/4"	1-37/64"
6164	2"	111	3"	2-11/16"	1-3/4"	1-11/16"
6166	2-1/16"	111	3-1/32"	2-47/64"	1-61/64"	1-45/64"
6168	2-1/8"	111	3-1/16"	2-55/64"	1-61/64"	1-23/32"
6170	2-3/16"	111	3-1/16"	2-55/64"	1-61/64"	1-11/16"
6172	2-1/4"	111	3-3/16"	3-1/32"	1-61/64"	1-51/64"
6176	2-3/8"	III'	3-1/4"	3-1/32"	1-61/64"	2"

Meets or exceeds ASME B107.110. Refer to reference diagrams on page 227.



WARNING: WEAR SAFETY GOGGLES USER AND BYSTANDER









(12)

3/4" SOCKETS, RATCHETS & ATTACHMENTS

3/4" DRIVE SOCKETS



(12)

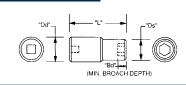
1
1

12 PT. STAND	ARD METRIC	SOCKETS
--------------	------------	---------

PART NUMBER	NOM. SIZE	SHAPE	L	DS	00	BD
61-19mm	19mm	I	50.80	31.34	32.94	12.7
61-20mm	20mm	П	50.80	32.13	32.13	12.70
61-21mm	21mm	II	50.80	32.94	32.94	12.70
61-22mm	22mm	П	50.80	34.14	34.14	12.70
61-23mm	23mm	П	50.80	34.52	34.52	13.49
61-24mm	24mm	II	50.80	34.93	34.93	13.89
61-25mm	25mm	П	51.21	36.53	36.53	14.30
61-26mm	26mm	П	51.21	37.31	37.31	26.08
61-27mm	27mm	III	52.39	40.08	36.91	26.59
61-28mm	28mm	Ш	53.98	40.87	36.91	28.41
61-29mm	29mm	III	53.98	42.06	36.91	28.08
61-30mm	30mm	III	53.98	42.88	36.91	27.75
61-31mm	31mm	III	55.58	44.45	40.08	29.02
61-32mm	32mm	III	55.58	46.43	40.08	28.68
61-33mm	33mm	III	57.15	48.39	40.08	28.68
61-34mm	34mm	III	57.15	48.39	40.08	28.68
61-35mm	35mm	III	57.15	48.41	40.08	28.58
61-36mm	36mm	Ш	58.74	51.59	40.08	30.52
61-38mm	38mm	III	60.33	53.19	41.28	31.43
61-40mm	40mm	III	63.50	53.34	41.91	22.75
61-41mm	41mm	III	64.29	56.36	40.87	34.39
61-42mm	42mm	III	65.10	56.36	40.87	34.87
61-43mm	43mm	Ш	65.10	58.80	41.53	36.00
61-46mm	46mm	III	73.03	60.33	44.45	41.47
61-50mm	50mm	III	76.20	66.27	44.45	43.31
61-54mm	54mm	III	77.80	72.24	49.23	43.66
61-55mm	55mm	III	80.16	72.62	49.23	45.60
61-58mm	58mm	III	82.55	75.41	49.23	46.99
61-60mm	60mm	Ш	82.55	79.38	49.23	46.32

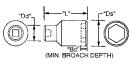
Meets or exceeds ASME B107.110.

REFERENCE DIAGRAMS









SHAPE I

WRIGHTTOOL.COM







"Dd" & "Ds'

bb





WRIGHT 😡

(IJ)

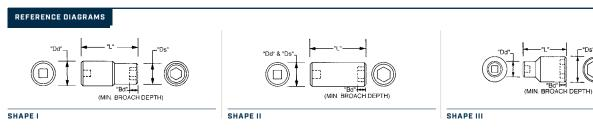
12 PT. STANDARD IMPACT SOCKETS



62

PART NUMBER	NOM. SIZE	RET RING	SHAPE	L	DS	00	BD
67H18	9/16"	6581	I	2-3/32"	1"	1-5/8"	21/64"
67H2O	5/8"	6581	1	2-3/32"	1-3/32"	1-5/8"	9/32"
67H22	11/16"	6581	1	2-3/32"	1-11/64"	1-5/8"	5/16"
67H24	3/4"	6581	1	2-3/32"	1-15/64"	1-5/8"	9/16"
67H26	13/16"	6581	1	2-1/8"	1-3/8"	1-5/8"	39/64"
67H28	7/8"	6581		2-1/8"	1-1/2"	1-5/8"	39/64"
67H30	15/16"	6581	1	2-1/8"	1-9/16"	1-5/8"	19/32"
67H32	1"	6581	II	2-1/8"	1-5/8"	1-5/8"	35/64"
67H34	1-1/16"	6581	11	2-1/8"	1-11/16"	1-11/16"	1-7/64"
67H36	1-1/8"	6582	II	2-1/8"	1-3/4"	1-3/4"	1-3/32"
67H38	1-3/16"	6582A	II	2-1/8"	1-7/8"	1-7/8"	1-1/16"
67H40	1-1/4"	6582A	П	2-1/8"	2"	2"	1-3/64"
67H42	1-5/16"	6582A	II	2-1/8"	2"	2"	1-1/32"
67H44	1-3/8"	6582A	III	2-1/4"	2-1/8"	1-29/32"	1-1/8"
67H46	1-7/16"	6582A	III	2-1/4"	2-1/8"	1-29/32"	1-1/8"
67H48	1-1/2"	6582A	Ш	2-1/2"	2-5/16"	1-29/32"	1-23/64"
67H50	1-9/16"	6582A	Ш	2-1/2"	2-13/32"	1-29/32"	1-11/32"
67H52	1-5/8"	6582A	III	2-1/2"	2-7/16"	1-29/32"	1-5/16"
67H54	1-11/16"	6582A	Ш	2-5/8"	2-1/2"	1-29/32"	1-27/64"
67H56	1-3/4"	6582A	111	2-5/8"	2-1/2"	1-29/32"	1-13/32"
67H58	1-13/16"	6582A	Ш	2-5/8"	2-5/8"	1-29/32"	1-3/8"
67H60	1-7/8"	6582A	Ш	2-3/4"	2-23/32"	1-29/32"	1-31/64"
67H64	2"	6582A	Ш	2-7/8"	2-3/4"	1-29/32"	1-9/16"
67H66	2-1/16"	6582A	Ш	2-7/8"	2-7/8"	1-29/32"	1-35/64"
67H68	2-1/8"	6582A	Ш	3-1/16"	3"	1-29/32"	1-23/32"
67H70	2-3/16"	6582A	Ш	3-3/16"	3"	1-29/32"	1-13/16"
67H72	2-1/4"	6582A	Ш	3-3/16"	3-1/16"	1-29/32"	1-51/64"
67H76	2-3/8"	6582A	III	3-1/2"	3-1/4"	1-29/32"	2-1/16"

Meets or exceeds ASME B107.110.















(IJ)





PART NUMBER	NOM. SIZE	RET RING	SHAPE	L	DS	00	BD
67H-17mm	17mm	6581	I	48.51	29.85	41.15	9.53
67H-19mm	19mm	6581		48.51	31.55	41.15	14.30
67H-20mm	20mm	6581	I	48.51	34.04	41.15	15.47
67H-21mm	21mm	6581	I	50.80	34.77	41.15	15.47
67H-22mm	22mm	6581		50.80	36.83	41.15	14.30
67H-23mm	23mm	6581		50.80	41.02	41.02	12.70
67H-24mm	24mm	6581	I	50.80	41.15	41.15	14.30
67H-25mm	25mm	6581		50.80	41.15	41.15	14.30
67H-26mm	26mm	6581	I	50.80	41.15	41.15	17.48
67H-27mm	27mm	6581	II	53.98	42.75	42.75	17.48
67H-28mm	28mm	6581	II	53.98	44.45	44.45	27.83
67H-29mm	29mm	6581	II	53.98	46.02	46.02	28.08
67H-30mm	30mm	6581	II	53.98	47.75	47.75	27.75
67H-31mm	31mm	6582	II	53.98	47.75	47.75	27.08
67H-32mm	32mm	6582	II	53.98	50.80	50.80	27.08
67H-33mm	33mm	6582	II	53.98	50.80	50.80	26.75
67H-34mm	34mm	6582	II	53.98	52.58	52.58	26.41
67H-35mm	35mm	6582		57.15	53.98	45.72	29.26
67H-36mm	36mm	6582		57.15	56.64	48.26	28.92
67H-38mm	38mm	6582A		57.15	58.72	45.72	28.26
67H-40mm	40mm	6582A		57.15	61.93	45.72	33.61
67H-41mm	41mm	6582A	III	63.50	62.99	48.26	33.61
67H-42mm	42mm	6582A	III	64.26	63.50	48.26	34.87
67H-43mm	43mm	6582A		66.68	65.02	48.26	36.12
67H-46mm	46mm	6582A		66.68	69.09	48.26	35.12
67H-50mm	50mm	6582A		69.85	73.41	48.26	36.96
67H-55mm	55mm	6582A	111	77.85	79.63	48.82	47.00

Meets or exceeds ASME B107.110. Refer to reference diagrams on page 228.



WRIGHTTOOL.COM









3/4" SOCKETS, RATCHETS & ATTACHMENTS



12 PT. DEEP METRIC IMPACT SOCKETS										
PART NUMBER	NOM. SIZE	RET RING	SHAPE	L	DS	00	BD			
69H-19mm	19mm	6581	I	82.55	31.55	41.15	11.13			
69H-21mm	21mm	6581	I	82.55	34.77	41.15	11.51			
69H-22mm	22mm	6581	I	82.55	36.83	41.15	12.70			
69H-23mm	23mm	6581	I	82.55	38.86	41.15	12.70			
69H-24mm	24mm	6581	I	82.55	39.70	41.15	14.30			
69H-26mm	26mm	6582	I	88.90	41.15	44.45	63.42			
69H-27mm	27mm	6582	1	88.90	42.75	44.45	63.10			
69H-30mm	30mm	6582	II	88.90	47.75	47.75	62.09			
69H-32mm	32mm	6582	II	88.90	50.80	50.80	61.42			
69H-33mm	33mm	6582	II	88.90	50.80	50.80	61.09			
69H-35mm	35mm	6582	III	88.90	53.98	48.26	61.12			
69H-36mm	36mm	6582	III	88.90	56.64	48.26	60.67			
69H-38mm	38mm	6582A	III	88.90	58.67	48.77	60.01			
69H-41mm	41mm	6582A	III	88.90	62.99	48.26	59.01			
69H-43mm	43mm	6582A	III	88.90	65.02	48.26	58.34			

Meets or exceeds ASME B107.110. Refer to reference diagrams on page 231.

(IJ)













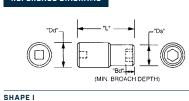
6

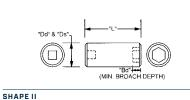
6 PT. STANDARD IMPACT SOCKETS

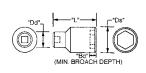
(IJ)

							<u> </u>
PART NUMBER	NOM. SIZE	RET RING	SHAPE	L	DS	00	BD
6818	9/16"	6581	I	2-3/32"	1"	1-5/8"	21/64"
6820	5/8"	6581		2-3/32"	1-3/32"	1-5/8"	9/32"
6822	11/16"	6581		2-3/32"	1-5/32"	1-5/8"	5/16"
6824	3/4"	6581	I	2-3/32"	1-1/4"	1-5/8"	9/16"
6826	13/16"	6581	I	2-1/8"	1-3/8"	1-5/8"	39/64"
6828	7/8"	6581	I	2-1/8"	1-1/2"	1-5/8"	39/64"
6830	15/16"	6581	I	2-1/8"	1-9/16"	1-5/8"	19/32"
6832	1"	6581	II	2-1/8"	1-5/8"	1-5/8"	35/64"
6834	1-1/16"	6581	II	2-1/8"	1-11/16"	1-11/16"	1-7/64"
6836	1-1/8"	6582	П	2-1/8"	1-3/4"	1-3/4"	1-3/32"
6838	1-3/16"	6582A	П	2-1/8"	1-7/8"	1-7/8"	1-1/16"
6840	1-1/4"	6582A	П	2-1/8"	2"	2"	1-3/64"
6842	1-5/16"	6582A	П	2-1/8"	2-1/16"	2-1/16"	1-1/32"
6844	1-3/8"	6582A	III	2-1/4"	2-1/8"	1 29/32"	1-1/8"
6846	1-7/16"	6582A	III	2-1/4"	2-13/57"	1-29/32"	1-1/8"
6848	1-1/2"	6582A	Ш	2-1/2"	2-5/16"	1-29/32"	1-23/64"
6850	1-9/16"	6582A	III	2-1/2"	2-13/32"	1-29/32"	1-11/32"
6852	1-5/8"	6582A	III	2-1/2"	2-31/64"	1-29/32"	1-5/16"
6854	1-11/16"	6582A	Ш	2-5/8"	2-9/16"	1-29/32"	1-27/64"
6856	1-3/4"	6582A	Ш	2-5/8"	2-41/64"	1-29/32"	1-13/32"
6858	1-13/16"	6582A	III	2-5/8"	2-23/32"	1-29/32"	1-3/8"
6860	1-7/8"	6582A	Ш	2-3/4"	2-13/16"	1-29/32"	1-31/64"
6862	1-15/16"	6582A	Ш	2-3/4"	2-57/64"	1-29/32"	1-15/32"
6864	2"	6582A	III	2-7/8"	2-31/32"	1-29/32"	1-9/16"
6890	2-1/16"	6582A	Ш	2-7/8"	3-3/64"	1-29/32"	1-35/64"
6892	2-1/8"	6582A	III	3-1/16"	3-9/64"	1-29/32"	1-23/32"
6894	2-3/16"	6582A	III	3-3/16"	3-7/32"	1-29/32"	1-13/16"
6896	2-1/4"	6582A	Ш	3-3/16"	3-19/64"	1-29/32"	1-51/64"
6898	2-3/8"	6582A	III	3-1/4"	3-29/64"	1-29/32"	2-1/16"
68100	2-7/16"	6582C	Ш	3-1/4"	3-17/32"	2-1/4"	1-15/16"
68102	2-1/2"	6582C	III	3-1/4"	3-17/32"	2-1/4"	1-15/16"
68104	2-9/16"	6582C	III	3-1/4"	3-19/32"	2-1/4"	1-7/8"
68106	2-5/8"	6582C	Ш	3-1/4"	3-43/64"	2-1/4"	1-7/8"
68108	2-11/16"	6582C	III	3-1/2"	3-3/4"	2-1/4"	1-7/8"
68110	2-3/4"	6582C	Ш	3-1/2"	3-13/16"	2-1/4"	2"
68112	2-13/16"	6582C	III	3-1/2"	3-57/64"	2-1/4"	2"
68114	2-7/8"	6582C	III	3-1/2"	3-61/64"	2-1/4"	2"
68116	2-15/16"	6582C	Ш	3-3/4"	4-1/32"	2-1/4"	2-1/4"
68118	3"	6582C	Ш	3-3/4"	4-7/64"	2-1/4"	2-1/4"

REFERENCE DIAGRAMS







WRIGHT 😡

WRIGHTTOOL.COM















6

6 PT. STANDARD METRIC IMPACT SOCKETS

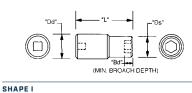
(IJ)

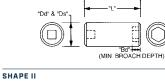
PART NUMBER	NOM. SIZE	RET RING	SHAPE	L	DS	00	BD
68-17mm	17mm	6581	I	48.51	29.85	41.15	9.53
68-18mm	18mm	6581	I	48.51	31.24	41.15	9.53
68-19mm	19mm	6581	I	48.51	31.55	41.15	14.30
68-20mm	20mm	6581	I	48.51	34.04	41.15	15.47
68-21mm	21mm	6581	I	50.80	34.77	41.15	15.47
68-22mm	22mm	6581	I	50.80	36.83	41.15	14.30
68-23mm	23mm	6581	II	50.80	41.02	41.02	12.70
68-24mm	24mm	6581	II	50.80	41.15	41.15	14.30
68-26mm	26mm	6581	П	50.80	41.15	41.15	17.48
68-27mm	27mm	6581	П	53.98	42.75	42.75	17.48
68-28mm	28mm	6581	П	53.98	44.45	44.45	27.83
68-29mm	29mm	6581	II	53.98	46.02	46.02	28.08
68-30mm	30mm	6581	II	53.98	47.75	47.75	27.75
68-31mm	31mm	6581	П	53.95	47.75	47.75	27.08
68-32mm	32mm	6582	П	53.98	50.80	50.80	27.08
68-33mm	33mm	6582	111	53.98	50.80	50.80	26.75
68-34mm	34mm	6582	111	53.98	52.58	52.58	26.41
68-35mm	35mm	6582	111	57.15	53.98	45.72	29.26
68-36mm	36mm	6582	111	57.15	56.64	45.72	28.92
68-38mm	38mm	6582A	111	57.15	58.67	45.72	28.26
68-40mm	40mm	6582A	111	63.50	61.98	45.72	34.00
68-41mm	41mm	6582A	111	63.50	62.99	48.26	33.61
68-42mm	42mm	6582A	111	65.07	63.50	48.26	34.87
68-43mm	43mm	6582A	111	66.68	65.02	48.26	36.12
68-46mm	46mm	6582A	111	66.68	69.09	48.26	35.12
68-50mm	50mm	6582A		69.85	73.41	48.26	36.96

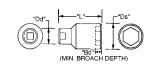
Meets or exceeds ASME B107.110.

REFERENCE DIAGRAMS

WRIGHTTOOL.COM







WRIGHT 😡









SHAPE III



6 PT. DEEP IMPACT SOCKETS

(U)



(6)

3/4" SOCKETS, RATCHETS & ATTACHMENTS



PART NUMBER	NOM. SIZE	RET RING	SHAPE	L	DS	00	BD
6918	9/16"	6581	I	3-7/64"	1"	1-5/8"	21/64"
6920	5/8"	6581	- I	3-7/64"	1-7/64"	1-5/8"	3/8"
6922	11/16"	6581	I.	3-7/64"	1-11/64"	1-5/8"	3/8"
6924	3/4"	6581	I.	3-7/64"	1-1/4"	1-5/8"	9/16"
6926	13/16"	6581	I	3-7/64"	1-3/8"	1-5/8"	39/64"
6928	7/8"	6581	I.	3-7/64"	1-1/2"	1-5/8"	39/64"
6930	15/16"	6581	I.	3-7/64"	1-9/16"	1-5/8"	19/32"
6932	1"	6581	П	3-7/64"	1-5/8"	1-5/8"	35/64"
6934	1-1/16"	6581	П	3-1/2"	1-11/16"	1-11/16"	2-31/6
6936	1-1/8"	6582	П	3-1/2"	1-3/4"	1-3/4"	2-15/3
6938	1-3/16"	6582A	П	3-1/2"	1-27/32"	1-27/32"	2-7/16'
6940	1-1/4"	6582A	П	3-1/2"	1-59/64"	1-59/64"	2-27/6
6942	1-5/16"	6582A	II	3-1/2"	2"	2"	2-1/2"
6944	1-3/8"	6582A	Ш	3-1/2"	2-1/16"	1-29/32"	2-13/3
6946	1-7/16"	6582A	Ш	3-1/2"	2-5/32"	1-29/32"	2-3/8"
6948	1-1/2"	6582A	Ш	3-1/2"	2-15/64"	1-29/32"	2-23/6
6950	1-9/16"	6582A	Ш	3-1/2"	2-5/16"	1-29/32"	2-11/3
6952	1-5/8"	6582A	Ш	3-1/2"	2-13/32"	1-29/32"	2-5/16
6954	1-11/16"	6582A	Ш	3-1/2"	2-31/64"	1-29/32"	2-19/6
6956	1-3/4"	6582A	Ш	3-1/2"	2-9/16"	1-29/32"	2-9/32
6958	1-13/16"	6582A	Ш	3-1/2"	2-41/64"	1-29/32"	2-1/4"
6960	1-7/8"	6582A	Ш	3-1/2"	2-23/32"	1-29/32"	2-15/6
6962	1-15/16"	6582A	Ш	3-1/2"	2-13/16"	1-29/32"	2-7/32'
6964	2"	6582A	Ш	3-3/4"	2-57/64"	1-29/32"	2-25/6
6966	2-1/16"	6582A	III	3-3/4"	2-31/32"	1-29/32"	2-7/16'
6968	2-1/8"	6582A	Ш	3-3/4"	3-3/64"	1-29/32"	2-7/16'
69100	2-3/16"	6582A	Ш	4-1/4"	3-9/64"	1-29/32"	2-1/2"
69102	2-1/4"	6582A	Ш	4-1/4"	3-7/32"	1-29/32"	2-1/2"
69104	2-5/16"	6582A	Ш	4-1/4"	3-19/64"	1-29/32"	2-1/2"
69106	2-3/8"	6582A	Ш	4-1/4"	3-3/8"	1-29/32"	2-1/2"
69108	2-7/16"	6582C	Ш	4-1/4"	3-29/64"	2-1/4"	2-1/2"
69110	2-1/2"	6582C	Ш	4-1/4"	3-17/32"	2-1/4"	2-7/8"
69112	2-9/16"	6582C	Ш	4-1/4"	3-19/32"	2-1/4"	2-7/8"
69114	2-5/8"	6582C	111	4-1/4"	3-43/64"	2-1/4"	2-7/8"
69116	2-11/16"	6582C	III	4-1/2"	3-3/4"	2-1/4"	3"
69118	2-3/4"	6582C	III	4-1/2"	3-13/16"	2-1/4"	3"
69120	2-13/16"	6582C	III	4-1/2"	3-57/64"	2-1/4"	3"
69122	2-7/8"	6582C	III	4-1/2"	3-31/32"	2-1/4"	3"
69124	2-15/16"	6582C	Ш	4-3/4"	4-1/32"	2-1/4"	3-1/4"
69126	3"	6582C	Ш	4-3/4"	4-7/64"	2-1/4"	3-1/4"

Meets or exceeds ASME B107.110. Refer to reference diagrams on page 232.











(12)



12 PT. DEEP IMPACT SOCKETS

(IJ)

							-
PART NUMBER	NOM. SIZE	RET RING	SHAPE	L	DS	00	BD
6969	9/16"	6581		3-1/4"	1"	1-5/8"	21/64"
6970	5/8"	6581	1	3-1/4"	1-3/32"	1-5/8"	3/8"
6972	11/16"	6581		3-1/4"	1-5/32"	1-5/8"	3/8"
6974	3/4"	6581	1	3-1/4"	1-1/4"	1-5/8"	7/16"
6976	13/16"	6581	1	3-1/4"	1-3/8"	1-5/8"	29/64"
6978	7/8"	6581		3-1/4"	1-1/2"	1-5/8"	1/2"
6980	15/16"	6581	1	3-1/4"	1-9/16"	1-5/8"	35/64"
6982	1"	6581	II	3-1/4"	1-5/8"	1-5/8"	35/64"
6998	1-1/2"	6581	III	3-1/2"	2-5/16"	1-29/32"	7/8"

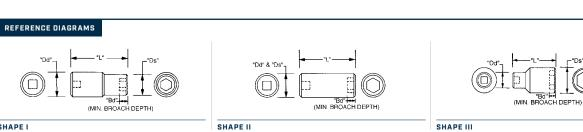
Meets or exceeds ASME B107.110.

6 PT. DEEP METRIC IMPACT SOCKETS

WRIGHTTOOL.COM

							U
PART NUMBER	NOM. SIZE	RET RING	SHAPE	L	DS	00	BD
69-19mm	19mm	6581	1	78.97	31.75	41.28	11.13
69-21mm	21mm	6581	1	78.97	34.93	41.28	11.51
69-22mm	22mm	6581	I.	78.97	34.93	41.28	12.70
69-23mm	23mm	6581	I.	78.97	38.89	41.28	12.70
69-24mm	24mm	6581	I.	78.97	39.70	41.28	14.30
69-26mm	26mm	6582	I.	88.90	41.28	44.45	63.42
69-27mm	27mm	6582	I	88.90	42.88	44.45	63.10
69-30mm	30mm	6582A	Ш	88.90	47.75	47.75	62.09
69-31mm	31mm	6582A	II	88.90	45.72	45.72	60.00
69-32mm	32mm	6582A	II	88.90	50.80	50.80	61.42
69-33mm	33mm	6582A	II	88.90	50.80	50.80	61.09
69-34mm	34mm	6582A	П	88.90	52.58	52.58	60.00
69-35mm	35mm	6582A	III	88.90	53.98	48.26	61.12
69-36mm	36mm	6582A	III	88.90	53.98	48.26	60.67
69-38mm	38mm	6582A	III	88.90	58.75	48.26	60.01
69-41mm	41mm	6582A	III	88.90	61.93	48.26	59.01
69-43mm	43mm	6582A	III	88.90	63.50	48.26	58.34
69-46mm	46mm	6582A	III	88.90	68.58	48.26	60.00
69-50mm	50mm	6582A	III	95.25	73.41	48.26	60.00

Meets or exceeds ASME B107.110.



SHAPE I











6



 $\textcircled{\blue}{\blue}$

8 PT. DOUBLE SOUARE IMPACT (RAILROAD) SOCKETS

(1)

PART NUMBER	NOM. SIZE	RET RING	SHAPE	L	DS	00	BD
6865	3/4"	6581	П	2-1/8"	1-5/8"	1-5/8"	1/2"
6866	13/16"	6581	П	2-1/8"	1-11/16"	1-11/16"	1/2"
6868	7/8"	6582	П	2-1/8"	1-3/4"	1-3/4"	1-7/64"
6870	15/16"	6582	II	2-1/8"	1-13/16"	1-13/16"	1-5/64"
6872	1"	6582A	П	2-1/8"	2"	2"	1-3/64"
6874	1-1/16"	6582A	III	2-1/4"	2-1/8"	1-29/32"	1-5/32"
6876	1-1/8"	6582A	III	2-1/4"	2-1/4"	1-29/32"	1-1/8"
6878	1-3/16"	6582A	III	2-1/2"	2-5/16"	1-29/32"	1-11/32"
6880	1-1/4"	6582A	III	2-1/2"	2-7/16"	1-29/32"	1-21/32"
6882	1-5/16"	6582A	III	2-5/8"	2-1/2"	1-29/32"	1-27/64"
6886	1-7/16"	6582A	III	2-3/4"	2-11/32"	1-29/32"	1-1/2"

Meets or exceeds ASME B107.110. Refer to reference diagrams on page 234.

BUDD WHEEL IMPACT SOCKETS

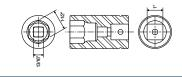
PART NUMBER	NOM. SIZE	RET RING	SHAPE	L	DS	00	BD
6893	13/16" Sq. Std. Length Budd Wheels	6581	V	2-1/4"	1-5/8"	1-5/8"	5/8"
6991	1-1/2" Hex x 13/16" Sq. Long Length Combination Socket Budd Wheels	6582B	V	3-13/16"	2-1/4"	2-1/4"	3/4"
6993	13/16" Sq. Long Length Budd Wheels	6582	V	3-1/8"	1-25/32"	1-25/32"	5/8"

Meets or exceeds ASME B107.110.

WRIGHTTOOL.COM



REFERENCE DIAGRAMS



SHAPE V









3/4" DRIVE IMPACT SOCKETS & HEX BIT SOCKETS





SOUARE BUDD WHEEL METRIC IMPACT SOCKETS

Ы

PART NUMBER	NOM. SIZE	RET RING	SHAPE	L	DS	00	BD	
68-87mm	17mm Sq. Std. Length	6581	П	55.56	41.28	41.28	15.66	
68-91mm	21mm Sq. Std. Length	6581	П	55.56	41.28	41.28	15.66	

Meets or exceeds ASME B107.110. Refer to reference diagrams on page 235.

IMPACT HEX BIT SOCKETS

PART NUMBER	NDM. Size	RET Ring	SHAPE	OVERALL LENGTH (L)	BIT Length (L1)	DIAMETER SOCKET END DS	DIAMETER DRIVE END DD	REPLACEMENT Bit
6218	9/16"	6581	IV	3-9/32"	1-3/16"	1"	1-5/8"	6218B
6220	5/8"	6581	IV	3-1/4"	1-3/16"	1-3/32	1-5/8"	6220B
6224	3/4"	6581	IV	3-11/32"	1-5/16"	1-15/64"	1-5/8"	6224B
6228	7/8"	6581	IV	3-1/2"	1-7/16"	1-1/2"	1-5/8"	6228B
6232	1"	6581	IV	3-5/8"	1-9/16"	1-5/8"	1-5/8"	6232B

REPLACEMENT BIT



IMPACT METRIC HEX BIT SOCKETS

PART	NOM.	RET		OVERALL LENGTH	BIT LENGTH	DIAMETER Socket	DIAMETER DRIVE	REPLACEMENT
NUMBER 62-14mm	size 14mm	6581	IV	[L] 83.34	(L1) 35.00	25.40	41.28	BIT 62M14B
62-17mm	17mm	6581	IV	83.34	35.00	30.16	41.28	62M17B
62-19mm	19mm	6581	IV	83.34	35.00	31.75	41.28	62M19B
62-22mm	22mm	6581	IV	95.25	35.00	34.93	41.28	62M22B
62-24mm	24mm	6581	IV	95.25	35.00	39.69	41.28	62M24B

Meets or exceeds ASME B107.110. Refer to reference diagrams on page 235.

Meets or exceeds ASME B107.110. Refer to reference diagrams on page 235.











3/4" DRIVE BALL JOINT IMPACT SOCKETS



BALL JOINT IMPACT SOCKETS

PART NUMBER	NOM. SIZE	SHAPE	L	DS	00	BD	
6888	1-7/8"	III	2-3/32"	2-7/16"	1-21/32"	3/8"	
6889	2-1/8"	III	2-3/32"	2-23/32"	1-15/16"	7/16"	

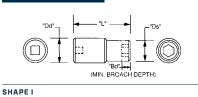
(IJ)

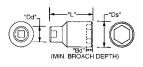
Meets or exceeds ASME B107.110.



REFERENCE DIAGRAMS

WRIGHTTOOL.COM





WARNING: WEAR SAFETY GOGGLES USER AND BYSTANDER

SHAPE III

SHAPE IV

SHAPE II

"Dd" & "Ds

"Dd"-

23





STOP





(MIN. BROACH DEPTH)

"L1"

.





I" DRIVE SETS



29 PIECES - 12 PT. STANDARD SOCKET SET **SET NUMBER 829**

(U)

PART NUMBER

8146

8148

8152

8154

8156

8158

8160

8162

8164 8168

8170

8172

8174 8176

8178



(12)

DESCRIPTION	PART NUMBER	DESCRIPTION
1-7/16"	8180	2-1/2"
1-1/2"	8182	2-9/16"
1-5/8"	8184	2-5/8"
1-11/16"	8188	2-3/4"
1-3/4"	8190	2-13/16"
1-13/16"	8194	2-15/16"
1-7/8"	8196	3"
1-15/16"	8197	3-1/8"
2"	8400	Ratchet
2-1/8"	8408	8" Extension
2-3/16"	8417	17" Extension
2-1/4"	8435	Flex Handle
2-5/16"	8440	Bull Bar
2-3/8"	8443	Sliding T
2-7/16"	299	Metal Box

21 PIECES - 12 PT. STANDARD SOCKET SET **SET NUMBER 821**

PART NUMBER	DESCRIPTION	PART NUMBER	DESCRIPTION
8146	1-7/16"	8176	2-3/8"
8148	1-1/2"	8180	2-1/2"
8152	1-5/8"	8184	2-5/8"
8154	1-11/16"	8188	2-3/4"
8156	1-3/4"	8194	2-15/16"
8158	1-13/16"	8197	3-1/8"
8160	1-7/8"	8400	Ratchet
8164	2"	8408	8" Extension
8168	2-1/8"	8417	17" Extension
8170	2-3/16"	8443	Sliding T
8172	2-1/4"	299	Metal Box

(12)















I" DRIVE RATCHETS, RENEWAL KITS & HANDLES



RATCHETS

WRIGHTTOOL.COM

Drop forged, one-piece handle. Handle design allows operator to "feel" the fastener. Precision-machined 45 tooth head gives long life and short arc swing. Kit is easily removed for cleaning or replacement.

PART NUMBER	DESCRIPTION	OVERALL LENGTH
8400	Knurled Steel Handle	30"
38400	Black Knurled Steel Handle	30"
8425	Long Black Knurled Steel Handle	42"

Meets or exceeds ASME B107.110.





RENEWAL KIT

PART NUMBER	DESCRIPTION
8402	45 Tooth, 8400 Ratchet
38402	For 8425, 38400 Ratchet – Black

Meets or exceeds ASME B107.110.

NOTE: When cleaning your ratchet re-lubricate with light oil only.



FLEX HANDLES

Steel pin and tension washer construction for added strength. No binding or locked joint.

PART NUMBER	DESCRIPTION
8435	26"

Meets or exceeds ASME B107.110.



SLIDING T

Head held in place by friction ball so it can slide to ends of bar with no overhang. Works in tighter places.

PART NUMBER LENGTH

8443

Meets or exceeds ASME B107.110.

22"











I" DRIVE HANDLES, EXTENSIONS & IMPACT ATTACHMENTS





BULL BAR

2-position drive square. Used at end or center of handle. Secured with socket head screw.

PART NUMBER	DESCRIPTION
8440	30" Bull Bar, Stopping Points 1-5/16" and 13-11/16"
8441	Repair Kit for 8440

Meets or exceeds ASME B107.110.

L





EXTENSIONS

PART NUMBER	DESCRIPTION	
8408	8"	
8417	17"	

Meets or exceeds ASME B107.110.

IMPACT UNIVERSAL JOINT

PART NUMBER	DESCRIPTION	RET RING	LENGTH	00
8800	Universal	6581A	4-1/2"	2-1/2"

Meets or exceeds ASME B107.110.



IMPACT ADAPTORS

PART NUMBER	DESCRIPTION	RET RING	LENGTH
8900	1" F x 3/4" M	6583	2-3/4"
8902	1" F x 1-1/2" M	6584	3-1/2"

Meets or exceeds ASME B107.110. Guarantee does not apply.



IMPACT EXTENSIONS

PART NUMBER	DESCRIPTION	RET RING
8907	7"	6581A
8910	10"	6581A
8913	13"	6581A
89E24	24"	6581A

Meets or exceeds ASME B107.110.



WRIGHTTOOL.COM

WARNING: WEAR SAFETY GOGGLES USER AND BYSTANDER







I" DRIVE IMPACT ATTACHMENTS





I" DRIVE RET RING® ONE-PIECE SOCKET RETAINERS

Conveniently replaces "O" Rings and Pins. See individual part numbers for size.

PART NUMBER	I.D.
6583	1-3/4"
6581A	2"
6584	2-1/8"
6585	2-1/4"
6586	2-1/2"
10019CG	2-5/8"
6587	3-1/8"

REFERENCE DIAGRAMS



Place Socket Retainer over square driver. Place Socket on square driver aligning retention holes. Hold center pin of Retainer between thumb and index finger, and insert it through retention holes



STEP II

Push center pin of Socket Retainer all the way in.

IJ



Pull O-ring of Socket Retainer up into groove on Socket.

STEP III

STEPI

"O" RINGS AND PINS AS AN ALTERNATIVE TO RET RINGS

RET RING	RET RING ID	"O" RING	"O" RING WIDTH	"O" RING ID	PIN	PIN OD	PIN LENGTH
6583	1-3/4"	8577	1/8"	1-3/4"	8576	3/16"	1-3/4"
6581A	2"	8577	1/8"	1-3/4"	8576	3/16"	1-3/4"
6584	2-1/8"	8578	1/8"	2-1/8"	8580	3/16"	2-1/8"
6585	2-1/4"	8578	1/8"	2-1/8"	8580	3/16"	2-1/8"
6586	2-1/2"	8578	1/8"	2-1/8"	8580	3/16"	2-1/8"
10019CG	2-5/8"	No "O" Ring	available		No Pin avai	lable	
6587	3-1/8"	No "O" Ring	available		No Pin avai	lable	

















I" DRIVE SOCKETS



PART NUMBER	NOM. SIZE	SHAPE	L	DS	00	BD
8134	1-1/16"	П	2-9/32"	1-41/64"	1-41/64"	5/8"
8136	1-1/8"	П	2-9/32"	1-11/16"	1-11/16"	21/32"
8138	1-3/16"	П	2-9/32"	1-49/64"	1-49/64"	21/32"
8140	1-1/4"	П	2-9/32"	1-53/64"	1-53/64"	3/4"
8142	1-5/16"	П	2-11/32"	1-57/64"	1-57/64"	49/64"
8144	1-3/8"	Ш	2-7/16"	1-61/64"	1-3/4"	25/32"
8146	1-7/16"	Ш	2-1/2"	2"	1-3/4"	7/8"
8148	1-1/2"	Ш	2-9/16"	2-9/64"	1-3/4"	55/64"
8150	1-9/16"	Ш	2-5/8"	2-13/64"	1-3/4"	1"
8152	1-5/8"	Ш	2-11/16"	2-1/4"	1-3/4"	1"
8154	1-11/16"	Ш	2-3/4"	2-25/64"	1-15/16"	1"
8156	1-3/4"	Ш	2-13/16"	2-33/64"	1-15/16"	1-3/32"
8158	1-13/16"	Ш	2-7/8"	2-37/64"	1-15/16"	1-1/8"
8160	1-7/8"	Ш	2-15/16"	2-41/64"	2-1/4"	1-1/8"
8162	1-15/16"	Ш	3"	2-3/4"	2-1/4"	1-7/32"
8164	2"	Ш	3"	2-3/4"	2-1/4"	1-7/32"
8166	2-1/16"	Ш	3-1/16"	2-61/64"	2-1/4"	1-7/32"
8168	2-1/8"	Ш	3-1/16"	2-61/64"	2-1/4"	1-3/8"
8170	2-3/16"	Ш	3-9/32"	3"	2-1/4"	1-3/8"
8172	2-1/4"	Ш	3-9/32"	3-5/64"	2-1/4"	1-3/8"
8174	2-5/16"	Ш	3-9/32"	3-11/64"	2-1/4"	1-3/8"
8176	2-3/8"	Ш	3-5/16"	3-1/4"	2-1/4"	1-3/8"
8178	2-7/16"	Ш	3-3/8"	3-5/16"	2-1/4"	1-3/8"
8180	2-1/2"	Ш	3-7/16"	3-3/8"	2-1/4"	1-3/8"
8182	2-9/16"	Ш	3-1/2"	3-3/8"	2-1/4"	1-1/2"
8184	2-5/8"	Ш	3-9/16"	3-9/16"	2-1/4"	1-3/4"
8188	2-3/4"	Ш	3-13/16"	3-23/32"	2-43/64"	1-3/4"
8190	2-13/16"	Ш	3-13/16"	3-27/32"	2-43/64"	1-3/4"
8194	2-15/16"	Ш	3-7/8"	3-31/32"	2-43/64"	2"
8196	3"	Ш	4-3/16"	4-1/32"	2-43/64"	2"
8197	3-1/8"	Ш	4-3/16"	4-3/16"	2-43/64"	2-13/64"
8198	3-3/8"	111	4-1/2"	4-35/64"	2-43/64"	2-13/64"
8199	3-1/2"	111	4-1/2"	4-35/64"	2-43/64"	2-13/64

(U)

Meets or exceeds ASME B107.110.



"Dd'

SHAPE I

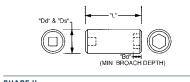


WRIGHTTOOL.COM





"Dd"_



WARNING: COMFORT OR PLASTIC GRIPS DO NOT PROTECT AGAINST ELECTRIC SHOCK



WARNING: WEAR SAFETY GOGGLES USER AND BYSTANDER

11



"Ds'

WARNING: TOOL SAFETY INFO READ PAGES 376-379

F==

(MIN. BROACH DEPTH)

"Bd"

STOP



"Ds'

WRIGHT 😡



MADE IN USA



WARNING: HAND USE ONLY, NOT FOR IMPACT USE





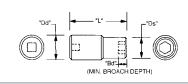
(12)

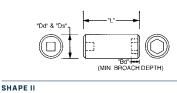


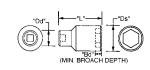
PART NUMBER	NDM. SIZE	RET RING	SHAPE	L	DS	00	BD
8724	3/4"	6583	1	2-1/4"	1-7/16"	2"	7/16"
8728	7/8"	6583	1	2-13/32"	1-17/32"	2"	1/2"
8730	15/16"	6583	1	2-7/16"	1-9/16"	2"	1/2"
8732	1"	6583	1	2-17/32"	1-3/4"	2"	35/64"
8734	1-1/16"	6583	1	2-9/16"	1-3/4"	2"	5/8"
8736	1-1/8"	6583	1	2-9/16"	1-13/16"	2"	21/32"
8740	1-1/4"	6583	П	2-11/16"	2-1/16"	2-1/16"	3/4"
8742	1-5/16"	6583	П	2-11/16"	2-1/16"	2-1/16"	49/64"
8744	1-3/8"	6581A	Ш	2-11/16"	2-5/32"	2-3/32"	25/32"
8746	1-7/16"	6581A	Ш	2-11/16"	2-1/4"	2-3/32"	7/8"
8748	1-1/2"	6581A	Ш	2-11/16"	2-1/4"	2-3/32"	55/64"
8752	1-5/8"	6581A	Ш	2-11/16"	2-1/2"	2-3/32"	1"
8754	1-11/16"	6581A	Ш	2-11/16"	2-1/2"	2-3/32"	1"
8756	1-3/4"	6584	Ш	2-11/16"	2-3/4"	2-3/8"	1-3/32"
8760	1-7/8"	6584	Ш	2-13/16"	2-3/4"	2-3/8"	1-1/8"
8764	2"	6584	Ш	3"	2-63/64"	2-3/8"	1-7/32"
8766	2-1/16"	6584	Ш	3"	2-63/64"	2-3/8"	1-7/32"
8772	2-1/4"	6584	III	3-3/16"	3-1/4"	2-3/8"	1-3/8"
8776	2-3/8"	6584	Ш	3-1/4"	3-1/2"	2-3/8"	1-3/8"

Meets or exceeds ASME B107.110.









SHAPE I

WRIGHTTOOL.COM









SHAPE III



12 PT. STANDARD IMPACT SOCKETS

(IJ)

(U)



PART NUMBER	NOM. SIZE	RET RING	SHAPE	L	DS	00	BD
8824	3/4"	6583	I	2-1/4"	1-7/16"	2"	7/16"
8826	13/16"	6583	I	2-1/4"	1-7/16"	2"	29/64"
8828	7/8"	6583	1	2-13/32"	1-17/32"	2"	1/2"
8830	15/16"	6583	1	2-7/16"	1-9/16"	2"	1/2"
8832	1"	6583	I	2-17/32"	1-21/32"	2"	35/64"
8834	1-1/16"	6583	1	2-9/16"	1-3/4"	2"	5/8"
8836	1-1/8"	6583	I	2-9/16"	1-13/16"	2"	21/32"
8838	1-3/16"	6583	1	2-11/16"	1-31/32"	2-1/16"	21/32"
8840	1-1/4"	6583	11	2-11/16"	2-1/16"	2-1/16"	3/4"
8842	, 1-5/16"	6583	П	2-11/16"	2-3/32"	2-3/32"	49/64"
8844	1-3/8"	6581A	III	2-11/16"	2-5/32"	2-7/64"	25/32"
8846	1-7/16"	6581A	III	2-11/16"	2-15/64"	2-7/64"	7/8"
8848	1-1/2"	6581A	III	2-11/16"	2-23/64"	2-7/64"	55/64"
8850	1-9/16"	6584		2-11/16"	2-31/64"	2-15/64"	55/64"
8852	1-5/8"	6584		2-11/16"	2-9/16"	2-15/64"	1"
8854	1-11/16"	6584		2-11/16"	2-39/64"	2-15/64"	1"
8856	1-3/4"	6585		2-11/16"	2-47/64"	2-27/64"	1-3/32"
8858	1-13/16"	6585		2-11/16"	2-25/32"	2-27/64"	1-1/8"
8860	1-7/8"	6585		2-13/16"	2-13/16"	2-27/64"	1-1/8"
8862	1-15/16"	6585		3"	2-29/32"	2-27/64"	1-1/8"
8864	2"	6585		3"	2-31/32"	2-27/64"	1-7/32"
8866	2-1/16"	6585		3"	3-1/16"	2-27/64"	1-7/32"
8868	2-1/8"	6585		3"	3-1/8"	2-27/64"	1-7/32"
8870	2-3/16"	6585		3-3/16"	3-15/64"	2-27/64"	1-3/8"
8872	2-1/4"	6585		3-3/16"	3-19/64"	2-27/64"	1-3/8"
8874	2-5/16"	6585		3-3/16"	3-25/64"	2-27/64"	1-3/8"
8876	2-3/8"	6585		3-1/4"	3-31/64"	2-27/64"	1-3/8"
8878	2-7/16"	6585		3-9/32"	3-17/32"	2-27/64"	1-3/8"
8880	2-1/2"	6585		3-5/16"	3-37/64"	2-27/64"	1-3/8"
8882	2-9/16"	6586		3-5/16"	3-23/32"	2-47/64"	1-3/8"
8884	2-5/8"	6586		3-15/32"	3-3/4"	2-47/64"	1-1/2"
8886	2-11/16"	6586		3-15/32"	3-53/64"	2-47/64"	1-1/2"
8888	2-3/4"	6586		3-9/16"	3-29/32"	2-47/64"	1-3/4"
8890	2-13/16"	6586		3-11/16"	4"	2-47/64"	1-3/4"
8892	2-7/8"	6586		3-3/4"	4-1/16"	2-47/64"	1-3/4"
8894	2-15/16"	6586		3-3/4"	4-1/8"	2-47/64"	1-3/4"
8896	3"	6586	 	3-3/4	4-15/64"	2-47/64"	2"
8897	3-1/8"	6586		3-15/16"	4-11/32"	2-47/64"	
8897A	3-1/8	6586	 	4-1/16"	3-7/32"	3-7/32"	1-15/16 2"
						-	2"
8898	3-3/8"	6586		4-3/16" 4-5/16"	3-1/4"	3-1/4"	
	3-1/2"	6586		4-5/16	3-1/4"	3-1/4"	2-13/64
88116	3-5/8"	6587		4-3/4 5"	4-7/8"	3-1/4"	2-1/2"
88120	3-3/4"	6587			4-63/64"	3-1/4"	2-1/2"
88124	3-7/8"	6587		5-1/4"	5-7/64"	3-1/4"	2-1/2"
88128	4"	6587		5-3/8"	5-1/4"	3-1/4"	2-1/2"
88132	4-1/8"	6587		5-3/8"	5-25/64"	3-1/4"	2-19/32
88136	4-1/4"	6587	III	5-1/2"	5-17/32"	3-1/4" 3-1/4"	2-3/4"









(IJ)

6 PT. STANDARD METRIC IMPACT SOCKETS



(6)

I" SOCKETS, RATCHETS & ATTACHMENTS



0 P I. 3 I AN			PACI 90	UVE 19			
PART NUMBER	NOM. SIZE	RET RING	SHAPE	L	DS	00	BD
88-19mm	19mm	6583	I	57.15	36.58	50.93	11.10
88-21mm	21mm	6583	I.	57.94	37.97	50.93	11.71
88-22mm	22mm	6583	I	57.94	38.89	50.93	12.45
88-23mm	23mm	6583	1	57.94	40.01	50.93	12.70
88-24mm	24mm	6583	I	57.94	41.15	50.93	14.00
88-26mm	26mm	6583	I	60.33	43.43	50.93	14.61
88-27mm	27mm	6583	I	65.07	44.45	50.93	15.90
88-28mm	28mm	6583	I	65.07	45.72	50.93	16.26
88-29mm	29mm	6583	I	65.07	46.99	50.93	16.66
88-30mm	30mm	6583	П	68.25	50.80	50.80	16.66
88-32mm	32mm	6583	П	68.25	52.53	52.53	19.05
88-33mm	33mm	6583	П	68.25	53.34	53.34	19.43
88-34mm	34mm	6583	П	68.25	53.34	53.34	20.02
88-35mm	35mm	6581A	III	68.25	54.61	53.59	20.12
88-36mm	36mm	6581A	Ш	68.25	56.90	53.59	21.46
88-37mm	37mm	6581A	III	68.25	59.31	53.59	22.28
88-38mm	38mm	6581A	III	68.25	59.94	53.59	22.28
88-41mm	41mm	6584	III	68.25	64.01	56.77	24.92
88-42mm	42mm	6584	III	68.25	65.02	56.77	25.40
88-43mm	43mm	6584	III	68.25	66.17	56.77	25.40
88-46mm	46mm	6585	III	68.25	70.61	61.47	28.63
88-47mm	47mm	6585	III	70.99	70.61	61.47	29.13
88-48mm	48mm	6585	III	70.99	71.37	61.47	29.51
88-50mm	50mm	6585	III	76.20	73.91	61.47	30.00
88-52mm	52mm	6585	III	76.20	77.72	61.47	30.99
88-54mm	54mm	6585	III	76.20	79.38	61.47	30.96
88-55mm	55mm	6585	III	80.90	82.55	61.47	33.55
88-56mm	56mm	6585	III	80.90	83.69	61.47	34.93
88-58mm	58mm	6585	III	80.90	86.11	61.47	35.03
88-60mm	60mm	6585	III	82.17	88.39	61.47	35.41
88-63mm	63mm	6586	III	83.69	91.44	61.47	35.41
88-65mm	65mm	6586	III	84.20	94.23	69.47	38.35
88-67mm	67mm	6586	Ш	88.01	94.23	69.47	38.35
88-70mm	70mm	6586	III	88.90	99.31	68.96	41.30
88-75mm	75mm	6586	III	95.25	104.90	69.47	44.25
88-80mm	80mm	6586	III	100.08	110.24	69.47	47.19
88-85mm	85mm	6586	III	106.43	118.11	69.47	50.14
88-90mm	90mm	6586	III	109.60	121.67	69.47	53.11
88-95mm	95mm	6587		127.00	127.51	82.55	56.06
88-100mm	100mm	6587	III	130.30	133.22	82.55	59.00
88-110mm	110mm	6587		142.24	144.78	82.55	64.90
88-115mm	115mm	6587	III	142.88	150.11	82.55	67.84

Meets or exceeds ASME B107.110. Refer to reference diagrams on page 243.









(IJ)

6 PT. DEEP IMPACT SOCKETS



(h)



8924 8926	3/4"	0500					
8926	- 1	6583	I	4"	1-7/16"	2"	7/16"
0020	13/16"	6583	I	4"	1-7/16"	2"	29/64"
8928	7/8"	6583	I	4"	1-17/32"	2"	1/2"
8930	15/16"	6583	I	4"	1-9/16"	2"	1/2"
8932	1"	6583		4"	1-21/32"	2"	35/64"
8933	1-1/16"	6583		4"	1-3/4"	2"	5/8"
8936	1-1/8"	6583	I	4"	1-13/16"	2"	21/32"
8938	1-3/16"	6583	1	4"	1-31/32"	2-1/16"	21/32"
8939	1-1/4"	6583	II	4"	2-1/16"	2-1/16"	3/4"
8942	1-5/16"	6583	II	4"	2-1/16"	2-1/16"	49/64"
8944	1-3/8"	6581A		4"	2-5/32"	2-1/8"	25/32"
8946	1-7/16"	6581A	111	4"	2-1/4"	2-1/8"	7/8"
8948	1-1/2"	6581A		4"	2-1/4"	2-1/8"	55/64"
8950	1-9/16"	6584		4"	2-1/2"	2-1/4"	55/64"
8952	1-5/8"	6584		4"	2-1/2"	2-1/4"	1"
8954	1-11/16"	6584		4"	2-1/2"	2-1/4"	1"
8956	1-3/4"	6585		4-1/16"	2-3/4"	2-7/16"	1-3/32"
8958	1-13/16"	6585		4-1/8"	2-3/4"	2-7/16"	1-1/8"
8960	1-7/8"	6585		4-3/16"	2-3/4"	2-7/16"	1-1/8"
8962	1-15/16"	6585	111	4-1/4"	2-63/64"	2-7/16"	1-1/8"
8964	2"	6585		4-5/16"	2-63/64"	2-7/16"	1-7/32"
8966	2-1/16"	6585		4-3/8"	2-63/64"	2-7/16"	1-7/32"
8968	2-1/8"	6585		4-7/16"	3-5/32"	2-7/16"	1-7/32"
8970	2-3/16"	6585		4-1/2"	3-1/4"	2-7/16"	1-3/8"
8972	2-1/4"	6585		4-21/32"	3-1/4"	2-7/16"	1-3/8"
8974	2-5/16"	6585		4-23/32"	3-13/32"	2-7/16"	1-3/8"
8976	2-3/8"	6585		4-3/4"	3-1/2"	2-7/16"	1-3/8"
8978	2-7/16"	6585		4-3/4"	3-17/32"	2-27/64"	1-3/8"
8980	2-1/2"	6585		4-7/8"	3-19/32"	2-7/16"	1-3/8"
8981	2-9/16"	6586		4-7/8"	3-23/32"	2-3/4"	1-3/8"
8984	2-5/8"	6586		4-7/8"	3-3/4"	2-3/4"	1-1/2"
8988	2-3/4"	6586		5"	3-53/64"	2-3/4"	1-3/4"
8990	2-13/16"	6586		5"	4"	2-3/4"	1-3/4"
8992		6586			4"	2-3/4	
	2-7/8"	6586		5"	4"		1-3/4"
8994	2-15/16" 3"	6586	 	5"		2-3/4"	1-3/4" 2"
8996					4-3/16"	2-3/4"	
89100	3-1/8"	6586 6586		5-1/2"	4-3/16"	2-3/4"	1-15/16' 2"
89104	3-1/4"			5-5/8"	4-17/32"	2-3/4"	2"
89108	3-3/8"	6586		5-3/4"	4-17/32"	2-3/4"	
89112	3-1/2"	6586		6"	4-3/4"	2-3/4"	2-13/64
89116	3-5/8"	6587		6-1/8"	4-55/64"	3-1/4"	2-1/2"
89120	3-3/4"	6587		6-1/4"	5"	3-1/4"	2-1/2"
89124	3-7/8"	6587		6-3/8"	5-7/64"	3-1/4"	2-1/2"
89128	4"	6587		6-1/2"	5-1/4"	3-1/4"	2-1/2"
89132	4-1/8"	6587		6-3/4"	5-3/8"	3-1/4"	2-19/32
89136	4-1/4"	6587	111	7"	5-17/32"	3-1/4"	2-3/4"

Meets or exceeds ASME B107.110. Refer to reference diagrams on page 248.











(12)



12 PT. DEEP IMPACT SOCKETS

							\smile
PART NUMBER	NOM. SIZE	RET RING	SHAPE	L	DS	00	BD
8982	1"	6583	1	4"	1-3/4"	2"	35/64"
8986	1-1/8"	6583	I	4"	1-13/16"	2"	21/32"

Meets or exceeds ASME B107.110. Refer to reference diagrams on page 248.

(U)



WRIGHTTOOL.COM

6 PT. DEEP IMPACT METRIC SOCKETS 6										
PART NUMBER	NOM. SIZE	RET RING	SHAPE	L	DS	00	BD			
89-23mm	23mm	6583	1	101.60	39.70	50.93	12.70			
89-24mm	24mm	6583	1	101.60	39.70	50.93	14.00			
89-27mm	27mm	6583	I	101.60	44.45	50.93	15.90			
89-28mm	28mm	6583	1	101.60	46.02	50.93	16.26			
89-30mm	30mm	6583	1	101.60	50.17	52.53	16.66			
89-32mm	32mm	6583	П	101.60	52.53	52.53	19.05			
89-33mm	33mm	6583	П	101.60	52.53	52.53	19.43			
89-34mm	34mm	6583	П	101.60	52.53	52.53	20.02			
89-35mm	35mm	6581A	Ш	101.60	57.15	53.59	20.12			
89-36mm	36mm	6581A	III	101.60	57.15	53.59	21.46			
89-37mm	37mm	6581A	Ш	101.60	57.15	53.59	22.28			
89-38mm	38mm	6581A	Ш	101.60	57.15	53.59	22.28			
89-41mm	41mm	6584	Ш	101.60	63.50	56.77	24.92			
89-42mm	42mm	6584	Ш	101.60	63.50	56.77	25.40			
89-43mm	43mm	6584	Ш	101.60	63.50	56.77	25.40			
89-46mm	46mm	6585	Ш	104.78	69.85	61.47	28.63			
89-47mm	47mm	6585	Ш	104.78	69.85	61.47	29.13			
89-50mm	50mm	6585	Ш	107.95	75.69	61.47	30.00			
89-52mm	52mm	6585	Ш	111.13	75.69	61.47	30.99			
89-55mm	55mm	6585	Ш	114.30	82.55	61.47	33.55			
89-56mm	56mm	6585	Ш	117.48	82.55	61.47	34.93			
89-60mm	60mm	6585	Ш	120.65	88.90	61.47	35.41			
89-65mm	65mm	6586	Ш	123.83	94.23	69.47	38.35			
89-70mm	70mm	6586	Ш	127.00	97.28	69.47	41.30			
89-75mm	75mm	6586	Ш	133.35	101.98	69.47	44.25			
89-80mm	80mm	6586	Ш	139.70	106.05	69.47	47.19			
89-85mm	85mm	6586	Ш	146.05	115.32	69.47	50.14			
89-90mm	90mm	6586	Ш	152.40	120.52	69.47	53.11			
89-95mm	95mm	6587	Ш	158.75	127.13	82.55	56.06			
89-100mm	100mm	6587	Ш	165.10	133.22	82.55	59.00			
89-105mm	105mm	6587	Ш	171.45	136.78	82.55	61.95			
89-110mm	110mm	6587	Ш	177.80	143.89	82.55	64.90			
89-115mm	115mm	6587	III	184.15	147.45	82.55	67.84			

Meets or exceeds ASME B107.110. Refer to reference diagrams on page 248.





WARNING: COMFORT OR PLASTIC GRIPS DO NOT PROTECT AGAINST ELECTRIC SHOCK





WARNING: ALWAYS USE A RET RING® WHEN WORKING WITH IMPACT PRODUCTS



I" DRIVE IMPACT SOCKETS



 $\textcircled{\blue}{\blue}$

(3)



8 PT. DOUBLE SQUARE IMPACT (RAILROAD) SOCKETS

(U)

PART NUMBER	NOM. SIZE	RET RING	SHAPE	L	DS	00	BD
8807	7/8"	6583	I	2-9/16"	1-3/4"	2"	1/2"
8808	1"	6583	П	2-11/16"	2-1/16"	2-1/16"	35/64"
8809	1-1/8"	6583	III	2-11/16"	2-1/4"	2-1/16"	21/32"
8810	1-3/16"	6583	III	2-11/16"	2-1/4"	2-1/16"	21/32"
8810A	1-5/16"	6583	III	2-11/16"	2-1/2"	2-1/16"	49/64"
8811	1-3/8"	6583	III	2-11/16"	2-1/2"	2-1/16"	25/32"
8811A	1-7/16"	6584	III	2-11/16"	2-3/4"	2-5/16"	7/8"
8812	1-1/2"	6584	III	2-11/16"	2-3/4"	2-5/16"	55/64"
8813	1-5/8"	6584	III	3-1/2"	3-1/16"	2-5/16"	1"
8815	1-13/16"	6585	III	3-1/2"	3-1/4"	2-7/16"	1-1/8"
8816A	2"	6585	III	3-1/2"	3-1/2"	2-7/16"	1-7/32"
8817	2-3/16"	6586	Ш	3-1/2"	3-3/4"	2-3/4"	1-3/8"

Meets or exceeds ASME B107.110.

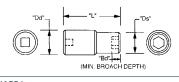
8 PT. DOUBLE SQUARE DEEP IMPACT (RAILROAD) SOCKETS



PART NUMBER	NOM. SIZE	RET RING	SHAPE	L	DS	00	BD
8924R	3/4"	6583	1	4"	1-21/32"	2"	7/16"
8928R	7/8"	6583	I	4"	1-13/16"	2"	1/2"
8934R	1-1/16"	6583	II	4"	2-1/16"	2-1/16"	5/8"
8936R	1-1/8"	6581A	III	4"	2-1/4"	2-1/8"	21/32"
8938R	1-3/16"	6581A	III	4"	2-1/4"	2-1/8"	21/32"
8942R	1-5/16"	6584	III	4"	2-1/2"	2-1/4"	49/64"
8946R	1-7/16"	6585	III	4"	2-3/4"	2-7/16"	7/8"
8952R	1-5/8"	6585	III	4"	2-63/64"	2-7/16"	1"
8970R	2-3/16"	6586	Ш	4-1/2"	3-53/64"	2-3/4"	1-3/8"

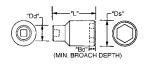
Meets or exceeds ASME B107.110.

REFERENCE DIAGRAMS





WRIGHTTOOL.COM

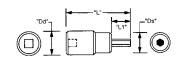


STOP

WARNING: WEAR SAFETY GOGGLES USER AND BYSTANDER "Dd" & "Ds" DD" & "Ds" (MIN BROACH DEPTH)

SHAPE II

SHAPE IV











I" DRIVE TRUCK WHEEL SOCKETS & IMPACT ATTACHMENTS



BUDD WHEEL IMPACT SOCKETS

PART NUMBER	NOM. SIZE	RET RING	SHAPE	L	DS	00	BD
8991	1-1/2" Hex x 13/16" Sq. Long Length Comb. Socket Budd Wheels	6584	II	3-13/16"	2-1/4"	3-3/16"	19/32"
8893	13/16" Sq. Std. Length Budd Wheels	6583	II	2-9/16"	2"	2-9/32"	9/16"
8934	1-1/16"	6583	1	4-1/4"	1-43/64"	2"	2-3/8"
8940	1-1/4"	6583	1	4-1/4"	1-27/32"	2-1/16"	2-7/8"
8995	15/16" Sq. Std. Length Budd Wheels	6583	II	2-9/16"	2"	2-9/16"	5/8"

Meets or exceeds ASME B107.110. Refer to reference diagrams on page 248.

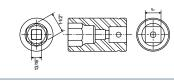
SQUARE BUDD WHEEL METRIC IMPACT SOCKETS

(U)

PART NUMBER	NOM. SIZE	RET RING	SHAPE	L	DS	00	BD
88-87mm	17mm sq.	6583	V	65.10	50.80	50.80	15.88
88-91mm	21mm sq.	6583	V	65.10	50.80	50.80	15.88

Meets or exceeds ASME B107.110.

REFERENCE DIAGRAMS



SHAPE V

WRIGHTTOOL.COM



IMPACT HEX BIT SOCKETS

PART NUMBER	NDM. Size	RET Ring	SHAPE	OVERALL Length (L)	BIT Length (L1)	DIAMETER SOCKET END DS	DIAMETER DRIVE END DD	REPLACEMENT BIT
8220	5/8"	6583	IV	3-15/16"	1-27/32"	2"	2"	6220B
8224	3/4"	6583	IV	4-1/2"	2-3/8"	2"	2"	6224B
8228	7/8"	6583	IV	4-7/8"	2-9/16"	2"	2"	6228B
8232	1"	6583	IV	5-5/16"	3"	2"	2"	6232B
8240	1-1/4"	6581A	IV	5-3/4"	3-3/8"	2-7/64"	2-7/64"	8240B

Meets or exceeds ASME B107.110. Refer to reference diagrams on page 248.











* * * * * MADE IN US

I-I/2" DRIVE IMPACT ATTACHMENTS



IMPACT ADAPTORS

μ

PART NUMBER	DESCRIPTION	RET RING	LENGTH
84900	1-1/2" F x 1" M	84575	4-5/16"
84901	1-1/2" F x 2-1/2" M	84575	4-3/8"

Meets or exceeds ASME B107.110. Guarantee does not apply.



IMPACT UNIVERSA	L
------------------------	---

PART NUMBER	DIAMETER	RET RING	LENGTH
84800	3-5/8"	84575	6-3/8"

Meets or exceeds ASME B107.110.



IMPACT EXTENSIONS

PART NUMBER	DIAMETER	RET RING	
84908	8"	84575	
84912	12"	84575	
84915	15"	84575	

Meets or exceeds ASME B107.110.



I-1/2" DRIVI	E RET RING®	ONE-PIECE SOCKET RET
PART NUMBER	I.D.	PART NUMBER

PART NUMBER	1.0.
84577	3-7/8"
84578	4-3/8"

AINERS

REFERENCE DIAGRAMS



STEP I

WRIGHTTOOL.COM

Place Socket Retainer over square driver. Place Socket on square driver aligning retention holes. Hold center pin of Retainer between thumb and index finger, and insert it through retention holes



84575

84576

Push center pin of Socket Retainer all the way in.

2-7/8"

3-3/8"



Pull O-ring of Socket Retainer up into groove on Socket.

STEP II



STEP III

ADE IN US









I-I/2" DRIVE IMPACT SOCKETS

(IJ)



PART	NOM.	RET					
NUMBER		RING	SHAPE	L	DS	00	BD
84821	1-5/16"	84575	I	3-5/32"	2-3/4"	3-1/4"	3/4"
84822	1-3/8"	84575	I.	3-5/32"	2-3/4"	3-1/4"	25/32"
84823	1-7/16"	84575	I	3-3/16"	2-3/4"	3-1/4"	7/8"
84824	1-1/2"	84575	I	3-1/4"	2-7/8"	3-1/4"	15/16"
84825	1-9/16"	84575	I	3-1/4"	2-7/8"	3-1/4"	1"
84826	1-5/8"	84575	I	3-5/16"	3"	3-1/4"	1-1/16"
84827	1-11/16"	84575	I	3-5/16"	3"	3-1/4"	1-1/16"
84828	1-3/4"	84575	I	3-3/8"	3-1/8"	3-1/4"	1-1/8"
84829	1-13/16"	84575	I	3-7/16"	3-1/8"	3-1/4"	1-5/32"
84830	1-7/8"	84575	I	3-5/8"	3-1/8"	3-1/4"	1-3/16"
84831	1-15/16"	84575	I	3-5/8"	3-1/8"	3-1/4"	1-7/32"
84832	2"	84575		3-3/4"	3-7/16"	3-7/16"	1-1/4"
84833	2-1/16"	84575		3-3/4"	3-7/16"	3-7/16"	1-5/16"
84834	2-1/8"	84575	11	3-13/16"	3-1/2"	3-1/2"	1-11/32"
84835	2-3/16"	84575		3-13/16"	3-1/2"	3-1/2"	1-3/8"
84836	2-1/4"	84576	Ш	3-7/8 "	3-3/4"	3-3/4"	1-13/32"
84837	2-5/16"	84576	11	3-15/16"	3-3/4"	3-3/4"	1-15/32"
84838	2-3/8"	84576		4"	3-3/4"	3-3/4"	1-1/2"
84839	2-7/16"	84576	Ш	4-3/32"	3-7/8"	3-3/4"	1-9/16"
84840	2-1/2"	84576	Ш	4-1/8"	3-7/8"	3-3/4"	1-19/32"
84841	2-9/16"	84576	III	4-3/16"	4"	3-3/4"	1-5/8"
84842	2-5/8"	84576	Ш	4-1/4"	4"	3-3/4"	1-21/32"
84843	2-11/16"	84576	Ш	4-5/16"	4-3/32"	3-3/4"	1-11/16"
84844	2-3/4"	84576		4-3/8"	4-7/32"	3-3/4"	1-3/4"
84845	2-13/16"	84576		4-7/16"	4-7/32"	3-3/4"	1-25/32"
84846	2-7/8"	84576	Ш	4-9/20"	4-31/64"	3-3/4"	1-13/16"
84847	2-15/16"	84576	Ш	4-17/32"	4-31/64"	3-3/4"	1-27/32"
84848	3"	84576	Ш	4-5/8"	4-23/32"	3-3/4"	2"
84849	3-1/16"	84576	Ш	4-11/16"	4-23/32"	3-3/4"	2"
84850	3-1/8"	84576	Ш	4-3/4"	4-23/32"	3-3/4"	2"
84851	3-3/16"	84576		4-3/4"	4-51/64"	3-3/4"	2"
84852	3-1/4"	84576			4-63/64"		2-1/16"
84853	3-5/16"	84576	Ш	4-29/32"	4-63/64"	3-3/4"	2-3/32"
84854	3-3/8"	84576	Ш	4-15/16"	4-63/64"	3-3/4"	2-7/32"
84855	3-7/16"	84576		5"	5-3/64"	3-3/4"	2-7/32"
84856	3-1/2"	84576	Ш	5-1/8"	5-3/32"	3-3/4"	2-1/4"
84857	3-9/16"	84576	Ш	5-1/8"	, 5-5/32"	3-3/4"	2-1/4"
84858	3-5/8"	84576		5-3/16"	5-13/64"		2-9/32"
84859	3-11/16"			5-1/4"	5-9/32"	3-3/4"	2-11/32'
84860	3-3/4"	84576		5-5/16"	5-15/32"	3-51/64"	

PART NUMBER	NOM. SIZE	RET Ring	SHAPE	L	DS	00	BD
84861	3-13/16"	84576	Ш	5-13/32"	5-35/64"	3-3/4"	2-7/16"
84862	3-7/8"	84576	Ш	5-13/32"	5-5/8"	3-3/4"	2-1/2"
84863	3-15/16"	84576	Ш	5-1/2"	5-3/4"	3-3/4"	2-1/2"
84864	4"	84576	Ш	5-1/2"	5-51/64"	3-3/4"	2-1/2
84865	4-1/16"	84578	Ш	5-9/16"	5-7/8"	3-3/4"	2-5/8"
84866	4-1/8"	84578	III	5-5/8"	6"	5"	2-5/8"
84867	4-3/16"	84578	III	5-5/8"	6"	5"	2-5/8"
84868	4-1/4"	84578	III	5-25/32"	6-1/16"	5"	2-3/4"
84869	4-5/16"	84578	III	5-25/32"	6-1/8"	5"	2-3/4"
84870	4-3/8"	84578	III	5-25/32"	6-13/64"	5"	2-3/4"
84871	4-7/16"	84578	III	5-7/8"	6-13/64"	5"	2-7/8"
84872	4-1/2"	84578	Ш	5-15/16"	6-1/4"	5"	2-7/8"
84874	4-5/8"	84578	Ш	6-3/16"	6-3/8"	5"	3"
84876	4-3/4"	84578	III	6-3/16"	6-31/64"	5"	3"
84878	4-7/8"	84578	III	6-1/4"	6-5/8"	5"	3"
84880	5"	84578	Ш	6-1/4"	6-49/64"	5"	3"
84882	5-1/8"	84578	III	6-3/8"	6-59/64"	5"	3"
84884	5-1/4"	84578	Ш	6-1/2"	7-1/16"	5"	3-1/8"
84886	5-3/8"	84578	Ш	6-1/2"	7-13/64"	5"	3-1/8"
84888	5-1/2"	84578	Ш	6-5/8"	7-11/32"	5"	3-1/4"
84896	6"	85578* 85579 *	111	6-7/8"	7-15/16"	6"	3-1/2"
848104	6-1/2"	85578* 85579 *	- 111	7"	8-33/64"	6"	3-5/8"

Meets or exceeds ASME B107.110. Refer to reference diagrams on page 253. *Uses "O"Ring. **Uses Pin.





6



~





I-I/2" DRIVE IMPACT SOCKETS

ิเม





ART NUMBER	NOM. SIZE	RET RING	SHAPE	L	DS	00	BD
348-36mm	36mm	84575	1	80.90	71.12	82.68	21.45
348-38mm	38mm	84575	1	82.17	73.03	82.68	22.25
348-41mm	41mm	84575		82.30	76.20	82.68	24.92
348-42mm	42mm	84575	I	82.30	77.22	82.68	25.40
348-43mm	43mm	84575	I	85.47	78.23	82.68	25.40
348-46mm	46mm	84575		85.47	79.38	82.68	28.63
348-47mm	47mm	84575	П	92.58	80.90	80.90	29.13
348-48mm	48mm	84575	П	92.58	80.90	80.90	29.51
348-50mm	50mm	84575	П	95.00	87.00	87.63	30.00
348-52mm	52mm	84575	П	95.00	87.00	87.63	30.99
348-55mm	55mm	84575	П	97.41	88.90	88.90	33.55
348-56mm	56mm	84575	П	98.55	91.95	91.95	34.93
348-60mm	60mm	84575	П	102.11	99.06	95.25	35.41
348-65mm	65mm	84576	III	106.05	102.24	95.25	38.35
348-70mm	70mm	84576	Ш	111.63	107.95	95.25	41.30
348-75mm	75mm	84576	III	115.19	113.79	95.25	44.25
348-80mm	80mm	84576	Ш	121.16	119.63	95.25	47.19
348-85mm	85mm	84576	Ш	125.98	125.48	95.25	50.14
348-90mm	90mm	84576	III	130.68	131.32	95.25	53.11
348-95mm	95mm	84576	III	135.51	137.16	95.25	56.06
348-100mm	100mm	84576	Ш	139.83	143.00	95.25	59.00
348-105mm	105mm	84578	Ш	143.00	148.72	127.00	61.95
348-110mm	110mm	84578	Ш	146.81	154.43	127.00	64.90
348-115mm	115mm	84578	Ш	150.11	160.02	127.00	67.84
348-120mm	120mm	84578	Ш	156.21	165.74	127.00	70.79
348-125mm	125mm	84578	Ш	158.75	171.45	127.00	73.76
348-130mm	130mm	84578	Ш	161.93	177.17	127.00	76.71
348-135mm	135mm	84578	Ш	165.10	182.88	127.00	79.65
348-140mm	140mm	84578	Ш	168.28	188.60	127.00	82.60
348-145mm	145mm	84578	Ш	171.45	194.31	127.00	85.55
348-150mm	150mm	84578	Ш	174.63	200.03	152.40	88.49

Meets or exceeds ASME B107.110. Refer to reference diagrams on page 253.



12 T I. OIA			JUNEIO				E
PART NUMBER	NOM. SIZE	RET RING	SHAPE	L	DS	00	BD
84723	1-7/16"	84575	I.	3-3/16"	2-3/4"	3-1/4"	7/8"
84724	1-1/2"	84575	1	3-1/4"	2-7/8"	3-1/4"	15/16"
84725	1-9/16"	84575	1	3-1/4"	2-7/8"	3-1/4"	1"
84727	1-11/16"	84575	I.	3-1/4"	3"	3-1/4"	1-1/16"
84728	1-3/4"	84575	1	3-3/8"	3-1/8"	3-1/4"	1-1/8"
84733	2-1/16"	84575	П	3-3/4"	3-1/4"	3-1/4"	1-5/16"
84738	2-3/8"	84575	II	4"	3-3/4"	3-3/4"	1-1/2"
84743	2-11/16"	84576	III	4-9/32"	4-3/32"	3-3/4"	1-11/16"
84748	3"	84576	III	4-5/8"	4-23/32"	3-3/4"	2"
84750	3-1/8"	84576		4-3/4"	4-23/32"	3-3/4"	2"

Meets or exceeds ASME B107.110. Refer to reference diagrams on page 253.



WRIGHTTOOL.COM





12 PT STANDARD IMPACT SOCKETS



62

I-I/2" DRIVE IMPACT SOCKETS

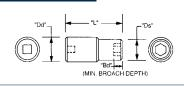
6 PT. DEEP IMPACT SOCKETS

PART NUMBERNUMER SIZERET RINGSHAPELDSDDBDPART RUMBERNUMER RUMBERRET RINGSHAPELDS449211-5/16°4457515-11/16°2-3/4°3-1/4°3/4°449563-1/2°84576III6-7/16°5-7/6°449221-3/8°8457515-11/16°2-3/4°3-1/4°13/16°449573-9/16°84576III6-7/16°5-7/6°849231-7/16°8457515-11/16°2-3/4°3-1/4°7/8°849583-5/8°84576III6-13/16°5-13/6°849241-1/2°8457515-11/16°2-7/8°3-1/4°7/8°849503-11/16°84576III6-13/16°5-13/6°849251-5/8°8457515-11/16°2-7/8°3-1/4°1-1/16°849603-3/4°84576III6-13/16°5-1/2°849261-5/8°8457515-11/16°3-1/4°1-1/16°849623-7/8°84576III6-13/16°5-1/2°849271-11/16°8457515-11/16°3-1/4°1-1/16°849623-1/16°84576III6-13/16°5-1/2°849281-3/16°8457515-11/16°3-1/4°1-1/16°849623-1/16°84576III6-13/16°5-1/2°849291-3/16°8457515-11/16°3-1/4°1-1/16°849623-1/6°84576 <th>" 3-3/4" 4" 3-3/4" 4" 3-3/4" 2" 3-3/4" 3-3/4" 3-3/4" 3-3/4"</th> <th>2-1/4" 2-9/32 2-11/3 2-3/8" 2-13/3 2-1/2"</th>	" 3-3/4" 4" 3-3/4" 4" 3-3/4" 2" 3-3/4" 3-3/4" 3-3/4" 3-3/4"	2-1/4" 2-9/32 2-11/3 2-3/8" 2-13/3 2-1/2"
84922 1-3/8" 84575 I 5-11/16" 2-3/4" 3-1/4" 13/16" 84923 1-7/16" 84575 I 5-11/16" 2-3/4" 3-1/4" 7/8" 84923 1-7/16" 84575 I 5-11/16" 2-3/4" 3-1/4" 7/8" 84924 1-1/2" 84575 I 5-11/16" 2-7/8" 3-1/4" 7/8" 84925 1-9/16" 84575 I 5-11/16" 2-7/8" 3-1/4" 1" 84926 1-5/8" 84575 I 5-11/16" 3" 3-1/4" 1" 84927 1-11/16" 84575 I 5-11/16" 3" 3-1/4" 1-1/16" 84928 1-3/4" 84575 I 5-11/16" 3" 3-1/4" 1-1/16" 84927 1-11/16" 84575 I 5-11/16" 3" 3-1/4" 1-1/16" 84928 1-3/4" 84575 I 5-11/16" 3-1/4" 1-1/16" 84929 1-3/16" 84575 I 5-11/16" 3-1/4" 1-1/16" <	" 3-3/4" 4" 3-3/4" 4" 3-3/4" 2" 3-3/4" 3-3/4" 3-3/4" 3-3/4"	2-1/4" 2-9/32 2-11/3 2-3/8" 2-13/3 2-1/2"
84923 1-7/16" 84575 I 5-11/16" 2-3/4" 3-1/4" 7/8" 84958 3-5/8" 84576 III 6-13/16" 5-13/6" 84924 1-1/2" 84575 I 5-11/16" 2-7/8" 3-1/4" 7/8" 84959 3-11/16" 84576 III 6-13/16" 5-13/6" 84924 1-1/2" 84575 I 5-11/16" 2-7/8" 3-1/4" 7/8" 84959 3-11/16" 84576 III 6-13/16" 5-13/6" 84925 1-9/16" 84575 I 5-11/16" 3-1/4" 1" 84960 3-3/4" 84576 III 6-13/16" 5-15/5" 84926 1-5/8" 84575 I 5-11/16" 3' 3-1/4" 1-1/16" 84961 3-13/16" 84576 III 6-13/16" 5-1/2" 84927 1-11/16" 84575 I 5-11/16" 3' 3-1/4" 1-1/8" 84962 3-7/8" 84576 III 7-1/16" 5-1/2" 84928 1-3/4" 84575 I 5-11/16" 3-1/4"	4" 3-3/4" 4" 3-3/4" 2" 3-3/4" 3-3/4" 3-3/4" 3-3/4"	2-9/32 2-11/3 2-3/8" 2-13/3 2-1/2"
84924 1-1/2" 84575 I 5-11/16" 2-7/8" 3-1/4" 7/8" 84924 1-1/2" 84575 I 5-11/16" 2-7/8" 3-1/4" 7/8" 84925 1-9/16" 84575 I 5-11/16" 2-7/8" 3-1/4" 1" 84926 1-5/8" 84575 I 5-11/16" 3" 3-1/4" 1-1/16" 84927 1-11/16" 84575 I 5-11/16" 3" 3-1/4" 1-1/16" 84928 1-3/4" 84575 I 5-11/16" 3-1/4" 1-1/16" 84928 1-3/4" 84575 I 5-11/16" 3-1/4" 1-1/16" 84929 1-3/16" 84575 I 5-11/16" 3-1/4" 1-1/8" 84929 1-3/16" 84575 I 5-11/16" 3-1/4" 1-1/8" 84929 1-13/16" 84575 I 5-11/16" 3-1/4" 1-1/8" 84929 1-13/16" 84575 I 5-11/16" 3-1/4" 1-1/8"	64" 3-3/4" 2" 3-3/4" 3-3/4" 3-3/4" 3-3/4"	2-11/3 2-3/8" 2-13/3 2-1/2"
84925 1-9/16" 84575 I 5-11/16" 2-7/8" 3-1/4" 1" 84960 3-3/4" 84576 III 6-13/16" 5-15/3" 84926 1-5/8" 84575 I 5-11/16" 3" 3-1/4" 1-1/16" 84961 3-13/16" 84576 III 6-13/16" 5-12/2" 84927 1-11/16" 84575 I 5-11/16" 3" 3-1/4" 1-1/16" 84962 3-7/8" 84576 III 6-13/16" 5-1/2" 84928 1-3/4" 84575 I 5-11/16" 3-1/4" 1-1/16" 84962 3-7/8" 84576 III 6-13/16" 5-1/2" 84928 1-3/4" 84575 I 5-11/16" 3-1/4" 1-1/8" 84962 3-7/8" 84576 III 7-1/16" 5-3/4" 84929 1-13/16" 84575 I 5-11/16" 3-1/4" 1-1/8" 84964 4" 84576 III 7-1/16" 5-3/4"	2" 3-3/4" 3-3/4" 3-3/4" 3-3/4"	2-3/8" 2-13/33 2-1/2"
84926 1-5/8" 84575 I 5-11/16" 3" 3-1/4" 1-1/16" 84961 3-13/16" 84576 III 6-13/16" 5-1/2" 84927 1-11/16" 84575 I 5-11/16" 3" 3-1/4" 1-1/16" 84962 3-7/8" 84576 III 6-13/16" 5-1/2" 84928 1-3/4" 84575 I 5-11/16" 3-1/8" 3-1/4" 1-1/16" 84962 3-7/8" 84576 III 7-1/16" 5-1/2" 84929 1-3/16" 84575 I 5-11/16" 3-1/8" 3-1/4" 1-1/8" 84963 3-15/16" 84576 III 7-1/16" 5-3/4" 84929 1-13/16" 84575 I 5-11/16" 3-1/8" 3-1/4" 1-1/8" 84964 4" 84576 III 7-1/16" 5-3/4"	3-3/4" 3-3/4" 3-3/4"	2-13/3 2-1/2"
84927 1-11/16" 84575 I 5-11/16" 3-1/4" 1-1/16" 84962 3-7/8" 84576 III 7-1/16" 5-1/2" 84928 1-3/4" 84575 I 5-11/16" 3-1/4" 1-1/8" 84963 3-15/16" 84576 III 7-1/16" 5-3/4" 84929 1-13/16" 84575 I 5-11/16" 3-1/4" 1-1/8" 84964 4" 84576 III 7-1/16" 5-3/4"	3-3/4" 3-3/4"	2-1/2"
84928 1-3/4" 84575 I 5-11/16" 3-1/4" 1-1/8" 84963 3-15/16" 84576 III 7-1/16" 5-3/4" 84929 1-13/16" 84575 I 5-11/16" 3-1/4" 1-1/8" 84963 3-15/16" 84576 III 7-1/16" 5-3/4" 84929 1-13/16" 84575 I 5-11/16" 3-1/4" 1-1/8" 84964 4" 84576 III 7-1/16" 5-3/4"	3-3/4"	
84929 1-13/16" 84575 I 5-11/16" 3-1/8" 3-1/4" 1-1/8" 84964 4" 84576 III 7-1/16" 5-3/4"		
	2 2////	2-1/2"
84930 1-7/8" 84575 I 5-11/16" 3-1/8" 3-1/4" 1-3/16" 84965 4-1/16" 84578 III 7-1/16" 5-3/4"	3-3/4"	2-1/2"
	5"	2-5/8"
84931 1-15/16" 84575 5-11/16" 3-1/8" 3-1/4" 1-7/32" 84966 4-1/8" 84578 III 7-13/16" 6"	5"	2-5/8"
84932 2" 84575 5-11/16" 3-7/16" 3-29/64" 1-1/4" 84967 4-3/16" 84578 7-13/16" 6"	5"	2-5/8"
84933 2-1/16" 84575 5-11/16" 3-7/16" 3-29/64" 1-5/16" 84968 4-1/4" 84578 7-13/16" 6"	5"	2-3/4"
84934 2-1/8" 84575 5-11/16" 3-7/16" 3-29/64" 1-3/8" 84969 4-5/16" 84578 7-13/16" 6"	5"	2-3/4"
84935 2-3/16" 84575 5-11/16" 3-1/2" 3-1/2" 1-3/8" 84970 4-3/8" 84578 7-13/16" 6-7/32	" 5"	2-3/4"
84936 2-1/4" 84576 6-1/16" 3-3/4" 3-3/4" 1-7/16" 84971 4-7/16" 84578 7-13/16" 6-7/32	" 5"	2-7/8"
84937 2-5/16" 84576 6-1/16" 3-3/4" 3-3/4" 1-15/32" 84972 4-1/2" 84578 7-13/16" 6-7/32	" 5"	2-7/8"
84938 2-3/8" 84576 6-1/16" 3-3/4" 3-3/4" 1-1/2" 84974 4-5/8" 84578 7-13/16" 6-3/8"	5"	3"
84939 2-7/16" 84576 6-1/16" 3-7/8" 3-3/4" 1-9/16" 84976 4-3/4" 84578 7-13/16" 6-3/8"	5"	3"
84940 2-1/2" 84576 6-1/16" 3-7/8" 3-3/4" 1-19/32" 84980 5" 84578 7-13/16" 6-49/6	54" 5"	3"
84941 2-9/16" 84576 III 6-1/16" 4" 3-3/4" 1-5/8"		
84942 2-5/8" 84576 III 6-1/16" 4" 3-3/4" 1-11/16" Call Wright Tool for delivery.	uantities,	
84943 2-11/16" 84576 III 6-1/16" 4-1/8" 3-3/4" 1-11/16"		
84944 2-3/4" 84576 III 6-1/16" 4-7/32" 3-3/4" 1-3/4"		
84945 2-13/16" 84576 III 6-5/16" 4-7/32" 3-3/4" 1-25/32"		
84946 2-7/8" 84576 III 6-5/16" 4-15/32" 3-3/4" 1-13/16"		
84947 215/16" 84576 III 6-5/16" 4-15/32" 3-3/4" 1-27/32"		
84948 3" 84576 III 6-5/16" 4-23/32" 3-3/4" 2"		
84949 3-1/16" 84576 III 6-5/16" 4-23/32" 3-3/4" 2"		
84950 3-1/8" 84576 6-5/16" 4-23/32" 3-3/4" 2"		
84951 3-3/16" 84576 6-7/16" 4-23/32" 3-3/4" 2"		
84952 3-1/4" 84576 III 6-7/16" 4-31/32" 3-3/4" 2-1/16"		
84953 3-5/16" 84576 III 6-7/16" 4-31/32" 3-3/4" 2-3/32"		
84954 3-3/8" 84576 III 6-7/16" 4-31/32" 3-3/4" 2-1/8"		

2-5/32"

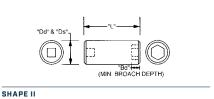
(IJ)

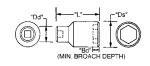
84955 3-7/16" 84576



Ш

6-7/16" 4-31/32" 3-3/4"





1-1/2" DRIVE SOCKETS & ATTACHMENTS

* * * * * MADE IN USA VIV

6



SHAPE I

WRIGHTTOOL.COM









SHAPE III



I-I/2" DRIVE METRIC IMPACT SOCKETS



6)

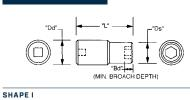


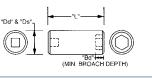
							U
PART NUMBER	NOM. SIZE	RET RING	SHAPE	L	DS	00	BD
849-41mm	41mm	84575	1	144.22	76.20	82.68	24.92
849-42mm	42mm	84575	1	144.22	76.20	82.68	25.40
849-43mm	43mm	84575	- I	144.22	79.38	82.68	25.40
849-46mm	46mm	84575	1	144.22	79.38	82.68	28.63
849-50mm	50mm	84575	П	144.22	87.00	87.63	30.00
849-52mm	52mm	84575	П	144.22	87.00	87.63	30.99
849-55mm	55mm	84575	П	144.22	86.49	86.49	33.55
849-56mm	56mm	84575	П	153.75	87.25	87.25	36.07
849-60mm	60mm	84575	П	153.75	91.57	91.57	35.41
849-65mm	65mm	84576	III	153.75	97.92	95.25	38.35
849-70mm	70mm	84576	Ш	153.75	103.38	95.25	41.30
849-75mm	75mm	84576	Ш	160.10	109.22	95.25	44.25
849-80mm	80mm	84576	Ш	163.27	115.19	95.25	47.19
849-85mm	85mm	84576	Ш	163.27	121.16	95.25	50.14
849-90mm	90mm	84576	Ш	163.27	126.75	95.25	53.11
849-95mm	95mm	84576	Ш	172.80	132.59	95.25	56.06
849-100mm	100mm	84576	Ш	179.15	138.43	95.25	59.00
849-105mm	105mm	84576	III	198.20	144.27	95.25	61.95
849-110mm	110mm	84576	Ш	198.20	149.99	95.25	64.90
849-115mm	115mm	84576	Ш	198.20	155.45	95.25	67.84
849-120mm	120mm	84576	Ш	198.20	160.66	95.25	70.79
849-125mm	125mm	84578	Ш	203.20	166.24	127.00	73.76
849-130mm	130mm	84578	Ш	203.20	171.83	127.00	76.71

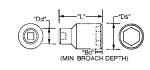
Meets or exceeds ASME B107.110.



WRIGHTTOOL.COM

















SHAPE III



6 PT. DEEP METRIC IMPACT SOCKETS

(IJ)

I-1/2" & 2-1/2" DRIVE CASTELLATED/ SPANNER SOCKETS



I-I/2" DRIVE CASTELLATED/SPANNER SOCKETS

(U)

PARTNUMBER	NOM. SIZE	RETRING	SHAPE		DS	00	BD
848C36	2-1/4"	84576	111	3-3/8"	3-1/2"	3-3/4"	9/16"
848C40	2-1/2"	84576	III	3-7/16"	3-7/8"	3-3/4"	9/16"
848C44	2-3/4"	84576	III	3-1/2"	4-1/4"	3-3/4"	11/16"
848C48	3"	84576	III	3-9/16"	4-5/8"	3-3/4"	11/16"
848C56	3-1/2"	84576	III	3-7/8"	5-3/8"	3-3/4"	15/16"



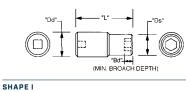
2-1/2" DRIVE CASTELLATED/SPANNER SOCKETS

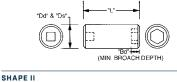
PART NUMBER	NOM. SIZE	"O" RING	RETAINER PIN	SHAPE	L	DS	00	BD
858C18	2-1/4"	85576	85577	I	3-7/8"	3-1/2"	5"	9/16"
858C40	5"	85576	85577	Ш	5"	7-5/8"	5"	1-1/16"

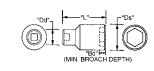
1-1/2" & 2-1/2" DRIVE CASTELLATED/SPANNER SOCKETS

**** MADE IN US

REFERENCE DIAGRAMS







SHAPE III









2-1/2" DRIVE IMPACT SOCKETS

(U)



85815 1-7/8" 85576 85577 1 5-3/8" 4-19/64" 5'' 85816 2" 85576 85577 1 5-3/8" 4-25/64" 5'' 85817 2-1/8" 85576 85577 1 5-3/8" 4-15/28" 5'' 85818 2-1/4" 85576 85577 1 5-1/2" 4-3/16" 5'' 85820 2-1/2" 85576 85577 1 5-1/2" 4-21/32" 5'' 85821 2-5/8" 85576 85577 1 5-1/2" 4-23/32" 5''' 85822 2-3/4" 85576 85577 1 5-5/8" 5-1/32" - 85823 2-15/16" 85576 85577 1 5-3/4" 5-21/64" - 85826 3-1/4" 85576 85577 1 5-3/4" 5-23/64" - 85827 3 85576 85577 1 5-3/4" 5-21/64" - 85827	PART NUMBER	NOM. SIZE	"O" RING	RETAINER PIN	SHAPE	L	DS	00
85815 1-7/6" 85576 85577 1 5-3/8" 4-19/64" 5'' 85816 2" 85576 85577 1 5-3/8" 4-25/64" 5'' 85818 2-1/4" 85576 85577 1 5-1/2" 4-9/16" 5'' 85819 2-3/8" 85576 85577 1 5-1/2" 4-21/32" 5'' 85820 2-1/2" 85576 85577 1 5-1/2" 4-21/32" 5'' 85821 2-5/8" 85576 85577 1 5-1/2" 4-29/32" 5'' 85822 2-3/4" 85576 85577 11 5-5/8" 5-7/32" - 85824 2-7/8" 85576 85577 11 5-5/8" 5-7/32" - 85824 2-13/4" 85576 85577 11 5-3/4" 5-7/32" - 85825 3-1/8" 85576 85577 11 5-3/4" 5-7/32" - 85826 3-1/4" 85576 85577 11 5-3/4" 5-1/2" -	85814	1-3/4"	85576	85577		5-3/8"	4 -13/64"	5"
85816 2' 85576 85577 1 5-3/8" 4-25/64" 5' 85818 2-1/4" 85576 85577 1 5-1/2" 4-9/16" 5'' 85819 2-3/8" 85576 85577 1 5-1/2" 4-21/32" 5'' 85820 2-1/2" 85576 85577 1 5-1/2" 4-23/32" 5'' 85821 2-5/8" 85576 85577 1 5-1/2" 4-23/32" 5'' 85822 2-3/4" 85576 85577 1 5-1/2" 4-23/32" 5'' 85822 2-3/4" 85576 85577 11 5-5/8" 5-1/16" - 85823 2-15/16" 85576 85577 11 5-3/4" 5-3/4" - 85824 3'' 85576 85577 11 5-3/4" 5-21/64" - 85825 3-1/4" 85576 85579 11 5-3/4" 5-21/64" - 85826 3-1/4" 85578 85579 11 5-3/4" 5-1/16" -	85815			85577				5"
85817 2-1/8" 85576 85577 1 5-3/8" 4-15/32" 5'' 85818 2-1/4" 85576 85577 1 5-1/2" 4-21/32" 5'' 85819 2-3/8" 85576 85577 1 5-1/2" 4-21/32" 5'' 85820 2-1/2" 85576 85577 1 5-1/2" 4-25/32" 5'' 85821 2-5/8" 85576 85577 1 5-1/2" 4-25/32" 5'' 85822 2-3/4" 85576 85577 1 5-5/8" 5-1/2" - 85823 2-15/16" 85576 85577 11 5-5/8" 5-3/2" - 85824 3''4" 85576 85577 11 5-3/4" 5-3/2" - 85824 3'1/4" 85576 85577 11 5-3/4" 5-1/2" - 85825 3-1/4" 85576 85579 11 5-3/4" 5-1/2" - 85827 3-1/8" 85578 85579 11 5-3/4" 5-1/16" - <	85816		85576	85577				5"
85818 2-1/4" 85576 85577 1 5-1/2" 4-9/16" 5" 85819 2-3/8" 85576 85577 1 5-1/2" 4-21/32" 5" 85820 2-1/2" 85576 85577 1 5-1/2" 4-21/32" 5" 85821 2-5/6" 85576 85577 1 5-1/2" 4-29/32" 5" 85822 2-3/4" 85576 85577 1 5-5/8" 5-1/32" - 85823 2-15/16" 85576 85577 11 5-5/8" 5-1/32" - 85823 2-15/16" 85576 85577 11 5-3/4" 5-3/32" - 85824 3" 85576 85577 11 5-3/4" 5-29/64" - 85825 3-1/4" 85576 85579 11 5-3/4" 5-9/16" - 85827 3-3/8" 85578 85579 11 5-3/4" 5-9/16" - 85820 3-5/6" 85579 11 5-3/4" 5-11/6" - 85831 <td></td> <td>2-1/8"</td> <td></td> <td></td> <td></td> <td></td> <td></td> <td>5"</td>		2-1/8"						5"
85819 2-3/8" 85576 85577 I 5-1/2" 4-21/32" 5" 85820 2-1/2" 85576 85577 I 5-1/2" 4-3/4" 5" 85820 2-3/16" 85576 85577 I 5-1/2" 4-25/32" 5" 85821 2-5/8" 85576 85577 II 5-5/8" 5-1/32" - 85822 2-3/4" 85576 85577 II 5-5/8" 5-1/32" - 85823 2-15/16" 85576 85577 II 5-3/4" 5-3/32" - 85823 3-1/4" 85576 85577 II 5-3/4" 5-2/9/64" - 85827 3-3/4" 85576 85579 II 5-3/4" 5-2/9/64" - 85827 3-1/2" 85578 85579 II 5-3/4" 5-2/9/64" - 85829 3-1/4" 85578 85579 II 5-3/4" 5-1/1/6" - 85829 3-1/4" 85578 85579 II 6-1/4" 6-1/16" -					1			5"
85820 2-1/2" 85576 85577 I 5-1/2" 4-3/4" 5" 85820A 2-9/16" 85576 85577 I 5-1/2" 4-25/32" 5" 85821 2-5/8" 85576 85577 I 5-1/2" 4-29/32" 5" 85822 2-3/4" 85576 85577 II 5-5/8" 5-1/32" - 85823 2-15/16" 85576 85577 II 5-5/8" 5-3/32" - 85824 3'' 85576 85577 II 5-3/4" 5-2/36" - 85825 3-1/6" 85576 85577 II 5-3/4" 5-2/36" - 85827 3-7/16" 85576 85579 II 5-3/4" 5-2/36" - 85828 3-1/2" 85578 85579 II 5-3/4" 5-1/2" - 85829 3-5/8" 85579 II 6-1/4" 5-13/16" - 85830 3-3/4" 85578 85579 II 6-1/4" 6-3/16" - 85831 <td></td> <td></td> <td></td> <td></td> <td></td> <td></td> <td></td> <td>5"</td>								5"
85820A $2-9/16^*$ 8557685577I $5-1/2^*$ $4-25/32^*$ 5^* 85821 $2-5/8^*$ 8557685577I $5-1/2^*$ $4-13/16^*$ 5^* 85822 $2-3/4^*$ 8557685577II $5-5/8^*$ $5-1/32^*$ 5^* 85822 $2-7/8^*$ 8557685577II $5-5/8^*$ $5-1/32^*$ $-$ 85823 $2-15/16^*$ 8557685577II $5-5/8^*$ $5-1/32^*$ $-$ 85824 3^* 8557685577II $5-3/4^*$ $5-7/32^*$ $-$ 85825 $3-1/4^*$ 8557685577II $5-3/4^*$ $5-21/64^*$ $-$ 85826 $3-1/4^*$ 8557685579II $5-3/4^*$ $5-21/64^*$ $-$ 85827 $3-3/8^*$ 8557885579II $5-3/4^*$ $5-9/16^*$ $-$ 85828 $3-1/2^*$ 8557885579II $5-3/4^*$ $5-9/16^*$ $-$ 85829 $3-5/8^*$ 8557885579II $6-1/4^*$ $5-1/16^*$ $-$ 85830 $3-3/4^*$ 8557885579II $6-1/4^*$ $5-13/16^*$ $-$ 85833 $4-1/8^*$ 8557885579III $6-1/4^*$ $6-3/16^*$ 5 85833 $4-1/8^*$ 8557885579III $6-3/4^*$ $6-7/16^*$ 5 85834 $4-1/8^*$ 8557885579III 7^* $6-1/16^*$ 5 85834 $4-3/4^*$ 8557885579III 7^*								5"
85821 2-5/8" 85576 85577 I 5-1/2" 4-13/16" 5" 85822 2-3/4" 85576 85577 II 5-5/8" 4-29/32" 5" 85822 2-15/16" 85576 85577 II 5-5/8" 5-1/16" - 85823 2-15/16" 85576 85577 II 5-5/8" 5-3/32" - 85824 3" 85576 85577 II 5-3/4" 5-21/16" - 85825 3-1/8" 85576 85579 II 5-3/4" 5-21/64" - 85826 3-1/2" 85578 85579 II 5-3/4" 5-11/16" - 85827 3-3/8" 85578 85579 II 5-3/4" 5-11/16" - 85829 3-1/2" 85578 85579 II 6-1/4" 5-13/16" - 85830 3-3/4" 85578 85579 II 6-1/14" 6-3/16" - 85832 4-1/8" 85578 85579 III 6-3/16" - 858								
85822 2-3/4" 85576 85577 II 5-5/8" 4-29/32" 5" 85822A 2-7/8" 85576 85577 II 5-5/8" 5-1/32" - 85823 2-15/16" 85576 85577 II 5-5/8" 5-1/32" - 85824 3" 85576 85577 II 5-3/32" - 85825 3-1/4" 85576 85577 II 5-3/4" 5-21/6" - 85826 3-1/14" 85576 85579 II 5-3/4" 5-1/2" - 85827 3-3/8" 85578 85579 II 5-3/4" 5-1/2" - 85828 3-1/2" 85578 85579 II 6-1/4" 5-1/16" - 85830 3-5/8" 85579 II 6-1/4" 5-15/16" - 85831 3-7/8" 85578 85579 III 6-1/4" 6-1/16" - 85834 4-1/4" 85578 85579 III 6-3/4" 6-5/16" 5 85835 4-3/8" <td></td> <td></td> <td></td> <td></td> <td></td> <td></td> <td></td> <td>5"</td>								5"
85822A 2-7/8" 85576 85577 II 5-5/8" 5-1/32" - 85823 2-15/16" 85576 85577 II 5-5/8" 5-1/32" - 85824 3" 85576 85577 II 5-3/4" 5-7/32" - 85825 3-1/4" 85576 85577 II 5-3/4" 5-2/64" - 85826 3-1/4" 85576 85579 II 5-3/4" 5-2/964" - 85827 3-3/8" 85578 85579 II 5-3/4" 5-1/2" - 85828 3-1/2" 85578 85579 II 5-3/4" 5-1/16" - 85829 3-5/8" 85578 85579 II 6-1/4" 5-13/16" - 85830 3-3/4" 85578 85579 III 6-1/4" 6-3/16" - 85831 4-1/8" 85578 85579 III 6-3/4" 6-5/16" 5 85834 4-1/4" 85578 85579 III 7" 6-3/4" 5								
85823 2-15/16" 85576 85577 II 5-5/8" 5-1/16" - 85824 3" 85576 85577 II 5-5/8" 5-3/32" - 85825 3-1/8" 85576 85577 II 5-3/4" 5-21/64" - 85826 3-1/1" 85576 85577 II 5-3/4" 5-21/64" - 85827 3-3/8" 85578 85579 II 5-3/4" 5-1/2" - 85828 3-1/2" 85578 85579 II 5-3/4" 5-1/16" - 85829 3-5/8" 85578 85579 II 6-1/4" 5-15/16" - 85830 3-3/4" 85578 85579 III 6-1/4" 6-1/16" - 85831 3-7/8" 85578 85579 III 6-3/4" 6-5/16" 5 85834 4-1/4" 85578 85579 III 7" 6-9/16" 5 85837 4-3/8" 85579 III 7" 6-13/16" 5 85837		•						
85824 3" 85576 85577 II 5-5/8" 5-3/32" - 85825 3-1/4" 85576 85577 II 5-3/4" 5-7/32" - 85826 3-1/4" 85576 85577 II 5-3/4" 5-21/64" - 85827 3-3/1" 85576 85579 II 5-3/4" 5-29/64" - 85828 3-1/2" 85578 85579 II 5-3/4" 5-9/16" - 85829 3-5/8" 85578 85579 II 6-1/4" 5-13/16" - 85831 3-7/8" 85578 85579 III 6-1/4" 6-1/16" - 85832 4" 85578 85579 III 6-3/4" 6-5/16" 5 85833 4-1/8" 85578 85579 III 6-3/4" 6-5/16" 5 85834 4-1/2" 85578 85579 III 7" 6-11/16" 5 85834 4-3/4" 85578 85579 III 7" 6-11/16" 5 <								
85825 3-1/8" 85576 85577 II 5-3/4" 5-7/32" - 85826 3-1/4" 85576 85577 II 5-3/4" 5-21/64" - 85827 3-3/8" 85576 85577 II 5-3/4" 5-21/64" - 85827 3-7/16" 85578 85579 II 5-3/4" 5-9/16" - 85828 3-1/2" 85578 85579 II 6-1/4" 5-13/16" - 85829 3-5/8" 85578 85579 II 6-1/4" 5-13/16" - 85831 3-7/8" 85578 85579 III 6-1/4" 6-3/16" - 85833 4-1/8" 85578 85579 III 6-3/4" 6-5/16" 5 85834 4-1/4" 85578 85579 III 7" 6-11/16" 5 85834 4-3/8" 85578 85579 III 7" 6-13/16" 5 85837 4-3/8" 85578 85579 III 7" 6-13/16" 5 8								
85826 3-1/4" 85576 85577 II 5-3/4" 5-21/64" - 85827 3-3/8" 85576 85577 II 5-3/4" 5-1/2" - 85827 3-3/8" 85578 85579 II 5-3/4" 5-1/2" - 85828 3-1/2" 85578 85579 II 5-3/4" 5-1/16" - 85829 3-5/8" 85578 85579 II 6-1/4" 5-13/16" - 85831 3-7/8" 85578 85579 III 6-1/4" 6-3/16" - 85833 4-1/8" 85578 85579 III 6-3/4" 6-5/16" 5 85834 4-1/4" 85578 85579 III 7" 6-11/16" 5 85835 4-3/8" 85578 85579 III 7" 6-11/16" 5 85836 4-3/4" 85578 85579 III 7" 6-13/16" 5 85839 4-7/8" 85578 85579 III 7-1/2" 7-7/32" 5								
85827 $3-3/8"$ 8557685577II $5-3/4"$ $5-29/64"$ $-$ 85827A $3-7/16"$ 8557885579II $5-3/4"$ $5-1/2"$ $-$ 85828 $3-1/2"$ 8557885579II $5-3/4"$ $5-1/16"$ $-$ 85829 $3-5/8"$ 8557885579II $6-1/4"$ $5-13/16"$ $-$ 85830 $3-3/4"$ 8557885579II $6-1/4"$ $5-13/16"$ $-$ 85831 $3-7/8"$ 8557885579III $6-1/4"$ $6-3/16"$ $-$ 85832 $4"$ 8557885579III $6-3/4"$ $6-7/16"$ $-$ 85833 $4-1/8"$ 8557885579III $6-3/4"$ $6-7/16"$ $-$ 85835 $4-3/8"$ 8557885579III $7"$ $6-1/16"$ $-$ 85836 $4-1/2"$ 8557885579III $7"$ $6-1/16"$ $-$ 85837 $4-5/8"$ 8557885579III $7'$ $6-1/16"$ $-$ 85836 $4-3/4"$ 8557885579III $7'$ $7-1/2"$ $7-5/64"$ $-$ 85841 $5-1/8"$ 8557885579III $7-1/2"$ $7-5/64"$ $-$ 85842 $5-1/4"$ 8557885579III $7-3/4"$ $7-1/2"$ $5-$ 85842 $5-1/4"$ 8557885579III $7-3/4"$ $7-1/2"$ $5-$ 85843 $5-3/8"$ 8557885579III $7-3/4"$ $7-51/6"$ $5-$								
85827A 3-7/16" 85578 85579 II 5-3/4" 5-1/2" - 85828 3-1/2" 85578 85579 II 5-3/4" 5-9/16" - 85829 3-5/8" 85578 85579 II 5-3/4" 5-11/16" - 85830 3-3/4" 85578 85579 II 6-1/4" 5-13/16" - 85831 3-7/8" 85578 85579 III 6-1/4" 6-1/16" - 85832 4" 85578 85579 III 6-1/4" 6-3/16" - 85833 4-1/8" 85578 85579 III 6-3/4" 6-5/16" 5 85836 4-3/4" 85578 85579 III 7" 6-916" 5 85836 4-3/4" 85578 85579 III 7-1/2" 6-1/16" 5 85837 4-5/8" 85578 85579 III 7-1/2" 6-1/16" 5 85840 5-1/8" 85578 85579 III 7-1/2" 7-5/64" 5 8								
85828 3-1/2" 85578 85579 II 5-3/4" 5-9/16" - 85829 3-5/8" 85578 85579 II 6-1/4" 5-11/16" - 85830 3-3/4" 85578 85579 II 6-1/4" 5-13/16" - 85831 3-7/8" 85578 85579 III 6-1/4" 5-15/16" - 85833 4-1/8" 85578 85579 III 6-3/16" - 85834 4-1/4" 85578 85579 III 6-3/16" - 85835 4-3/8" 85578 85579 III 6-3/4" 6-7/16" 5 85835 4-3/8" 85578 85579 III 7" 6-13/16" 5 85836 4-3/4" 85578 85579 III 7" 6-13/16" 5 85839 4-7/8" 85578 85579 III 7" 6-13/16" 5 85840 5" 85578 85579 III 7-1/2" 7-5/64" 5 85841 5-1/8"								
85829 3-5/8" 85578 85579 II 5-3/4" 5-11/16" - 85830 3-3/4" 85578 85579 II 6-1/4" 5-13/16" - 85831 3-7/8" 85578 85579 II 6-1/4" 5-15/16" - 85832 4" 85578 85579 III 6-1/4" 6-5/16" - 85833 4-1/8" 85578 85579 III 6-3/4" 6-5/16" 5 85834 4-1/2" 85578 85579 III 6-3/4" 6-7/16" 5 85835 4-3/8" 85578 85579 III 7" 6-11/16" 5 85836 4-1/2" 85578 85579 III 7" 6-11/16" 5 85837 4-5/6" 85578 85579 III 7-1/4" 6-1/4" 5 85841 5-1/8" 85578 85579 III 7-1/2" 7-5/64" 5 85842 5-1/4" 85578 85579 III 7-1/2" 7-23/64" 5 8								
85830 3-3/4" 85578 85579 II 6-1/4" 5-13/16" - 85831 3-7/8" 85578 85579 II 6-1/4" 5-15/16" - 85832 4" 85578 85579 III 6-1/4" 6-1/16" - 85833 4-1/8" 85578 85579 III 6-3/4" 6-5/16" 5 85834 4-1/2" 85578 85579 III 6-3/4" 6-7/16" 5 85835 4-3/8" 85578 85579 III 7" 6-11/16" 5 85836 4-1/2" 85578 85579 III 7" 6-11/16" 5 85837 4-5/8" 85578 85579 III 7" 6-11/16" 5 85841 5-1/8" 85578 85579 III 7-1/4" 6-61/64" 5 85842 5-1/4" 85578 85579 III 7-1/2" 7-2/32" 5 85843 5-3/8" 85579 III 7-1/2" 7-2/36" 5 85844								
85831 3-7/8" 85578 85579 II 6-1/4" 5-15/16" - 85832 4" 85578 85579 III 6-1/4" 6-1/16" - 85833 4-1/8" 85578 85579 III 6-3/4" 6-5/16" 5- 85834 4-1/4" 85578 85579 III 6-3/4" 6-5/16" 5- 85835 4-3/8" 85578 85579 III 6-3/4" 6-7/16" 5- 85836 4-1/2" 85578 85579 III 7" 6-13/16" 5- 85837 4-5/8" 85578 85579 III 7" 6-16/4" 5- 85839 4-7/8" 85578 85579 III 7-1/2" 7-5/64" 5- 85840 5" 85578 85579 III 7-1/2" 7-7/32" 5- 85841 5-1/4" 85578 85579 III 7-3/4" 7-21/32" 5- 85842 5-1/4" 85578 85579 III 7-3/4" 7-16/6" 5-								
85832 4" 85578 85579 III 6-1/4" 6-1/16" - 85833 4-1/8" 85578 85579 III 6-3/4" 6-3/16" - 85834 4-1/4" 85578 85579 III 6-3/4" 6-5/16" 5- 85835 4-3/8" 85578 85579 III 6-3/4" 6-7/16" 5- 85836 4-1/2" 85578 85579 III 7" 6-9/16" 5- 85836 4-3/4" 85578 85579 III 7" 6-1/4" 5- 85839 4-7/8" 85578 85579 III 7-1/4" 6-61/64" 5- 85840 5" 85578 85579 III 7-1/2" 7-5/64" 5- 85841 5-1/8" 85578 85579 III 7-1/2" 7-23/64" 5- 85842 5-1/4" 85578 85579 III 7-3/4" 7-1/2" 5- 85843 5-3/8" 85579 III 7-3/4" 7-1/2" 5- 85844 <td></td> <td>•</td> <td></td> <td></td> <td></td> <td></td> <td></td> <td></td>		•						
85833 4-1/8" 85578 85579 III 6-1/4" 6-3/16" - 85834 4-1/4" 85578 85579 III 6-3/4" 6-5/16" 5- 85835 4-3/8" 85578 85579 III 7" 6-9/16" 5- 85836 4-1/2" 85578 85579 III 7" 6-11/16" 5- 85836 4-3/4" 85578 85579 III 7" 6-13/16" 5- 85838 4-3/4" 85578 85579 III 7-1/4" 6-61/64" 5- 85839 4-7/8" 85578 85579 III 7-1/2" 7-5/64" 5- 85840 5" 85578 85579 III 7-1/2" 7-23/64" 5- 85842 5-1/4" 85578 85579 III 7-3/4" 7-1/2" 5- 85843 5-3/8" 85578 85579 III 7-3/4" 7-1/2" 5- 85844 5-1/2 85578 85579 III 7-3/4" 7-51/64" 5-								-
85834 4-1/4" 85578 85579 III 6-3/4" 6-5/16" 5- 85835 4-3/8" 85578 85579 III 6-3/4" 6-7/16" 5- 85836 4-1/2" 85578 85579 III 7" 6-9/16" 5- 85837 4-5/8" 85578 85579 III 7" 6-13/16" 5- 85839 4-3/4" 85578 85579 III 7-1/4" 6-61/64" 5- 85840 5" 85578 85579 III 7-1/2" 7-5/64" 5- 85841 5-1/8" 85578 85579 III 7-1/2" 7-23/64" 5- 85842 5-1/4" 85578 85579 III 7-3/4" 7-21/32" 5- 85844 5-1/2 85578 85579 III 7-3/4" 7-51/64" 5- 85845 5-5/8" 85579 III 7-3/4" 7-51/64" 5- 85846 5-3/4" 85580 85581 III 7-3/4" 7-51/64" 5-								
85835 4-3/8" 85578 85579 III 6-3/4" 6-7/16" 5- 85836 4-1/2" 85578 85579 III 7" 6-9/16" 5- 85837 4-5/8" 85578 85579 III 7" 6-11/16" 5- 85838 4-3/4" 85578 85579 III 7" 6-13/16" 5- 85839 4-7/8" 85578 85579 III 7-1/4" 6-61/64" 5- 85840 5" 85578 85579 III 7-1/2" 7-5/64" 5- 85841 5-1/8" 85578 85579 III 7-1/2" 7-23/64" 5- 85842 5-1/4" 85578 85579 III 7-3/4" 7-21/32" 5- 85843 5-3/8" 85578 85579 III 7-3/4" 7-51/64" 5- 85844 5-1/2 85578 85579 III 7-3/4" 7-51/64" 5- 85845 5-5/8" 85578 85579 III 7-3/4" 7-51/64" 5- <td></td> <td></td> <td></td> <td></td> <td></td> <td></td> <td></td> <td></td>								
85836 4-1/2" 85578 85579 III 7" 6-9/16" 5- 85837 4-5/8" 85578 85579 III 7" 6-11/16" 5- 85838 4-3/4" 85578 85579 III 7" 6-13/16" 5- 85839 4-7/8" 85578 85579 III 7-1/4" 6-61/64" 5- 85840 5" 85578 85579 III 7-1/2" 7-5/64" 5- 85841 5-1/8" 85578 85579 III 7-1/2" 7-23/64" 5- 85842 5-1/4" 85578 85579 III 7-3/4" 7-1/2" 5- 85843 5-3/8" 85578 85579 III 7-3/4" 7-1/2" 5- 85844 5-1/2 85578 85579 III 7-3/4" 7-1/2" 5- 85845 5-5/8" 85578 85579 III 7-3/4" 7-1/64" 5- 85846 5-3/4" 85580 85581 III 7-3/4" 8-3/32" 5-								5-63
858374-5/8"8557885579III7" $6-11/16"$ 5-858384-3/4"8557885579III7" $6-13/16"$ 5-858394-7/8"8557885579III7-1/4" $6-61/64"$ 5-858405"8557885579III7-1/2"7-5/64"5-858415-1/8"8557885579III7-1/2"7-7/32"5-858425-1/4"8557885579III7-1/2"7-23/64"5-858435-3/8"8557885579III7-3/4"7-1/2"5-858445-1/28557885579III7-3/4"7-51/64"5-858455-5/8"8557885579III7-3/4"7-51/64"5-858465-3/4"8558085581III7-3/4"8-3/32"5-858465-3/4"8558085581III7-7/8"8-1/32"5-858466"8558085581III7-7/8"8-3/8"5-858475-7/8"8558085581III7-7/8"8-1/32"5-858486"8558085581III7-7/8"8-17/32"5-858506-1/4"8558085581III8"8-1/32"5-858516-3/8"8558085581III8"8-1/32"5-858526-7/8"8558085581III8"9-3/32"6-85854<				85579				5-63
85838 4-3/4" 85578 85579 III 7" 6-13/16" 5- 85839 4-7/8" 85578 85579 III 7-1/4" 6-61/64" 5- 85840 5" 85578 85579 III 7-1/2" 7-5/64" 5- 85841 5-1/8" 85578 85579 III 7-1/2" 7-7/32" 5- 85842 5-1/4" 85578 85579 III 7-1/2" 7-23/64" 5- 85843 5-3/8" 85578 85579 III 7-3/4" 7-1/2" 5- 85844 5-1/2 85578 85579 III 7-3/4" 7-1/2" 5- 85845 5-5/8" 85578 85579 III 7-3/4" 7-1/64" 5- 85846 5-3/4" 85580 85581 III 7-3/4" 7-15/16" 5- 85847 5-7/8" 85580 85581 III 7-7/8" 8-3/8" 5- 85848 6" 85580 85581 III 7-7/8" 8-17/32" 5-	85836							5-63
85839 4-7/8" 85578 85579 III 7-1/4" 6-61/64" 5- 85840 5" 85578 85579 III 7-1/2" 7-5/64" 5- 85841 5-1/8" 85578 85579 III 7-1/2" 7-7/32" 5- 85842 5-1/4" 85578 85579 III 7-1/2" 7-23/64" 5- 85843 5-3/8" 85578 85579 III 7-3/4" 7-1/2" 5- 85844 5-1/2 85578 85579 III 7-3/4" 7-21/32" 5- 85845 5-5/8" 85578 85579 III 7-3/4" 7-51/64" 5- 85846 5-3/4" 85580 85581 III 7-3/4" 7-15/16" 5- 85847 5-7/8" 85580 85581 III 7-3/4" 8-3/32" 5- 85849 6-1/8" 85580 85581 III 7-7/8" 8-3/8" 5- 85850 6-1/4" 85580 85581 III 8''''''''''''''''''''''''''''''''''''	85837	4-5/8"	85578	85579	III	7"	6-11/16"	5-63
85840 5" 85578 85579 III 7-1/2" 7-5/64" 5- 85841 5-1/8" 85578 85579 III 7-1/2" 7-7/32" 5- 85842 5-1/4" 85578 85579 III 7-1/2" 7-23/64" 5- 85843 5-3/8" 85578 85579 III 7-3/4" 7-1/2" 5- 85844 5-1/2 85578 85579 III 7-3/4" 7-21/32" 5- 85845 5-5/8" 85578 85579 III 7-3/4" 7-51/64" 5- 85846 5-3/4" 85580 85581 III 7-3/4" 8-3/32" 5- 85847 5-7/8" 85580 85581 III 7-3/4" 8-3/8" 5- 85848 6" 85580 85581 III 7-7/8" 8-15/64" 5- 85849 6-1/8" 85580 85581 III 7-7/8" 8-13/16" 5- 85850 6-1/8" 85580 85581 III 8" 8-1/32" 5- <td>85838</td> <td>4-3/4"</td> <td>85578</td> <td>85579</td> <td>III</td> <td>7"</td> <td>6-13/16"</td> <td>5-63</td>	85838	4-3/4"	85578	85579	III	7"	6-13/16"	5-63
85841 $5-1/8"$ 8557885579III $7-1/2"$ $7-7/32"$ $5-85842$ 85842 $5-1/4"$ 8557885579III $7-1/2"$ $7-23/64"$ $5-85843$ 85843 $5-3/8"$ 8557885579III $7-3/4"$ $7-1/2"$ $5-85844$ 85843 $5-1/2$ 8557885579III $7-3/4"$ $7-21/32"$ $5-85845$ 85845 $5-5/8"$ 8557885579III $7-3/4"$ $7-51/64"$ $5-85846$ 85846 $5-3/4"$ 8558085581III $7-3/4"$ $7-51/64"$ $5-85847$ 85847 $5-7/8"$ 8558085581III $7-3/4"$ $8-3/32"$ $5-85848$ 6"8558085581III $7-7/8"$ $815/64"$ $5-85849$ $6-1/8"$ 8558085581III $7-7/8"$ $8-17/32"$ $5-85850$ 85851 $6-3/8"$ 8558085581III $7-7/8"$ $8-17/32"$ $5-85852$ $6-1/4"$ 8558085581III $8"$ $8-1/316"$ $5-85852$ $6-1/2"$ 85580 85581 III $8"$ $8-1/32"$ $5-85852$ $6-7/8"$ 85580 85581 III $8"$ $9-3/32"$ $6-85854$ $6-3/4"$ 85580 85581 III $8"$ $9-1/4"$ $6-85855$ $6-7/8"$ 85580 85581 III $8"$ $9-1/4"$ $6-85855$ $6-7/8"$ 85580 85581 III $8"$ $9-1/4"$ $6-858556$ $7'$ 85580 85581 III $8''$ $9-$	85839	4-7/8"	85578	85579	111	7-1/4"	6-61/64"	5-63
85842 5-1/4" 85578 85579 III 7-1/2" 7-23/64" 5- 85843 5-3/8" 85578 85579 III 7-3/4" 7-1/2" 5- 85844 5-1/2 85578 85579 III 7-3/4" 7-21/32" 5- 85845 5-5/8" 85578 85579 III 7-3/4" 7-51/64" 5- 85846 5-3/4" 85580 85581 III 7-3/4" 7-15/16" 5- 85847 5-7/8" 85580 85581 III 7-3/4" 8-3/32" 5- 85848 6" 85580 85581 III 7-3/4" 8-3/8" 5- 85849 6-1/8" 85580 85581 III 7-7/8" 8-17/32" 5- 85850 6-1/4" 85580 85581 III 8''' 8-17/32" 5- 85851 6-3/8" 85580 85581 III 8''' 8-17/2" 5- 85852 6-1/2" 85580 85581 III 8''' 8-1/64" 6- <	85840	5"	85578	85579	III	7-1/2"	7-5/64"	5-63
85843 5-3/8" 85578 85579 III 7-3/4" 7-1/2" 5- 85844 5-1/2 85578 85579 III 7-3/4" 7-21/32" 5- 85845 5-5/8" 85578 85579 III 7-3/4" 7-51/64" 5- 85846 5-3/4" 85580 85581 III 7-3/4" 7-15/16" 5- 85847 5-7/8" 85580 85581 III 7-3/4" 8-3/32" 5- 85848 6" 85580 85581 III 7-7/8" 8-3/32" 5- 85849 6-1/8" 85580 85581 III 7-7/8" 8-3/8" 5- 85850 6-1/4" 85580 85581 III 7-7/8" 8-17/32" 5- 85851 6-3/8" 85580 85581 III 8" 8-1/316" 5- 85852 6-1/2" 85580 85581 III 8" 8-1/316" 5- 85853 6-5/8" 85580 85581 III 8" 9-3/32" 6-	85841	5-1/8"	85578	85579	III	7-1/2"	7-7/32"	5-63
85844 5-1/2 85578 85579 III 7-3/4" 7-21/32" 5- 85845 5-5/8" 85578 85579 III 7-3/4" 7-51/64" 5- 85846 5-3/4" 85580 85581 III 7-3/4" 7-15/16" 5- 85846 5-3/4" 85580 85581 III 7-3/4" 8-3/32" 5- 85847 5-7/8" 85580 85581 III 7-3/4" 8-3/32" 5- 85848 6" 85580 85581 III 7-7/8" 8-3/8" 5- 85849 6-1/8" 85580 85581 III 7-7/8" 8-3/8" 5- 85850 6-1/4" 85580 85581 III 7-7/8" 8-17/32" 5- 85851 6-3/8" 85580 85581 III 8" 8-21/32" 5- 85852 6-1/2" 85580 85581 III 8" 8-13/16" 5- 85853 6-5/8" 85580 85581 III 8" 9-3/32" 6-	85842	5-1/4"	85578	85579	111	7-1/2"	7-23/64"	5-63
85844 5-1/2 85578 85579 III 7-3/4" 7-21/32" 5- 85845 5-5/8" 85578 85579 III 7-3/4" 7-51/64" 5- 85846 5-3/4" 85580 85581 III 7-3/4" 7-15/16" 5- 85846 5-3/4" 85580 85581 III 7-3/4" 8-3/32" 5- 85847 5-7/8" 85580 85581 III 7-3/4" 8-3/32" 5- 85848 6" 85580 85581 III 7-7/8" 8-3/8" 5- 85849 6-1/8" 85580 85581 III 7-7/8" 8-3/8" 5- 85850 6-1/4" 85580 85581 III 7-7/8" 8-17/32" 5- 85851 6-3/8" 85580 85581 III 8" 8-13/16" 5- 85852 6-1/2" 85580 85581 III 8" 8-13/16" 5- 85853 6-5/8" 85580 85581 III 8" 9-3/32" 6-	85843	5-3/8"	85578	85579	111	7-3/4"	7-1/2"	5-63
85845 5-5/8" 85578 85579 III 7-3/4" 7-51/64" 5- 85846 5-3/4" 85580 85581 III 7-3/4" 7-15/16" 5- 85847 5-7/8" 85580 85581 III 7-3/4" 8-3/32" 5- 85848 6" 85580 85581 III 7-7/8" 8-3/8" 5- 85849 6-1/8" 85580 85581 III 7-7/8" 8-3/8" 5- 85850 6-1/4" 85580 85581 III 7-7/8" 8-17/32" 5- 85851 6-3/8" 85580 85581 III 8'' 8-13/16" 5- 85852 6-1/2" 85580 85581 III 8" 8-13/16" 5- 85853 6-5/8" 85580 85581 III 8" 8-13/16" 5- 85854 6-3/4" 85580 85581 III 8" 9-13/32" 6- 85856 7" 85580 85581 III 8" 9-17/32" 6- 8				85579				5-63
85846 5-3/4" 85580 85581 III 7-3/4" 7-15/16" 5- 85847 5-7/8" 85580 85581 III 7-3/4" 8-3/32" 5- 85848 6" 85580 85581 III 7-7/8" 8-3/32" 5- 85849 6-1/8" 85580 85581 III 7-7/8" 8-3/8" 5- 85850 6-1/4" 85580 85581 III 7-7/8" 8-3/8" 5- 85851 6-3/8" 85580 85581 III 8" 8-21/32" 5- 85852 6-1/2" 85580 85581 III 8" 8-13/16" 5- 85853 6-5/8" 85580 85581 III 8" 8-13/16" 5- 85854 6-3/4" 85580 85581 III 8" 8-13/16" 5- 85855 6-7/8" 85580 85581 III 8" 8-13/16" 6- 85856 7" 85580 85581 III 8" 9-3/32" 6- <	85845	5-5/8"	85578	85579	111			5-63
85847 5-7/8" 85580 85581 III 7-3/4" 8-3/32" 5- 85848 6" 85580 85581 III 7-7/8" 815/64" 5- 85849 6-1/8" 85580 85581 III 7-7/8" 8-3/8" 5- 85850 6-1/4" 85580 85581 III 7-7/8" 8-17/32" 5- 85851 6-3/8" 85580 85581 III 8" 8-21/32" 5- 85852 6-1/2" 85580 85581 III 8" 8-13/16" 5- 85853 6-5/8" 85580 85581 III 8" 8-61/64" 6- 85854 6-3/4" 85580 85581 III 8" 9-3/32" 6- 85855 6-7/8" 85580 85581 III 8" 9-1/4" 6- 85856 7" 85580 85581 III 8" 9-17/32" 6- 85857 7-1/8" 85580 85581 III 8-1/2" 9-11/16" 6- <							· · · · · · · · · · · · · · · · · · ·	5-63
85848 6" 85580 85581 III 7-7/8" 815/64" 5- 85849 6-1/8" 85580 85581 III 7-7/8" 8-3/8" 5- 85850 6-1/4" 85580 85581 III 7-7/8" 8-3/8" 5- 85851 6-3/8" 85580 85581 III 8" 8-21/32" 5- 85852 6-1/2" 85580 85581 III 8" 8-13/16" 5- 85852 6-1/2" 85580 85581 III 8" 8-13/16" 5- 85853 6-5/8" 85580 85581 III 8" 8-61/64" 6- 85854 6-3/4" 85580 85581 III 8" 9-3/32" 6- 85855 6-7/8" 85580 85581 III 8" 9-1/4" 6- 85856 7" 85580 85581 III 8" 9-17/32" 6- 85858 7-1/8" 85580 85581 III 8-1/2" 9-11/16" 6- 85								5-63
85849 6-1/8" 85580 85581 III 7-7/8" 8-3/8" 5- 85850 6-1/4" 85580 85581 III 7-7/8" 8-17/32" 5- 85851 6-3/8" 85580 85581 III 8" 8-21/32" 5- 85852 6-1/2" 85580 85581 III 8" 8-13/16" 5- 85853 6-5/8" 85580 85581 III 8" 8-61/64" 6- 85854 6-3/4" 85580 85581 III 8" 9-3/32" 6- 85855 6-7/8" 85580 85581 III 8" 9-1/4" 6- 85856 7" 85580 85581 III 8" 9-17/32" 6- 85857 7-1/8" 85580 85581 III 8" 9-17/32" 6- 85858 7-1/4" 85580 85581 III 8-1/2" 9-11/16" 6- 85859 7-3/8" 85580 85581 III 8-1/2" 9-53/64" 6-								5-63
85850 6-1/4" 85580 85581 III 7-7/8" 8-17/32" 5- 85851 6-3/8" 85580 85581 III 8" 8-21/32" 5- 85852 6-1/2" 85580 85581 III 8" 8-13/16" 5- 85853 6-5/8" 85580 85581 III 8" 8-61/64" 6- 85854 6-3/4" 85580 85581 III 8" 9-3/32" 6- 85855 6-7/8" 85580 85581 III 8" 9-1/4" 6- 85856 7" 85580 85581 III 8" 9-1/4" 6- 85857 7-1/8" 85580 85581 III 8" 9-17/32" 6- 85858 7-1/4" 85580 85581 III 8-1/2" 9-11/16" 6- 85859 7-3/8" 85580 85581 III 8-1/2" 9-53/64" 6- 85860 7-1/2" 85580 85581 III 8-1/2" 9-31/32" 6-								5-63
85851 6-3/8" 85580 85581 III 8" 8-21/32" 5- 85852 6-1/2" 85580 85581 III 8" 8-13/16" 5- 85853 6-5/8" 85580 85581 III 8" 8-13/16" 5- 85853 6-5/8" 85580 85581 III 8" 8-61/64" 6- 85854 6-3/4" 85580 85581 III 8" 9-3/32" 6- 85855 6-7/8" 85580 85581 III 8" 9-1/4" 6- 85856 7" 85580 85581 III 8" 9-17/32" 6- 85857 7-1/8" 85580 85581 III 8" 9-17/32" 6- 85858 7-1/4" 85580 85581 III 8-1/2" 9-11/16" 6- 85859 7-3/8" 85580 85581 III 8-1/2" 9-53/64" 6- 85860 7-1/2" 85580 85581 III 8-1/2" 9-31/32" 6- <						-		5-63
85852 6-1/2" 85580 85581 III 8" 8-13/16" 5- 85853 6-5/8" 85580 85581 III 8" 8-61/64" 6- 85854 6-3/4" 85580 85581 III 8" 9-3/32" 6- 85855 6-7/8" 85580 85581 III 8" 9-1/4" 6- 85856 7" 85580 85581 III 8" 9-1/4" 6- 85856 7" 85580 85581 III 8" 9-1/32" 6- 85857 7-1/8" 85580 85581 III 8" 9-17/32" 6- 85858 7-1/4" 85580 85581 III 8-1/2" 9-11/16" 6- 85859 7-3/8" 85580 85581 III 8-1/2" 9-53/64" 6- 85860 7-1/2" 85580 85581 III 8-1/2" 9-31/32" 6- 85861 7-5/8" 85580 85581 III 8-1/2" 10-1/8" 6-						-		5-63
85853 6-5/8" 85580 85581 III 8" 8-61/64" 6- 85854 6-3/4" 85580 85581 III 8" 9-3/32" 6- 85855 6-7/8" 85580 85581 III 8" 9-1/4" 6- 85856 7" 85580 85581 III 8" 9-25/64" 6- 85857 7-1/8" 85580 85581 III 8" 9-17/32" 6- 85858 7-1/4" 85580 85581 III 8" 9-17/32" 6- 85859 7-3/8" 85580 85581 III 8-1/2" 9-53/64" 6- 85860 7-1/2" 85580 85581 III 8-1/2" 9-31/32" 6- 85861 7-5/8" 85580 85581 III 8-1/2" 9-31/32" 6-								5-63
85854 6-3/4" 85580 85581 III 8" 9-3/32" 6- 85855 6-7/8" 85580 85581 III 8" 9-1/4" 6- 85856 7" 85580 85581 III 8" 9-25/64" 6- 85857 7-1/8" 85580 85581 III 8" 9-17/32" 6- 85858 7-1/4" 85580 85581 III 8" 9-17/32" 6- 85858 7-1/4" 85580 85581 III 8-1/2" 9-11/16" 6- 85859 7-3/8" 85580 85581 III 8-1/2" 9-53/64" 6- 85860 7-1/2" 85580 85581 III 8-1/2" 9-31/32" 6- 85861 7-5/8" 85580 85581 III 8-1/2" 10-1/8" 6-								6-1/2
85855 6-7/8" 85580 85581 III 8" 9-1/4" 6- 85856 7" 85580 85581 III 8" 9-25/64" 6- 85857 7-1/8" 85580 85581 III 8" 9-17/32" 6- 85858 7-1/4" 85580 85581 III 8-1/2" 9-11/16" 6- 85859 7-3/8" 85580 85581 III 8-1/2" 9-53/64" 6- 85860 7-1/2" 85580 85581 III 8-1/2" 9-53/64" 6- 85860 7-1/2" 85580 85581 III 8-1/2" 9-31/32" 6- 85861 7-5/8" 85580 85581 III 8-1/2" 10-1/8" 6-								6-1/2
85856 7" 85580 85581 III 8" 9-25/64" 6- 85857 7-1/8" 85580 85581 III 8" 9-17/32" 6- 85858 7-1/4" 85580 85581 III 8-1/2" 9-11/16" 6- 85859 7-3/8" 85580 85581 III 8-1/2" 9-53/64" 6- 85860 7-1/2" 85580 85581 III 8-1/2" 9-31/32" 6- 85861 7-5/8" 85580 85581 III 8-1/2" 9-31/32" 6-								6-1/2
85857 7-1/8" 85580 85581 III 8" 9-17/32" 6- 85858 7-1/4" 85580 85581 III 8-1/2" 9-11/16" 6- 85859 7-3/8" 85580 85581 III 8-1/2" 9-53/64" 6- 85860 7-1/2" 85580 85581 III 8-1/2" 9-31/32" 6- 85861 7-5/8" 85580 85581 III 8-1/2" 9-31/32" 6-								6-1/2
85858 7-1/4" 85580 85581 III 8-1/2" 9-11/16" 6- 85859 7-3/8" 85580 85581 III 8-1/2" 9-53/64" 6- 85860 7-1/2" 85580 85581 III 8-1/2" 9-31/32" 6- 85861 7-5/8" 85580 85581 III 8-1/2" 10-1/8" 6-								
85859 7-3/8" 85580 85581 III 8-1/2" 9-53/64" 6- 85860 7-1/2" 85580 85581 III 8-1/2" 9-31/32" 6- 85861 7-5/8" 85580 85581 III 8-1/2" 10-1/8" 6-								6-1/2
85860 7-1/2" 85580 85581 III 8-1/2" 9-31/32" 6- 85861 7-5/8" 85580 85581 III 8-1/2" 10-1/8" 6-								6-1/2
85861 7-5/8" 85580 85581 III 8-1/2" 10-1/8" 6-						-		6-1/2
								6-1/2
85862 7-3/4" 85580 85581 III 8-1/2" 10-1/4" 6-								6-1/2
								6-1/2
85863 7-7/8" 85582 85583 III 8-3/4" 10-13/32" 8"	85863	7-7/8"	85582	85583	III	8-3/4"	10-13/32"	8"

Meets or exceeds ASME B107.110. Refer to reference diagrams on page 255.





WARNING: COMFORT DR PLASTIC GRIPS DO NOT PROTECT AGAINST ELECTRIC SHOCK



2-1/2" DRIVE IMPACT SOCKETS





"O" RINGS

PART NUMBER	0.0.	1.0.	WIDTH
85576	4-1/2"	4"	1/4"
85578	5-1/2"	5"	1/4"
85580	6"	5-1/2"	1/4"
85582	7-1/2"	7"	1/4"

Made in China.

RETAINER PINS



I.D.

+ "₩" WIDTH

PART NUMBER	0.0.	LENGTH
85577	5/16"	4-3/8"
85579	5/16"	5-3/8"
85581	5/16"	5-7/8"
85583	5/16"	7-3/8"













2-1/2" DRIVE IMPACT SOCKETS

(IJ)





858-60mm 858-65mm		RING	PIN	SHAPE	L	DS	00	BD
858-65mm	60mm	85576	85577	1	139.45	117.09	127.25	35.41
	65mm	85576	85577	1	139.45	117.09	127.25	38.35
858-70mm	70mm	85576	85577	П	142.62	127.25	127.25	41.30
858-75mm	75mm	85576	85577	П	142.62	127.25	127.25	44.2
858-80mm	80mm	85576	85577	П	145.80	127.25	127.25	47.19
858-85mm	85mm	85576	85577	П	145.80	139.95	139.95	50.14
858-90mm	90mm	85576	85577	П	145.80	139.95	139.95	53.1
858-95mm	95mm	85578	85579	П	158.50	149.73	149.73	56.0
858-100mm	100mm	85578	85579	11	158.50	149.73	149.73	59.0
858-105mm	105mm	85578	85579	П	158.50	152.91	152.91	61.9
858-110mm	110mm	85578	85579	Ш	171.20	162.43	151.89	64.9
858-115mm	115mm	85578	85579	Ш	177.55	162.43	151.89	67.8
858-120mm	120mm	85578	85579	Ш	177.55	171.45	151.89	70.7
858-125mm	125mm	85578	85579	Ш	183.90	178.31	151.89	73.7
858-130mm	130mm	85578	85579	Ш	190.25	184.66	151.89	76.7
858-135mm	135mm	85578	85579	Ш	196.60	191.01	151.89	79.6
858-140mm	140mm	85578	85579	Ш	196.60	197.36	151.89	82.6
858-145mm	145mm	85578	85579	Ш	196.60	203.71	151.89	85.5
858-150mm	150mm	85578	85579	Ш	199.77	203.71	151.89	88.4
858-155mm	155mm	85578	85579	Ш	199.77	209.55	151.89	91.4
858-160mm	160mm	85578	85579	Ш	202.95	216.41	151.89	94.4
858-165mm	165mm	85578	85579	Ш	202.95	222.25	151.89	97.3
858-170mm	170mm	85580	85581	Ш	202.95	228.60	165.10	100.
858-175mm	175mm	85580	85581	Ш	202.95	234.95	165.10	103.
858-180mm	180mm	85580	85581	Ш	206.12	241.30	165.10	106.
858-185mm	185mm	85580	85581	Ш	209.30	244.09	165.10	109.
858-190mm	190mm	85580	85581	Ш	212.47	249.17	165.10	112.
858-200mm	200mm	85582	85583	Ш	218.82	260.35	165.10	118.
858-210mm	210mm	85582	85583	Ш	225.17	269.49	165.10	120.
858-215mm	215mm	85582	85583	Ш	228.35	274.96	165.10	120.

Meets or exceeds ASME B107.110. Refer to reference diagrams on page 255.













3-I/2" DRIVE IMPACT SOCKETS

6 PT. IMPACT SOCKETS

(U)





		OUUNLIU					\mathbf{U}
	PART NUMBER	NOM. SIZE	SHAPE	L	DS	00	BD
١	86837	4-5/8"	II	12"	7-3/4"	7-3/4"	2-7/8"
	86840	5"	П	12"	7-27/32"	7-27/32"	3"
	86843	5-3/8"	П	12"	8"	8"	3-1/4"
	86846	5-3/4"	III	12"	8-7/16"	8"	3-1/2"
	86849	6-1/8"	Ш	12"	8-7/8"	8"	3-7/8"
	86852	6-1/2"	III	12"	9-5/16"	8"	4"
	86855	6-7/8"	III	12"	9-3/4"	8"	4-1/4"
	86858	7-1/4"	Ш	12"	10"	8"	4-5/16"
	86863	7-7/8"	III	12"	10-3/4"	8"	4-1/2"
	86864	8"	III	12"	10-27/32"	8"	4-1/2"
	86867	8-3/8"	Ш	12"	11-5/16"	8"	4-3/4"
	86873	9-1/8"	III	12"	12-3/16"	8"	5"
	86878	9-3/4"	Ш	12"	12-7/8"	8"	5-3/4"
	86882	10-1/4"	III	12"	13-1/2"	8"	6-1/2"

Refer to reference diagrams on page 255.











#5 SPLINE DRIVE IMPACT SOCKETS & ATTACHMENTS





#5 SPLINE DRIVE IMPACT SOCKETS

Л

Wright Tool spline drive sockets and adaptors are manufactured from 4140 alloy steel and heat treated for maximum strength. Openings are hot forged to close tolerances and the 14 tooth female spline is designed for a snug fit. It also has an internal groove that fits the locking devices on all #5 Spline Drive Impact Wrenches.

PART	NUMBER	DESCRIPTION

5800	#5 Spline Impact Universal

Meets or exceeds ASME B107.110.

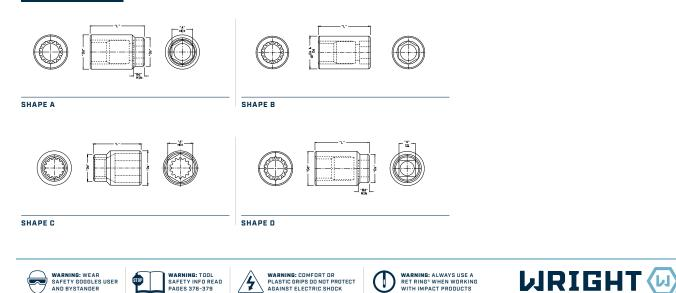


#5 SPLINE IMPACT ADAPTOR

PART NUMBER	NOM. SIZE	L	DS	00	BD	
5901	#5F x 1"M"	3-21/32"	-	2-3/8"	-	

Meets or exceeds ASME B107.110. Guarantee does not apply.

REFERENCE DIAGRAMS



#5 SPLINE DRIVE IMPACT SOCKETS



#5 SPLINE DRIVE 6 PT. STANDARD IMPACT SOCKETS

U

PART NUMBER	NOM. SIZE	SHAPE	L	DS	00
5828	7/8"	Α	3-1/16"	1-17/32"	2-3/8"
5830	15/16"	Α	3-1/16"	1-9/16"	2-3/8"
5832	1"	Α	3-1/16"	1-21/32"	2-3/8"
5834	1-1/16"	Α	3-1/16"	1-3/4"	2-3/8"
5836	1-1/8"	Α	3-1/16"	1-13/16"	2-3/8"
5838	1-3/16"	Α	3-1/16"	1-61/64"	2-3/8"
5840	1-1/4"	Α	3-1/16"	2-1/8"	2-3/8"
5842	1-5/16"	В	3-1/16"	2-3/8"	2-3/8"
5844	1-3/8"	В	3-1/16"	2-3/8"	2-3/8"
5846	1-7/16"	С	3-1/16"	2-9/16"	2-3/8"
5848	1-1/2"	С	3-1/16"	2-5/8"	2-3/8"
5852	1-5/8"	С	3-1/16"	2-3/4"	2-7/16"
5856	1-3/4"	С	3-1/16"	2-7/8"	2-1/2"
5858	1-13/16"	С	3-1/16"	3"	2-1/2"
5860	1-7/8"	С	3-1/16"	3"	2-1/2"
5864	2"	С	3-1/16"	3-1/8"	2-1/2"

Refer to reference diagrams on page 260.

#5 SPLINE DRIVE 6 PT. DEEP IMPACT SOCKETS

						•
PART NUMBER	NOM. SIZE	SHAPE	L	DS	00	BD
5934	1-1/16"	А	3-3/4"	1-3/4"	2-3/8"	13/16"
5936	1-1/8"	А	3-3/4"	1-13/16"	2-3/8"	13/16"
5938	1-3/16"	А	3-3/4"	2-1/16"	2-3/8"	5/8"
5940	1-1/4"	А	3-3/4"	2-3/32"	2-3/8"	29/32"
5942	1-5/16"	В	3-3/4"	2-3/8"	2-3/8"	49/64"
5946	1-7/16"	В	3-3/4"	2-3/8"	2-3/8"	49/64"
5948	1-1/2"	В	3-3/4"	2-3/8"	2-3/8"	7/8"

Meets or exceeds ASME B107.110. Refer to reference diagrams on page 260.



#5 SPLINE DRIVE SQUARE IMPACT SOCKETS

PART NUMBER	NOM. SIZE	SHAPE	L	DS	00	BD
5993	13/16" sq.	D	3-1/16"	1-25/32"	2-3/8"	3/4"
5995	15/16" sq.	D	3-1/16"	2"	2-3/8"	17/32"

Meets or exceeds ASME B107.110. Refer to reference diagrams on page 260.

MADE IN US

(6)

6







----- TORQUE WRENCHES SAFETY

TOROUE WRENCHES

Users and bystanders must wear safety goggles.

To avoid possible eye injury from flying objects, safety goggles or equivalent protection conforming to ANSI Z87.1 shall be worn and kept clean by the user and all nersons in the immediate area where any tool is being used.

Comfort or plastic grips on handles are not intended to give any degree of protection against electric shock and shall not be used on or near live electric circuits.

Torque wrenches are a precision instrument. Read the instruction manual completely before using any torque wrench and learn the proper method to operate, maintain and store torque wrenches.

Torque wrenches are to be used to tighten fasteners only. Do not use torque wrenches to loosen or remove fasteners.

Users shall apply a controlled force with a stance adjusted and braced to prevent rapid bodily movement or a fall if sudden release occurs.

Always pull, do not push to apply torque.

Do not use torque wrenches with sockets or fasteners showing wear or cracks.

Keep torque wrenches clean. The ratchet mechanism may slip or break if dirty, mismatched or worn parts are used.

Make sure the direction lever is fully engaged.

Take care to never overload a torque wrench past its maximum torque capacity.

Torque wrenches are to TOROUE be used by hand only. MULTIPLIERS Do not use cheater bars

or any other means of

increasing leverage.

Use the appropriate

drive size. Select the

torque wrench drive

that is in the mid-range

of the desired torque.

Never expose any

torque wrench to

excessive heat,

the hardness or

Never use torque

as a hammer.

comes first.

wrenches for prying or

Send torque wrenches

to a qualified lab for

calibration at least

once a year or every

Inspect and discard

toraue wrenches

bent, worn or damaged

5,000 cycles, whichever

the tool.

which may change

microstructure and ruin

Users and bystanders must wear safety goggles.

To avoid possible eye injury from flying objects, safety goggles or equivalent protection conforming to ANSI Z87.1 shall be worn and kept clean by the user and all nersons in the immediate area where any tool is being used.

A torque multiplier generates an output torque much greater than the input torque. Do not use a torque multiplier without reading and learning the safety and operating instructions that are provided with each torque multiplier.

Users must wear hard hats, gloves and steel toed boots.

Do not use impact guns with torque multipliers.

Users shall apply a controlled force with a stance adjusted and braced to prevent rapid bodily movement or a fall if sudden release occurs.

Only use impact sockets with torque multipliers and secure to the output square with a retaining pin & O-ring. Never use hand sockets or any attachments (including adaptors) with torque multipliers.

Before each use, inspect and replace any torque multiplier output squares showing signs of wear or cracks.

Before each use, inspect and tighten the torque multiplier holding screws.

Before each use. inspect and replace any impact sockets or fasteners showing signs of wear or cracks.

Do not use breaker bars with torque multipliers.

TORQUE WRENCHES & TOOLS

FOR YEARS, TORQUE WRENCHES HAVE BEEN

THE STANDARD FOR TIGHTENING NUTS

AND BOLTS THAT CLAMP PARTS TOGETHER.

WRIGHT OFFERS A LINE OF TORQUE

WRENCHES IN THREE STYLES-

MICRO-ADJUSTABLE, DIAL, AND ELECTRIC

DIAL TYPE. WE ALSO OFFER TORQUE

SCREWDRIVERS AND TORQUE MULTIPLIERS.



TORQUE WRENCHES




MICRO-ADJUSTABLE "CLICK TYPE" METAL HANDLE TORQUE WRENCHES

Precision instrument for precise tightening on installation applications. Accurate, ± 4% clockwise, ± 6% counterclockwise direction @ 20% to 100% of scale range. All parts made from alloy tool steel for long life accuracy and durability during industrial use. Pull down lock ring, rotate grip to desired torque setting and release lock ring for positive locking position. During use, a distinct "breaking" action and clicking noise occurs when the set torque has been realized. Dual scale – English and metric. Easy to read, laser marked scales. Handles are lightly knurled for a positive, non-slip grip. Ratchet head models are 24 tooth industrial grade ratchets. Each torque wrench has its own serial number and "Certificate of Calibration" traceable to N.I.S.T. Meets or exceeds ASME B107.300 Torque Instrument standard. Torque wrenches stored in a black blow molded plastic box except 8447, 8448 are in a red metal box and 8449 is in a cardboard box. 8447 and 8448 each have 1 extension and 8449 has 2 extensions. Extensions must be used for correct torquing.

U

PART	DRIVE Size (Inch)	ACCURATE Torque Range English	UOM	INCR.	ACCURATE Torque Range Metric	иом	INCR.	HEAD STYLE	A Length (Inch)	B Working End Width (inch)	C Working End Thickness (Inch)	D WIDTH ACROSS KNOB (INCH)	PART WT. [LBS.]	SHIP WT. (LBS.)
		INCH POUNDS												
2477	1/4	30-150	in-lbs	1	3.40-16.90	N.m	0.11	Ratchet	10	1.06	0.93	1.06	0.87	1.50
3478	3/8	40-200	in-lbs	1	4.50-22.60	N.m	0.11	Ratchet	10	1.06	0.93	1.06	0.89	1.50
3479	3/8	200-1,000	in-lbs	5	22.60-113	N.m	0.60	Ratchet	15.5	1.43	1.20	1.40	2.50	3.40
4476	1/2	700-1,600	in-lbs	10	79.10-180.80	N.m	1.10	Ratchet	19	1.70	1.40	1.40	3.15	4.50
4479	1/2	500-2,500	in-lbs	10	56.50-282.50	N.m	1.10	Ratchet	19.25	1.70	1.40	1.40	3.15	4.50
		FOOT POUNDS												
3447	3/8	15-75	ft-lbs	0.5	20.30-101.70	N.m	0.70	Ratchet	15.5	1.43	1.20	1.40	2.50	3.40
3477	3/8	20-100	ft-lbs	0.5	27.10-135.60	N.m	0.70	Ratchet	15.5	1.43	1.20	1.40	2.50	3.40
4477	1/2	30-150	ft-lbs	1	40.70-203.40	N.m	1.30	Ratchet	19	1.70	1.40	1.40	3.15	4.50
4478	1/2	50-250	ft-lbs	1	67.80-339	N.m	1.30	Ratchet	24	1.70	1.40	1.40	3.75	5.14
6448	3/4	120-600	ft-lbs	5	163-813	N.m	6.80	Ratchet	41	2.50	2	1.40	11.75	17.60
8447	1	200-1,000	ft-lbs	5	271-1,356	N.m	7	Ratchet	70	3	3	1.50	26.25	42.50
8448	1	200-1,000	ft-lbs	5	371-1,356	N.m	7	Fixed Head	70	3	3	1.50	23.10	39.40
8449	1	400-2,000	ft-lbs	10	N/A		N/A	Fixed Head	108	4	4.25	2.20	52.50	56.60



REPAIR KITS

REPAIR KITS	
61-100-8RKTONY	Ratchet head repair kit for 2477
46-500-12RKTONY	Ratchet head repair kit for 3447, 3477, 3479
61-100-10RKTONY	Ratchet head repair kit for 3478
96-500-8RKTONY	Ratchet head repair kit for 4476, 4477, 4478, 4479
9610-0112RK	Ratchet head repair kit for 6448
9610-0111RK	Ratchet head repair kit for 8447

4









TORQUE WRENCHES



DIAL TOROUE WRENCHES

Precision instrument for precise tightening on installation applications. Accurate, ± 4% clockwise and counterclockwise directions @ 20% to 100% of scale range. Sturdy torsion beam design for long life and accuracy. Large easy to read dial is shock resistant and protected by a tough metal guard. Dual scale - English and metric. Memory needle retains highest torque value applied. 6472, 8471 and 8472 are electric and include a light with audible buzzer. Each torque wrench has its own serial number and storage box. Certificate of Calibration traceable to N.I.S.T. Meets or exceeds ASME B107.300 Torque Instrument standard. All dial torque wrenches are fixed head, non ratcheting squares. Torque wrenches stored in a black blow molded plastic box except 8470, 8471 are in a red metal box and 8472 is in a cardboard box, 6470, 6472, 8470 and 8471 each include one extension which must be used for correct torquing. 8472 is a T type wrench with 1" drive internal and external heads and 5 extensions. Requires two person operation.

U

PART	DRIVE Size (inch)	ACCURATE Torque Range English	UOM	INCR.	ACCURATE Torque Range Metric	UOM	INCR.	A Length (Inch)	B Working End Width (Inch)	C Working End Thickness (Inch)	D WIDTH Across DIAL (INCH)	PART WT. (LBS.)	SHIP WT. (LBS.)
		INCH POUNDS											
2470	1/4	6-30	in-lbs	.50	0.70-3.40	N.m	0.10	11.25	1.10	1.20	2.75	1.08	2.50
2471	1/4	15-75	in-lbs	1	1.70-8.50	N.m	0.20	11.25	1.10	1.20	2.75	1.08	2.50
3470	3/8	30-150	in-lbs	2	3-17	N.m	0.50	11.25	1.10	1.20	2.75	1.08	2.50
3471	3/8	50-250	in-lbs	5	6-28	N.m	0.50	11.25	1.10	1.20	2.75	1.08	2.50
3472	3/8	120-600	in-lbs	10	14-68	N.m	2	14.88	1.50	1.20	2.75	1.61	3
		FOOT POUNDS											
3473	3/8	10-50	ft-lbs	1	14-68	N.m	2	14.88	1.50	1.20	2.75	1.61	3
4470	1/2	35-175	ft-lbs	5	47-237	N.m	5	21.75	2.25	1.50	2.75	4	6.20
4471	1/2	50-250	ft-lbs	5	68-339	N.m	10	21.75	2.25	1.50	2.75	4	6.30
6471	3/4	70-350	ft-lbs	10	95-475	N.m	10	28	2.25	1.50	2.75	7.50	13.90
6470	3/4	120-600	ft-lbs	10	160-800	N.m	20	46.75	2.50	1.50	2.75	10	16.30
6472	3/4	120-600	ft-lbs	10	160-800	N.m	20	46.75	2.50	2.50	3.25	9.60	16.40
8470	1	200-1,000	ft-lbs	20	271-1,356	N.m	25	74	2.50	3.50	3	16.90	33.20
8471	1	200-1,000	ft-lbs	20	271-1,356	N.m	25	74	2.50	3.25	3	17	32.80











TORQUE SCREWDRIVERS



TORQUE SCREWDRIVERS-MICRO ADJUSTABLE

Precision instrument for precise tightening on installation applications. Accurate, ± 6% clockwise direction only @ 20% to 100% of scale range. Pull out adjusting knob to unlock, turn the knob for desired setting, push knob in until it clicks. Cam-over torque limiting clutch. 1/4" internal Hex x 3/8" deep Bit Holder with strong, rare earth magnet to secure bit. Triobular comfort grip. Each torque screwdriver has its own serial number and plastic storage box. Certificate of Calibration traceable to N.I.S.T. Meets or exceeds ASME B107.300 Torque Instrument standard.

PART NUMBER	DRIVE SIZE (INCH)	ACCURATE TORQUE RANGE ENGLISH	иом	INCR	HEAD STYLE (INCH)	LENGTH (INCH)	HOLDER DIAMETER (INCH)	GRIP OD (INCH)	PART WEIGHT (LBS)	SHIP WEIGHT (LBS)
2462	1/4	20-100	in-oz	1.00	1/4 Hex Holder	5-1/2	0.43	1.10	0.43	0.55
2463	1/4	3-15	in-lbs	0.20	1/4 Hex Holder	6-1/4	0.43	1.10	0.50	0.61
2464	1/4	8-40	in-lbs	0.50	1/4 Hex Holder	6-3/4	0.43	1.20	0.67	0.78

Note: See page 141–143 1/4" shank replacement bits and part numbers.



IMPORTANT INFORMATION

TORQUE WRENCH RECALIBRATION

If the user does not utilize a control procedure, the lesser of 12 months usage or 5000 cycles shall be used as the default for the recalibration interval. For the first calibration, the period of validity starts with the user's first operation of the tool. Torque wrenches shall be recalibrated immediately if they are dropped or damaged. Clean torque wrenches after use and store properly at their lowest setting.

TORQUE WRENCH WARRANTY

All Wright Tool torque wrenches are warranted against defects in materials or workmanship for a period of one year from the date of purchase. One of our authorized repair facilities, at their discretion, will repair or replace any defective Wright torque wrench returned to their place of business, postage or freight prepaid. All torque wrenches must be accompanied with a dated copy of the sales receipt or purchase order.

The foregoing obligation is Wright Tool's sole liability and the purchaser's sole remedy under this warranty. There are no other warranties expressed or implied, including those of market ability or fitness for purpose. Under no circumstances shall Wright Tool be liable for any special, incidental or consequential damages. This warranty does not apply if the torque wrench has been altered, damaged, abused or improperly maintained. This warranty gives you specific legal rights and you may have other rights which vary from state to state.

Note: Please contact Wright Tool Customer Service at 1-800-321-2902 or FAX 1-800-543-2095 for shipping instructions on the return of all torque wrenches for warranty, repairs or other services. All warranty considerations will be returned to the customer freight prepaid. All non-warranty repairs or calibrations will be returned to the customer with all applicable charges and freight collect.







YOU CAN RELY ON WRIGHT TOOLS TO HELP YOU GET THE JOB DONE. 98% OF OUR PRODUCTS SHIP WITHIN 36 HOURS, OR IN MANY CASES, SOONER.

THAT'S (ALMOST) FASTER THAN YOU CAN SAY 'COMBINATION OPEN END FLARE NUT WRENCH'.

WE UNDERSTAND THAT YOU CAN ONLY DELIVER IF WE DO. VISIT WRIGHTTOOL.COM CONNECT WITH US (f) (2)



TORQUE MULTIPLIERS



TORQUE MULTIPLIERS 9S290P, 9S29I, 9S39I & 9S292

Compact. Low cost. Light weight. Rugged construction.

PART NUMBER	INPUT INTERNAL DRIVE	INPUT Capacity (Ft-lbs)	OUTPUT External Drive	OUTPUT Capacity (FT-LBS)	TORQUE Ratio	ANGLE OF TURN PROTRACTOR	REPLACEABLE SQUARE	A-LENGTH	B-HEAD DIAMETER	C-HEIGHT	PACKAGED WEIGHT (LBS)	PART WEIGHT (LBS)
9S290P*	1/2" SQ	250	3/4" SQ	750	3.0:1	No	No	8-1/2"	2-13/16"	3-1/4"	4.9	4.0
9S291	1/2" SQ	333	3/4" SQ	1,000	3.0:1	No	No	17-1/16"	2-13/16"	3-1/4"	5.7	5.5
9S391*	1/2" SQ	200	3/4" SQ	1,200	6.0:1	Yes	9S391RS	19-9/16"	4"	4"	13.8	9.1
9S292	3/4" SQ	533	1" SQ	2,000	3.75:1	No	No	19-1/2"	4-1/2"	3-3/4"	13.9	12.0

*Packaged in red, molded plastic box. Example: 9S392B Ratio is 13.6 For every 1 ft. lb. input, the output is 13.6 ft. lbs. If the customer needs 1,400 ft. lbs. of torque: 1,400/13.6=103 ft. lbs. of input torque. So the torque wrench needs to be set for 103 ft. lbs. When 103 is achieved multiplier will be sending out 1,400 ft. lbs. to the socket. There is a sticker on the handle of the multiplier to give the user the correct settings in ft. lbs. and Nm [Newton meters]. It has the input and output ranges.



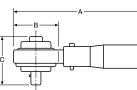
TORQUE MULTIPLIERS 98392B & 98393A

Low input torque. Needle bearings for high efficiency. Input torque holding ratchet – holds multiplier in place during torquing. ±5% accuracy – closer accuracy and torque certificates available. 1/2" square female input. Shearable output squares – drive shear at 3-10% overload to protect tool. A replacement drive included, is easily installed. Angle or turn protractor.

PART NUMBER	INPUT INTERNAL DRIVE	INPUT Capacity (Ft-lbs)	OUTPUT External Drive	OUTPUT Capacity (FT-LBS)	TORQUE Ratio	ANGLE OF TURN PROTRACTOR	REPLACEABLE SQUARE	A-LENGTH	B-HEAD DIAMETER	C-HEIGHT	PACKAGED Weight (LBS)	PART WEIGHT (LBS)
9S392B*	1/2" SQ	162	1" SQ	2,200	13.6:1	Yes	9S392RS	19-9/16"	4-1/16"	5-3/4"	20.2	15.2
9S393A*	1/2" SQ	173	1" SQ	3,200	18.5:1	Yes	9S393RS	19-9/16"	4-1/16"	6-1/2"	22.2	18.3

*Packaged in red, molded plastic box.







REPLACEMENT OUTPUT SQUARES FOR TORQUE MULTIPLIERS

PART NUMBER	DESCRIPTION
9S391RS	3/4" Replacement Square for Multiplier 9S391
9S392RS	1" Replacement Square for Multiplier 9S392B & 9S492
9S393RS	1" Replacement Square for Multiplier 9S393A
9S394RS	1-1/2" Replacement Square for Multiplier 9S394
9S395RS	1-1/2" Replacement Square for Multiplier 9S395

Square shears at 3% - 10% overload to protect tool. Guarantee does not apply.










TORQUE MULTIPLIERS



TORQUE MULTIPLIERS-PLATE REACTION STYLE

PART NUMBER	INPUT INTERNAL DRIVE	INPUT Capacity (FT-LBS)	OUTPUT External Drive	OUTPUT Capacity (FT-LBS)	TORQUE Ratio	ANGLE OF TURN PROTRACTOR	REPLACEABLE SQUARE	A Length	B HEAD DIAMETER	C HEIGHT	PACKAGED Weight (LBS)	PART WEIGHT (LBS)
9\$492	1/2" SQ	162	1" SQ	2,200	13.6:1	No	9S392RS	14"	4-7/8"	5-1/2"	19.2	17.2
9\$394	1/2" SQ	189	1-1/2" SQ	5,000	26.5:1	No	9S394RS	14-7/8"	5-9/16"	8-3/4"	42.5	34.0
9S395	1/2" SQ	154	1-1/2" SQ	8,000	52.0:1	No	9S395RS	15-1/4"	5-13/16"	10-3/4"	56.8	50.3







AIR MOTOR FOR TORQUE MULTIPLIERS

Output Drive: 1/2" Sq. Maximum output torque: 200 ft. lbs. Maximum running air pressure: 60 PSI. Free speed (reversible): 70 RPM. Overall length: 16.25 in.

PART NUMBER	DRIVE SIZE	DESCRIPTION
9S3900A	1/2" Square	Air Motor for Torque Multiplier

Not for use on: 9S290P, 9S291 and 9S292.

WHAT'S THE DIFFERENTIATOR

WHY USE A TORQUE MULTIPLIER?

A torque multiplier is used to reduce the effort needed to tighten or loosen a fastener. By using a torque multiplier, thousands of foot pounds of torque can be accurately applied with a standard 250 foot pound torque wrench.

Wright Tool offers a complete line torque multipliers. These tools offer a simple, inexpensive solution to common bolting challenges. Our multipliers ranging in output torque from 750 ft. lbs. to 8,000 ft. lbs. typically require a maximum input torque of only 200 ft. lbs. or less. All of our tools can be operated with any standard torque wrench and will "multiply" the torque to achieve significantly higher torque outputs. We offer both reaction bar multipliers, which will typically react against a flange, as well as reaction plate multipliers designed to react against an adjacent bolt. Other features of these tools include: Safe, Light—Our unique one-piece construction requires use of just one tool. A single tool is easier to handle and safer to operate vs. stacking a number of multipliers. Single piece construction also makes the package smaller and lighter.

Accurate—Use of needle roller bearings produces more efficient and repeatable output torque (all except 9S290P, 9S291 and 9S292). All models except the 9S292 have a torque accuracy of +/-5%.

Fast—Our input torque holding ratchet assists in holding our multiplier in place while applying torque to fastener, making fastening safer and faster. This feature is standard on all models except 9S290P, 9S291, 9S292 and 9S391. Easy To Use—Our low input torque requirement makes our tools easy to use. Most tools require less than 200 ft. lbs. input to obtain the multipliers maximum output torque.

Service & Support—Excellent application assistance and product support is always available.

Simple—A torque conversion chart is attached directly on top of each tool to show the operator the torque input required for a given torque output.

Precise—An angle of turn protractor included on our 9S391, 9S392 and 9S393 models allows the user to use torque/angle of turn method to tighten fasteners more accurately.









WRIGHT

TOOL CHESTS, **CABINETS & BOXES**

FROM OUR 29" TOP CHESTS TO OUR 75"

MULTI-DRAWER ROLLER CABINETS,

WRIGHT PROVIDES A FULL ARRAY OF

HEAVY-DUTY TOOL STORAGE PRODUCTS.

ALL TOOL CHESTS, CABINETS AND BOXES

ARE CONSTRUCTED OF QUALITY STEEL

AND MADE IN THE USA. OTHER FEATURES

INCLUDE 11 GAUGE PLUG-IN GUIDE FOR

QUICK ADJUSTMENT, POWDER COAT PAINT

FOR SUPERIOR SCRATCH- AND CHEMICAL-

RESISTANCE, FULL LENGTH FORKLIFT BASE

ON ROLLER CABINETS AND OPTIONAL

(IJ)



Do not open more than one drawer at a time.

Users and bystanders

Never use a tool storage unit for an anvil, workbench, ladder, or similar purpose.

To avoid possible eye injury from flying objects, safety goggles or equivalent protection conforming to ANSI Z87.1 shall be worn and kept clean by the user and all persons in the immediate area where any tool is being used.

+ TOOL STORAGE SAFETY

Do not stand or climb

on drawers. Never pull your tool storage unit. Always push so you can see the direction you are traveling and avoid obstacles. Move tool storage units in a controlled manner on smooth, level surfaces. Do not stand on tool boxes, tool chests or tool cabinets.

Do not overload drawers.

Do not move a tool storage unit without locking or securing all drawers or lids.

Never leave tools unattended on top of a tool storage unit.

Make sure that wheels on tool storage units turn freely.

Set the brakes on locking casters when the storage unit is at the work area.

- COLORS OF BLUE AND BLACK.



CABINET REFERENCE DIAGRAM



We sell a unique combination of flexible and heavy duty drawers and shelving that ensures lifetime drawer performance by only using steel ball bearings and heat treated steel rollers in making our systems. With a wide choice of cabinet heights and widths to meet your needs, our tool storage is built to support loads up to 400 lbs per drawer, protect your every day tools and withstand the toughest conditions.




STORAGE YOU'LL SWEAR BY, NOT AT. VISIT WRIGHTTOOL.COM





all 9 toolbox models.



quick adjustment.

carriage with 6 ball bearing rollers and 4 steel rollers.

guarantee.



WARNING: TOOL SAFETY INFO READ PAGES 376-379





30" 2 DRAWER HEAVY DUTY UTILITY CART WUCHD2902RD, BK, BU

Heavy-duty 11 gauge plug-in guide rail for quick adjustment. Heavy-duty 11 gauge carriage with 6 ball bearing rollers and 4 steel rollers. Drawer load rating 400lb. at full extension. Full height sidewalls providing maximum cubic storage capacity. Deep-well shelves contain rubber mats for anti-skid tool placement. Fully MIG welded and surface ground on all eight corners. Full width 45° angle aluminum handles for easy identification of contents. Heavy-duty casters, two swivel with brakes and two are fixed for safe mobile tool storage. Powder coat paint for superior scratch- and chemical-resistance. Security lock with 2 keys. Available in red, black or blue.

โป

30" W · 42" H · 22" D · 230 lbs.

ТҮРЕ	WIDTH	HEIGHT	DEPTH	
Top Shelf	29-1/4"	2-1/8"	21-1/2"	
1 Drawer	24-1/2"	3"	18-1/2"	
1 Drawer	24-1/2"	4-3/4"	18-1/2"	

Storage Capacity: 4,849 in³

WRIGHTTOOL.COM









WARNING: COMFORT OR PLASTIC GRIPS DO NOT PROTECT AGAINST ELECTRIC SHOCK





29 1/4" 4 DRAWER HEAVY DUTY TOP CHEST WTCHD2904RD, BK, BU

Heavy-duty 11 gauge plug-in guide rail for quick adjustment. Heavy-duty 11 gauge carriage with 6 ball bearing rollers and 4 steel rollers. Drawer load rating 400lb, at full extension. Full height sidewalls providing maximum cubic storage capacity. Fully MIG welded and surface ground on all eight corners. Full width 45° angle aluminum handles for easy identification of contents. Powder coat paint for superior scratch- and chemical-resistance. Security lock with 2 keys. Available in red, black or blue.

Ū

29-1/4" W · 16-7/8" H · 15-1/4" D · 185 lbs.

ТҮРЕ	WIDTH	HEIGHT	DEPTH
3 Drawers	24-1/2"	2-1/8"	12"
1 Drawer	24-1/2"	3"	12"

Storage Capacity: 1,507 in³















29 1/4" 7 DRAWER HEAVY DUTY ROLLER CABINET WRCHD2907RD, BK, BU

Heavy-duty 11 gauge plug-in guide rail for quick adjustment. Heavy-duty 11 gauge carriage with 6 ball bearing rollers and 4 steel rollers. Drawer load rating 400lb. at full extension. Full height sidewalls providing maximum cubic storage capacity. Fully MIG welded and surface ground on all eight corners. Full width 45° angle aluminum handles for easy identification of contents. Heavy-duty casters, two swivel with brakes and two are fixed for safe mobile tool storage. Powder coat paint for superior scratch- and chemical-resistance. Standard full length forklift base. Security lock with 2 keys. Available in red, black or blue.

ผ

29-1/4" W · 33-1/2" H · 21-1/2" D · 425 lbs.

ТҮРЕ	WIDTH	HEIGHT	DEPTH	
3 Drawers	24-1/2"	2-1/8"	18"	
3 Drawers	24-1/2"	3"	18"	
1 Drawer	24-1/2"	5-1/2"	18"	

Storage Capacity: 4,686 in³















46 1/2" 10 DRAWER HEAVY DUTY TOP CHEST WTCHD46IORD, BK, BU

Heavy-duty 11 gauge plug-in guide rail for guick adjustment. Heavy-duty 11 gauge carriage with 6 ball bearing rollers and 4 steel rollers. Drawer load rating 400lb. at full extension. Full height sidewalls providing maximum cubic storage capacity. Fully MIG welded and surface ground on all eight corners. Full width 45° angle aluminum handles for easy identification of contents. Powder coat paint for superior scratch- and chemical-resistance. Security lock with 2 keys. Available in red, black or blue.

โป

46-1/2" W · 20-3/4" H · 21-1	1/2" D · 420 lbs.
------------------------------	-------------------

ТҮРЕ		WIDTH	HEIGHT	DEPTH	
Left Bank	3 Drawers	18-1/2"	2-1/8"	18"	
	2 Drawers	18-1/2"	3"	18"	
Right Bank	3 Drawers	18-1/2"	2-1/8"	18"	
	2 Drawers	18-1/2"	3"	18"	

Storage Capacity: 2,831 in³













46 1/2" 12 DRAWER HEAVY DUTY ROLLER CABINET WRCHD4612RD, BK, BU

Heavy-duty 11 gauge plug-in guide rail for guick adjustment. Heavy-duty 11 gauge carriage with 6 ball bearing rollers and 4 steel rollers. Drawer load rating 400lb. at full extension. Full height sidewalls providing maximum cubic storage capacity. Fully MIG welded and surface ground on all eight corners. Full width 45° angle aluminum handles for easy identification of contents. Heavy-duty casters, two swivel with brakes and two are fixed for safe mobile tool storage. Powder coat paint for superior scratch- and chemical-resistance. Standard full length forklift base. Security lock with 2 keys. Available in red, black or blue.

โป

46-1/2" W · 42-1/2" H · 27-3/4" D · 590 lbs.

ТҮРЕ		WIDTH	HEIGHT	DEPTH	
Top Bank	1 Drawer	41-1/2"	3"	24-1/2"	
	3 Drawers	18-1/2"	2-1/8"	24-1/2"	
Left Bank	2 Drawers	18-1/2"	3"	24-1/2"	
	1 Drawer	18-1/2"	5-1/2"	24-1/2"	
	3 Drawers	18-1/2"	2-1/8"	24-1/2"	
Right Bank	1 Drawer	18-1/2"	3-7/8"	24-1/2"	
	1 Drawer	18-1/2"	8-1/2"	24-1/2"	

Storage Capacity: 14,879 in³











52 I/2" 9 DRAWER HEAVY DUTY TOP CHEST WTCHD5209RD, BK, BU

Heavy-duty 11 gauge plug-in guide rail for quick adjustment. Heavy-duty 11 gauge carriage with 6 ball bearing rollers and 4 steel rollers. Drawer load rating 400lb. at full extension. Full height sidewalls providing maximum cubic storage capacity. Fully MIG welded and surface ground on all eight corners. Full width 45° angle aluminum handles for easy identification of contents. Powder coat paint for superior scratch- and chemical-resistance. Security lock with 2 keys.

โป

ТҮРЕ		WIDTH	HEIGHT	DEPTH	
Left Bank	3 Drawers	18-1/2"	2-1/8"	18"	
	2 Drawers	18-1/2"	3"	18"	
Right Bank	2 Drawers	24-1/2"	2-1/8"	18"	
	1 Drawer	24-1/2"	3"	18"	
	1 Drawer	24-1/2"	6-1/8"	18"	

52-1/2" W · 20-3/4" H · 21-1/2" D · 440 lbs.

Storage Capacity: 6,668 in³













Heavy-duty 11 gauge plug-in guide rail for quick adjustment. Heavy-duty 11 gauge carriage with 6 ball bearing rollers and 4 steel rollers. Drawer load rating 400lb. at full extension. Full height sidewalls providing maximum cubic storage capacity. Fully MIG welded and surface ground on all eight corners. Full width 45° angle aluminum handles for easy identification of contents. Heavy-duty casters, two swivel with brakes and two are fixed for safe mobile tool storage. Powder coat paint for superior scratch- and chemical-resistance. Standard full length forklift base. Security lock with 2 keys. Available in red, black or blue.

โป

52-1/2" W · 42-1/2" H · 27-3/4" D · 650 lbs.

ТҮРЕ		WIDTH	HEIGHT	DEPTH	
Top Bank	1 Drawer	47-1/2"	3"	24-1/2"	
	3 Drawers	18-1/2"	2-1/8"	24-1/2"	
Left Bank	2 Drawers	18-1/2"	3"	24-1/2"	
	1 Drawer	18-1/2"	5-1/2"	24-1/2"	
Right Bank	2 Drawers	24-1/2"	2-1/8"	24-1/2"	
	2 Drawers	24-1/2"	3"	24-1/2"	
	1 Drawer	24-1/2"	8-1/2"	24-1/2"	

Storage Capacity: 16,485 in³















29 1/4" II DRAWER ALL-IN-ONE COMBO WTCHD2904RD / WRCHD2907RD BK. BU

Heavy-duty 11 gauge plug-in guide rail for quick adjustment. Heavy-duty 11 gauge carriage with 6 ball bearing rollers and 4 steel rollers. Drawer load rating 400lb, at full extension. Full height sidewalls providing maximum cubic storage capacity. Fully MIG welded and surface ground on all eight corners. Full width 45° angle aluminum handles for easy identification of contents. Heavy-duty casters, two swivel with brakes and two are fixed for safe mobile tool storage. Powder coat paint for superior scratch- and chemical-resistance. Standard full length forklift base. Security lock with 2 keys. Available in red, black or blue.

ผ

29-1/4" W · 50-3/8" H · 21-1/2" D · 610 lbs.

ТҮРЕ	WIDTH	HEIGHT	DEPTH	
3 Drawers	24-1/2"	2-1/8"	12"	
1 Drawer	24-1/2"	3"	12"	
3 Drawers	24-1/2"	2-1/8"	18"	
3 Drawers	24-1/2"	3"	18"	
1 Drawer	24-1/2"	5-1/2"	18"	

Storage Capacity: 6,193 in³

WRIGHTTOOL.COM









WARNING: COMFORT OR PLASTIC GRIPS DO NOT PROTECT AGAINST ELECTRIC SHOCK





46 I/2" 22 DRAWER ALL-IN-ONE COMBO WTCHD46IORD / WRCHD46I2RD, BK, BU

Heavy-duty 11 gauge plug-in guide rail for quick adjustment. Heavy-duty 11 gauge carriage with 6 ball bearing rollers and 4 steel rollers. Drawer load rating 400lb. at full extension. Full height sidewalls providing maximum cubic storage capacity. Fully MIG welded and surface ground on all eight corners. Full width 45° angle aluminum handles for easy identification of contents. Heavy-duty casters, two swivel with brakes and two are fixed for safe mobile tool storage. Powder coat paint for superior scratch- and chemical-resistance. Standard full length forklift base. Security lock with 2 keys. Available in red, black or blue.

โป

46-1/2" W · 63-1/4" H · 27-3/4" D · 1,010 lbs.

ТҮРЕ		WIDTH	HEIGHT	DEPTH
Top Loft Book	3 Drawers	18-1/2"	2-1/8"	18"
Top Left Bank	2 Drawers	18-1/2"	3"	18"
Top Right Bank	3 Drawers	18-1/2"	2-1/8"	18"
	2 Drawers	18-1/2"	3"	18"
Long Drawer	1 Drawer	41-1/2"	3"	24-1/2"
Bottom	2 Drawers	18-1/2"	3"	24-1/2"
Left Bank	1 Drawer	18-1/2"	5-1/2"	24-1/2"
Bottom Right Bank	3 Drawers	18-1/2"	2-1/8"	24-1/2"
	1 Drawer	18-1/2"	3-7/8"	24-1/2"
	1 Drawer	18-1/2"	8-1/2"	24-1/2"

Storage Capacity: 17,710 in³













52 I/2" 2I DRAWER ALL-IN-ONE COMBO WTCHD5209RD / WRCHD5212RD, BK, BU

Heavy-duty 11 gauge plug-in guide rail for quick adjustment. Heavy-duty 11 gauge carriage with 6 ball bearing rollers and 4 steel rollers. Drawer load rating 400lb. at full extension. Full height sidewalls providing maximum cubic storage capacity. Fully MIG welded and surface ground on all eight corners. Full width 45° angle aluminum handles for easy identification of contents. Heavy-duty casters, two swivel with brakes and two are fixed for safe mobile tool storage. Powder coat paint for superior scratch- and chemical-resistance. Standard full length forklift base. Security lock with 2 keys. Available in red, black or blue.

โป

52-1/2" W · 55-7/8" H · 27-3/4" D · 1,090 lbs.

ТҮРЕ		WIDTH	HEIGHT	DEPTH
Top Left Bank	3 Drawers	18-1/2"	2-1/8"	18"
	2 Drawers	18-1/2"	3"	18"
Top Right Bank	2 Drawers	24-1/2"	2-1/8"	18"
	1 Drawer	24-1/2"	3"	18"
	1 Drawer	24-1/2"	6-1/8"	18"
Long Drawer		47-1/2"	3"	24-1/2"
D	3 Drawers	18-1/2"	2-1/8"	24-1/2"
Bottom	2 Drawers	18-1/2"	3"	24-1/2"
Left Bank	1 Drawer	18-1/2"	5-1/2"	24-1/2"
Bottom Right Bank	2 Drawers	24-1/2"	2-1/8"	24-1/2"
	2 Drawers	24-1/2"	3"	24-1/2"
	1 Drawer	24-1/2"	8-1/2"	24-1/2"

Storage Capacity: 23,153 in³











TOOL CHESTS, ROLLER CABINETS & STORAGE BOXES



SPECIAL ORDER: 75 1/2" 13 DRAWER HEAVY DUTY TOP CHEST AND 16 DRAWER ROLLER CABINET WTCHD7513RD / WRCHD7516RD, BK, BU

Heavy-duty 11 gauge plug-in guide rail for quick adjustment. Heavy-duty 11 gauge carriage with 6 ball bearing rollers and 4 steel rollers. Drawer load rating 400lb. at full extension. Available in red, black or blue.

Ы

75 1/2" W • 20 3/4" H • 21 1/2" D							
TYPE		WIDTH	HEIGHT	DEPTH			
13 DRAWER HEAVY	DUTY TOP CHEST						
	3 Drawers	28"	2-1/8"	18"			
Left Bank	2 Drawers	28"	3"	18"			
	1 Drawer	15"	3-7/8"	18"			
Center Bank	1 Drawer	15"	4-3/4"	18"			
Center Dank	1 Drawer	15"	6-1/8"	18"			
Diabt Daak	4 Drawers	18-1/2"	2-1/8"	18"			
Right Bank	1 Drawer	18-1/2"	3-7/8"	18"			

75 1/2" W • 42 1/2" H • 27 3/4" D

TYPE		WIDTH	HEIGHT	DEPTH
16 DRAWER HEAVY	DUTY ROLLER CA	BINET		
Top Bopk	1 Drawer	28"	3"	24-1/2"
Top Bank	2 Drawers	28"	2-1/8"	24-1/2"
	1 Drawer	28"	3"	24-1/2"
Left Bank	1 Drawer	28"	3-7/8"	24-1/2"
Leit Bank	1 Drawer	28"	7-3/4"	24-1/2"
	2 Drawers	15"	3"	24-1/2"
	1 Drawer	15"	6-1/8"	24-1/2"
Center Bank	1 Drawer	15"	7-3/4"	24-1/2"
	4 Drawer	18-1/2"	2-1/8"	24-1/2"
	1 Drawer	18-1/2"	3-7/8"	24-1/2"
Right Bank	1 Drawer	18-1/2"	11"	24-1/2"

Storage Capacity: 8,564 in³

WRIGHTTOOL.COM



19" TOOL BOX WITH TRAY WT1900RD

19" W · 6-1/2" H · 6" D · 5.4 lbs.

ТҮРЕ	WIDTH	HEIGHT	DEPTH	
Overall	19"	6-1/2"	6"	
1 Tray	18-1/2"	2"	5-1/2"	

Storage Capacity: 741 in³



21" HEAVY-DUTY MECHANIC'S BOX WITH TRAY (24-GAUGE) WT2100RD

21" W · 9" H · 8-3/4" D · 10.8 lbs.

ТҮРЕ	WIDTH	HEIGHT	DEPTH	
Overall	21"	9"	8-3/4"	
1 Tray	20-5/8"	2"	8-1/4"	

Storage Capacity: 1,613 in³

21" 3 DRAWER CHEST (PORTABLE) WT2103RD

21" W · 12" H · 8-3/4" D · 20 lbs.

ТҮРЕ	WIDTH	HEIGHT	DEPTH	
Overall	21"	12"	8-3/4"	
2 Drawers	20"	2"	8"	
1 Drawer	20"	2-1/2"	8"	

Storage Capacity: 1,606 in³ Made in China.











Storage Capacity: 28,889 in³

TOOL STORAGE BOXES

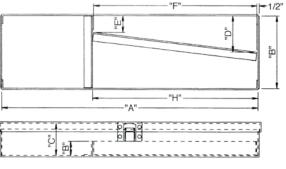


BOX NUMBER	Α	в	C	D	E	F	G	н	REQUIRED CATCH
11	10-3/4"	4-1/2"	1-1/8"	-	—	_	_	_	Chrome Catch
13	13"	5-1/4"	1-1/4"	—	_	_	_	_	Chrome Catch
22	13-1/2"	4-1/4"	2-9/16"	2-13/32"	2-1/8"	13"	2"	_	Chrome Catch
23	11-3/4"	4"	3-5/8"	—	—	—	—	_	Chrome Catch
45**	18-1/4"	5-1/4"	2-1/4"	_	—	_	—	_	Chrome Catch
W316	16-1/4"	3-1/2"	1-1/2"	1-1/16"	21/32"	10-5/8"	5/8"	8-3/32"	Chrome Catch
W408	8"	3-3/4"	1-1/2"	1-1/4"	5/8"	7-15/16"	5/8"	N/A	Chrome Catch
W416	16"	3-3/4"	1-1/2"	1-1/4"	5/8"	9-7/8"	5/8"	7-15/16"	Chrome Catch
W417	17-3/4"	3-3/4"	2"	1-25/32"	13/16"	17-11/16"	1"	—	Chrome Catch
96A*	25-1/2"	5-1/4"	3"	2-3/8"	1-3/8"	24-1/2"	1-7/16"	-	Hasp-Staple Combination Latch
97	4-29/32"	2-5/16"	15/16"	_	_	-	_	-	Chrome Catch
98	20"	4"	1-1/2"	1-13/32"	21/32"	11-11/16"	5/8"	11-3/4	Chrome Catch

(L1)

*Note: 96A box is the only one with a 1/2" dimension and handles at each end. **Note: Box accommodates speeders.

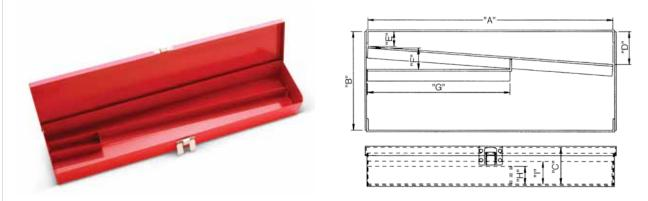




TYPE 2

WRIGHTTOOL.COM

BOX NUMBER	Α	В	C	D	E	F	G	н	1	CATCH
W409	8-11/16"	3-3/4"	1-1/2"	31/32"	21/32"	1-1/16"	2-1/16"	5/8"	5/8"	Chrome Catch
W411	10-5/8"	3-3/4"	2"	1-7/16"	13/16"	1-3/4"	4-11/16"	1"	1"	Chrome Catch
W418	18-3/8"	3-3/4"	2"	1-13/16"	7/8"	15/16"	3-13/32"	1"	1"	Chrome Catch





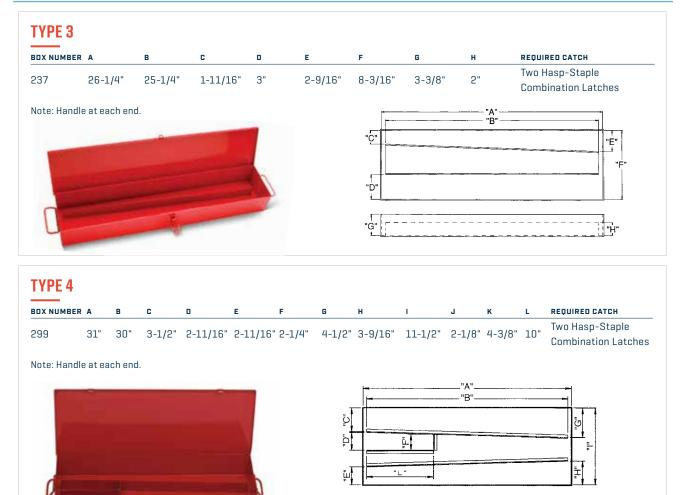




WARNING: COMFORT OR PLASTIC GRIPS DO NOT PROTECT AGAINST ELECTRIC SHOCK



TOOL STORAGE BOXES



ŗ

(LJ)

* * * * * ADE IN U



WRIGHTTOOL.COM





WARNING: COMFORT OR PLASTIC GRIPS DO NOT PROTECT AGAINST ELECTRIC SHOCK



5

TOOL STORAGE BOXES



BLOW-MOLDED CASES

These custom-designed, blow-molded carrying cases are made of a high-density polyethylene (HOPE) superior impact resistance. No other material comes close to HOPE's durability. The case's interior is molded with the exterior as a single piece for added strength. It is not a separate interior that is glued on or snapped in later. Double-wall construction provides a cushion of air that acts as a shock absorber between the case's exterior and interior to further protect the sockets. The blow-molded case's HOPE material resists solvents, oils, moisture, insects, rot, and chemicals. It will not dent, rust, or corrode. The hinge design allows the lid to be removed so the case can be placed into a toolbox and used as an organizer. The latches also can be removed if necessary. Like Wright's premium-grade sockets, ratchets, handles, and attachments, the blow-molded carrying cases are designed for professionals and are 100% made in the USA.

ผ

CASE ONLY	LENGTH	WIDTH	HEIGHT	INTERIOR DESIGNED FOR	# OF PCS	SIZES & TYPES OF TOOLS	WTC SET	CASE & TOOLS
223-CASE	9-1/2"	6-1/2"	2"	1/4" Drive 6 Pt Standard & Deep SAE Hand Sockets & Drive Tools	25	5/32" - 9/16", Ratchet, Spinner, 2" & 6" Extensions, Flex Handle, Universal	223	223-MC
339-CASE	14"	9"	1-3/4"	3/8" Drive 6 Pt Standard & Deep SAE Hand Sockets & Drive Tools	31	1/4" - 1", Ratchet, 3" & 6" Extensions, Flex Handle, Universal	339	339-MC
423-CASE	21"	8"	2-1/2"	1/2" Drive 6 Pt Standard & Deep SAE Hand Sockets & Drive Tools	18	3/8" -1/4", Ratchet. 5" Extension, Flex Handle	423	423-MC
610-CASE	12-1/8"	10-3/8"	2-7/8"	3/4" Drive 6 Pt Standard SAE Impact Sockets	14	3/4" - 1-5/8"	610	610-MC
40715-CASE	13-1/2"	11"	3-1/4"	1/2" Drive 6 Pt Standard & Deep SAE Impact Sockets	27	3/8" - 1-1/4"	407 & 415	40715-MC
40767-CASE	17"	12"	3-1/4"	1/2" Drive 6 Pt Deep SAE & Metric Impact Sockets	30	3/8" - 1-1/4", 10MM - 27MM	407 & 467	40767-MC
46667-CASE	13-1/2"	11"	3-1/4"	1/2" Drive 6 Pt Standard & Deep Metric Impact Sockets	32	10MM - 27MM	466 & 467	46667-MC





WRIGHTTOOL.COM







CLIP RAILS, DENIM TOOL ROLLS & POUCHES





CLIP RAILS

PART NUMBER	SIZE	
SAE RED		
W008	8"	
W010	10"	
W013	13"	
METRIC BLUE		
W108	8"	
W110	10"	
W113	13"	



CI	IDC
սե	129

PART NUMBER	SIZE	
W2	1/4"	
W3	3/8"	
W4	1/2"	

NOTE: Clips can be used on any length rail.



DENIM TOOL ROLLS

DENIM TOOL ROLL NUMBER	A-WIDTH	B-HEIGHT	NUMBER OF POCKETS
707-ROLL	13"	13-3/4"	7
711-ROLL	22-5/8"	17-3/4"	11
714-ROLL	30-3/4"	22-1/4"	14
715-ROLL	28-1/2"	22-1/4"	15
732-ROLL	35"	23"	18
735-ROLL	11-1/8"	13-1/2"	5
736-ROLL	13-1/2"	16"	6
738-ROLL	18-7/16"	21"	8
739-ROLL	21-1/4"	19-1/4"	10
741-ROLL	20-7/8"	16"	10
742-ROLL	15"	10-3/4"	7
745-ROLL	20-1/2"	10"	9
746-ROLL	12-1/8"	20"	5
751-ROLL	18"	14-3/8"	10
752-ROLL	24"	15-3/4"	15
758-ROLL	35-1/4"	16-3/4"	18



DENIM TOOL POUCHES

Denim back with vinyl front.

DENIM POUCH NUMBER	A-WIDTH	B-HEIGHT	USED WITH SETS
A707-Pouch	5"	13-7/8"	A705, A707, A750 & A751
A711-Pouch	7-1/4"	17-1/4"	A711, A752, A758, 9214, 9218, 9462, 9463, 9475, 9476 & 9477
A714-Pouch	9-5/16"	21-1/2"	A714, A715 & 9464
A724-Pouch	7-1/4"	14"	723, 724, 754, 9210, 9212 & 9216





WRIGHTTOOL.COM





WARNING: COMFORT OR PLASTIC GRIPS DO NOT PROTECT AGAINST ELECTRIC SHOCK



WRENCH RACKS



TOOL CHESTS, CABINETS & BOXES



STRAIGHT STYLE WRENCH RACKS

PART NUMBER	DESCRIPTION	COLOR
S1507RACK	7 Pieces	Red
S1512RACK	11 Pieces	Red



ANGLE STYLE WRENCH RACKS

PART NUMBER	DESCRIPTION	COLOR
S1198RACK	7 Pieces	Red
S1202RACK	11 Pieces	Red
S1203RACK	15 Pieces	Red









URIGHT



SQUARE SHANK (ALL WITH OR WITHOUT

4-IN-1 SCREWDRIVERS, AS WELL AS HOLLOW-

SHAFT NUT DRIVERS IN STANDARD AND

METRIC STYLES.



SCREWDRIVERS & NUT DRIVERS SAFETY

Users and bystanders must wear safety goggles.

To avoid possible eye injury from flying objects, safety goggles or equivalent protection conforming to ANSI Z87.1 shall be worn and kept clean by the user and all persons in the immediate area where any tool is being used.

Match the type of screwdriver to the head of the screw and select the appropriate size screwdriver to do the job.

Comfort or plastic grips on handles are not intended to give any degree of protection against electric shock and screwdrivers and nut drivers shall not be used on or near live

electric circuits.

not pressure.

Users shall apply a controlled force with a stance adjusted and braced to prevent rapid bodily movement or a fall dden release occurs. mize pressure. Screws are driven by torque (turning power),

Never sharpen or alter a screwdriver to change the fit.

Use the correct size nutdriver to fit the fastener. Do not use inch nut drivers on metric fasteners or metric nut drivers on inch fasteners

because the fit is not

good enough. Never use a screwdriver or nut driver for prying, punching, chiseling, scoring or scraping.

> Never use cheater handle leverage.

Never hammer on screwdrivers or nut drivers and never use a screwdriver or a

nutdriver as a hammer.

Never expose any screwdriver or nut driver to excessive heat, which may change the hardness or microstructure and ruin the tool.

Never use pliers on the handle of a screwdriver or nutdriver to get extra turning power. A wrench can be used on the square shank or

bolster of screwdrivers designed for that purpose.

Keep handles clean for a secure grip.

Inspect and discard bent, worn, cracked, or damaged screwdrivers or nut drivers. Do not grind or attempt to repair screwdrivers.

WRIGHTTOOL.COM

SCREWDRIVERS & NUT DRIVERS

- WRIGHT SCREWDRIVERS CAN BE ORDERED INDIVIDUALLY OR IN SETS. STYLES INCLUDE PHILLIPS, CABINET TIP, ROUND SHANK AND CUSHION GRIPS). WE ALSO OFFER HANDY

\supset

SCREWDRIVER SETS & SCREWDRIVERS

(۲۷





5 PIECES-SCREWDRIVER SET SET NUMBER 9475

PART NUMBER	DESCRIPTION	TIP SIZE	BLADE LENGTH
9105	Phillips Screwdriver	#2	4"
9116	Cabinet Tip Screwdriver	3/16"	6"
9124	Round Shank Screwdriver	1/4"	6"
9125	Round Shank Screwdriver	5/16"	6"
9134	Square Shank Screwdriver	5/16"	6"
A711-Pouch	Pouch		



WRIGHTTOOL.COM

10 PIECES-SCREWDRIVER SET SET NUMBER 9476

PART NUMBER	DESCRIPTION	TIP SIZE	BLADE LENGTH
9101	Phillips Screwdriver	#2	1-1/2"
9104	Phillips Screwdriver	#1	3"
9105	Phillips Screwdriver	#2	4"
9106	Phillips Screwdriver	#3	6"
9115	Cabinet Tip Screwdriver	3/16"	4"
9116	Cabinet Tip Screwdriver	3/16"	6"
9122	Round Shank Screwdriver	1/4"	1-1/2"
9123	Round Shank Screwdriver	1/4"	4"
9124	Round Shank Screwdriver	1/4"	6"
9135	Square Shank Std. Tip	3/8"	8"
A714-Pouch	Pouch		



6 PIECES-SCREWDRIVER SET SET NUMBER 9477

PART NUMBER	DESCRIPTION	TIP SIZE	BLADE LENGTH
9105	Phillips Screwdriver	#2	4"
9116	Cabinet Tip Screwdriver	3/16"	6"
9122	Round Shank Screwdriver	1/4"	1-1/2"
9123	Round Shank Screwdriver	1/4"	4"
9124	Round Shank Screwdriver	1/4"	6"
9125	Round Shank Screwdriver	5/16"	6"
A711-Pouch	Pouch		



6 PIECES-SCREWDRIVER SET SET NUMBER 9462

PART NUMBER	DESCRIPTION	TIP SIZE	BLADE LENGTH
9101	Phillips Screwdriver	#2	1-1/2"
9103	Phillips Screwdriver	#0	3"
9104	Phillips Screwdriver	#1	3"
9105	Phillips Screwdriver	#2	4"
9106	Phillips Screwdriver	#3	6"
9109	Phillips Screwdriver	#4	8"
A711-Pouch	Pouch		









SCREWDRIVER SETS & SCREWDRIVERS

(س)





8 PIECES-SCREWDRIVER SET SET NUMBER 9463

PART NUMBER	DESCRIPTION	TIP SIZE	BLADE LENGTH
9104	Phillips Screwdriver	#1	3"
9105	Phillips Screwdriver	#2	4"
9106	Phillips Screwdriver	#3	6"
9162+	Cabinet Tip Screwdriver	3/16"	3"
9115	Cabinet Tip Screwdriver	3/16"	4"
9116	Cabinet Tip Screwdriver	3/16"	6"
9123	Round Shank Screwdriver	1/4"	4"
9125	Round Shank Screwdriver	5/16"	6"
A711-Pouch	Pouch		



WRIGHTTOOL.COM

6 PIECES—SCREWDRIVER SET SET NUMBER 9464

PART NUMBER	DESCRIPTION	TIP SIZE	BLADE LENGTH	
9115	Cabinet Tip Screwdriver	3/16"	4"	
9122	Round Shank Screwdriver	1/4"	1-1/2"	
9123	Round Shank Screwdriver	1/4"	4"	
9125	Round Shank Screwdriver	5/16"	6"	
9126	Round Shank Screwdriver	3/8"	8"	
9127	Round Shank Screwdriver	3/8"	10"	
A714-Pouch	Pouch			



PHILLIPS SCREWDRIVERS LARGE ERGONOMIC 3-FLUTE HANDLE

PART NUMBER	TIP SIZE	OVERALL LENGTH	BLADE LENGTH	HANDLE LENGTH
9101	#2	3-7/16"	1-1/2"	1-15/16"
9103	#0	6"	3"	3"
9104	#1	7"	3"	4"
9105	#2	8-1/4"	4"	4-1/4"
9106	#3	10-7/8"	6"	4-7/8"
9107	#1	12"	8"	4"
9108	#2	12-1/4"	8"	4-1/4"
9109	#4	13-1/2"	8"	5"

ROUND SHANK SCREWDRIVERS LARGE ERGONOMIC 3-FLUTE HANDLE

PART NUMBER	TIP SIZE	OVERALL LENGTH	BLADE LENGTH	HANDLE LENGTH
9122	1/4"	3-7/16"	1-1/2"	1-5/16"
9123	1/4"	8-1/4"	4"	3"
9124	1/4"	10-1/4"	6"	4-1/4"
9125	5/16"	10-7/8"	6"	4-7/8"
9126	3/8"	13-1/2"	8"	5-1/2"
9127	3/8"	15-1/2"	10"	5-1/2"
9128	3/8"	17-1/2"	12"	5-1/2"



9125

WARNING: WEAR SAFETY GOGGLES USER AND BYSTANDER





 \bigcirc

WRIGHT 😡

SCREWDRIVERS



 \bigcirc

=



CABINET TIP SCREWDRIVERS LARGE ERGONOMIC 3-FLUTE HANDLE

PART NUMBER	TIP SIZE	OVERALL LENGTH	BLADE LENGTH	HANDLE LENGTH
9112	1/8"	6"	3"	3"
9113	1/8"	8"	5"	3"
9115	3/16"	8"	4"	4"
9116	3/16"	10"	6"	4"
9117	3/16"	12"	8"	4"
9118	1/4"	14-1/4"	10"	4-1/4"



SQUARE SHANK SCREWDRIVERS LARGE ERGONOMIC 3-FLUTE HANDLE

PART NUMBER	TIP SIZE	OVERALL LENGTH	BLADE LENGTH	HANDLE LENGTH
9132	1/4"	8-1/4"	4"	4-1/4"
9133	1/4"	10-1/4"	6"	4-1/4"
9134	5/16"	10-7/8"	6"	4-7/8"
9135	3/8"	13-1/2"	8"	5-1/2"
9136	3/8"	15-1/2"	10"	5-1/2"
9137	3/8"	17-1/2"	12"	5-1/2"



WRIGHTTOOL.COM

CUSHION GRIP PHILLIPS SCREWDRIVERS LARGE CUSHION GRIP HANDLE

TIP SIZE	OVERALL LENGTH	BLADE LENGTH	HANDLE LENGTH
#2	3-7/16"	Stubby	1-15/16"
#1	7"	3"	4"
#2	8-1/4"	4"	4-1/4"
	#1	#1 7"	#1 7" 3"



CUSHION GRIP ROUND SHANK SCREWDRIVERS LARGE CUSHION GRIP HANDLE

PART NUMBER	TIP SIZE	OVERALL LENGTH	BLADE LENGTH	HANDLE LENGTH
9151†	1/4"	3-7/16"	1-1/2"	1-15/16"
9152+	1/4"	8-1/4"	4"	4-1/4"
9153†	1/4"	10-1/4"	6"	4-1/4"
9154†	5/16"	10-7/8"	6"	4-7/8"
9155†	3/8"	13-1/2"	8"	5-1/2"
9156†	3/8"	15-1/2"	10"	5-1/2"
9157†	3/8"	17-1/2"	12"	5-1/2"



2-IN-I POCKE	T SCREWDRI	/ER		$\bigoplus \bigoplus$
PART NUMBER	TIP SIZE	OVERALL LENGTH	BLADE LENGTH	HANDLE LENGTH
9181	3/16" x #1 P	4-13/16"	2-5/8"	2-3/16"











SCREWDRIVERS





CUSHION GRIP CABINET TIP SCREWDRIVERS LARGE CUSHION GRIP HANDLE

โป

PART NUMBER	TIP SIZE	OVERALL LENGTH	BLADE LENGTH	HANDLE LENGTH
9162†	3/16"	7"	3"	4"
9164†	3/16"	10"	6"	4"
9165†	3/16"	12"	8"	4"
9166†	1/4"	14-1/4"	10"	4-1/4"



CUSHION GRIP SQUARE SHANK SCREWDRIVERS LARGE CUSHION GRIP HANDLE

PART NUMBER	TIP SIZE	OVERALL LENGTH	BLADE LENGTH	HANDLE LENGTH
9172†	1/4"	8-1/4"	4"	4-1/4"
9173†	1/4"	10-1/4"	6"	4-1/4"
9174†	5/16"	10-7/8"	6"	4-7/8"
9175†	3/8"	13-1/2"	8"	5-1/2"
9176†	3/8"	15-1/2"	10"	5-1/2"
9177†	3/8"	17-1/2"	12"	5-1/2"



WRIGHTTOOL.COM

4-IN-I SCREWDRIVER LARGE ERGONOMIC 3-FLUTE HANDLE

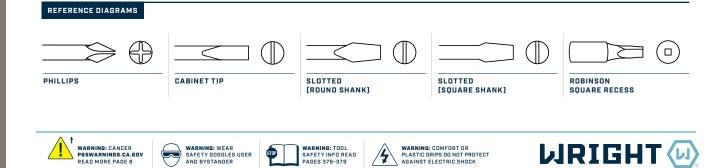
PART NUMBER	TIP SIZE	OVERALL LENGTH	BLADE LENGTH	HANDLE LENGTH
9180*	3/16" x 5/16" #1 P x #2 P	7-1/2"	3-1/2"	4"
9182**	#0, #1, #2, #3	7-1/2"	3-1/2"	4"

NOTE: Standard pack of 12 in cardboard container/display. *Flip style has 2 size slotted and 2 size Phillips tips. **Flip style has 4 Robinson type square recess size.



OFFSET SCREWDRIVER

PART NUMBER	DESCRIPTION	OVERALL LENGTH
9183	1/4"	4-7/16"
9184	5/16"	4-1/2"
9185	3/8"	5-7/8"



4

NUT DRIVER SETS & NUT DRIVERS

c



7 PIECES-NUT DRIVER SET SET NUMBER 9210

(IJ

PART NUMBER	DESCRIPTION	PART NUMBER	DESCRIPTION
9220	3/16"	9224	5/16"
9221	7/32"	9225	11/32"
9222	1/4"	9226	3/8"
9223	9/32"	A724-Pouch	Pouch



7 PIECES-NUT DRIVER SET SET NUMBER 9212

PART NUMBER	DESCRIPTION
9220	3/16"
9222	1/4"
9224	5/16"
9225	11/32"

PART NUMBER DESCRIPTION 9226 3/8" 9227 7/16" 9228 1/2" A724-Pouch Pouch



WRIGHTTOOL.COM

IO PIECES—NUT DRIVER SET SET NUMBER 9214

PART NUMBER	DESCRIPTION
9220	3/16"
9221	7/32"
9222	1/4"
9223	9/32"
9224	5/16"
9225	11/32"

PART NUMBER DESCRIPTION 9226 3/8" 9227 7/16" 9228 1/2" 9229 9/16" A711-Pouch Pouch



6 PIECES-METRIC NUT DRIVER SET SET NUMBER 9216

PART NUMBER	DESCRIPTION	P/
9238	5mm	9
9239	5.5mm	9
9240	6mm	A
9241	7mm	

PART NUMBER	DESCRIPTION
9242	8mm
9244	10mm
A724-Pouch	Pouch
4/24-FUUCII	FUUCII











NUT DRIVER SETS & NUT DRIVERS



9 PIECES-METRIC NUT DRIVER SET SET NUMBER 9218

DESCRIPTION

3/16"

7/32"

1/4"

9/32"

5/16"

(IJ

PART NUMBER	DESCRIPTION	PART NUMBER	DESCRIPTION
9236	4mm	9241	7mm
9237	4.5mm	9242	8mm
9238	5mm	9244	10mm
9239	5.5mm	9245	11mm
9240	6mm	A711-Pouch	Pouch

PART NUMBER

9225

9226

9227

9228

9229



9222, 9229



METRIC NUT DRIVERS

NUT DRIVERS

PART NUMBER

9220

9221

9222

9223

9224

PART NUMBER	DESCRIPTION	PART
9236	4mm	9243
9237	4.5mm	9242
9238	5mm	9244
9239	5.5mm	9245
9240	6mm	

		\mathbf{O}
PART NUMBER	DESCRIPTION	
9241	7mm	
9242	8mm	
9244	10mm	
9245	11mm	

DESCRIPTION

11/32"

3/8"

7/16'

1/2"

9/16"



WARNING: WEAR SAFETY GOGGLES USER AND BYSTANDER







~

WRIGHT

HEX KEYS

AVAILABLE FROM WRIGHT TOOL. CHOOSE FROM 5-PIECE SETS UP TO 18-PIECE SETS, GRIPS]. HEX BIT SOCKETS CAN BE FOUND WITH THE 1/4", 3/8", 1/2" AND 3/4" DRIVE SOCKETS.

SOME CARDED, SOME IN POUCHES. STYLES

A WIDE ASSORTMENT OF HEX KEY SETS ARE INCLUDE L-KEY SETS (SHORT ARM, LONG ARM, COMBINATION AND METRIC], FOLD-UP SETS (CARDED AND METRIC), AND T-HANDLE SETS (LOOP AND METRIC, WITH OR WITHOUT VINYL

D

HEX KEYS SAFETY

Users and bystanders must wear safety goggles.

or equivalent protection conforming to ANSI

Z87.1 shall be worn and kept clean by the user and all persons in the immediate area where

and braced to prevent rapid bodily movement or a fall if sudden release occurs.

Comfort or plastic grips on handles are not intended to give any degree of protection against electric shock and shall not be used

POUCHED SETS & CLAMSHELL SETS



7 PIECES-FRACTIONAL L-KEY SET, SHORT ARM IN POUCH Diffed **SET NUMBER 9E69207** PART NUMBER DESCRIPTION Diffind. 9E69207 Sizes: 5/64", 3/32", 1/8", 5/32", 3/16", 7/32", 1/4" **7 PC. HEX+L KEY SET** INCH SIZES: а.

(JJ



WRIGHTTOOL.COM

II PIECES-FRACTIONAL L-KEY SET, SHORT ARM IN POUCH SET NUMBER 9E69211

Diffed

PART NUMBER DESCRIPTION

9E69211 Sizes: .050", 1/16", 5/64", 3/32", 1/8", 5/32", 3/16", 7/32", 1/4", 5/16", 3/8"



9 PIECES-FRACTIONAL L-KEY SET, LONG ARM IN POUCH Differen SET NUMBER 9E69209

PART NUMBER DESCRIPTION

9E69209 Sizes: 5/64", 3/32", 1/8", 5/32", 3/16", 7/32", 1/4", 5/16", 3/8"





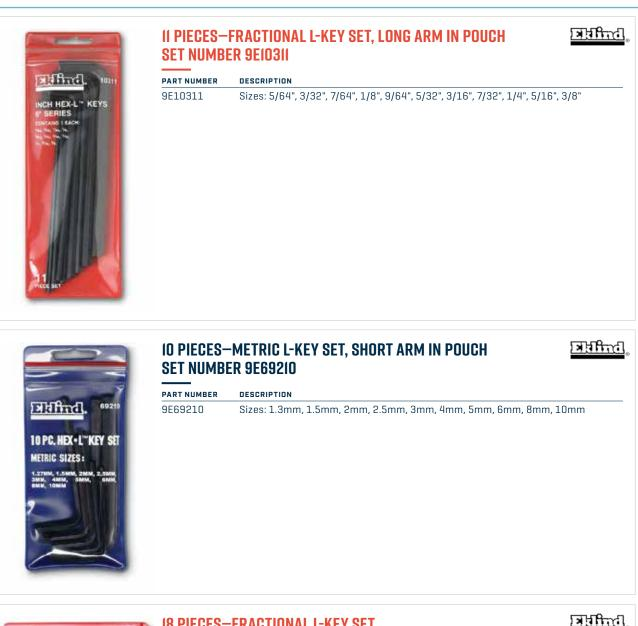


WARNING: COMFORT OR PLASTIC GRIPS DO NOT PROTECT AGAINST ELECTRIC SHOCK



POUCHED SETS & CLAMSHELL SETS





J



18 PIECES—FRACTIONAL L-KEY SET SHORT & LONG ARM IN POUCH SET NUMBER 9E69218

PART NUMBER DESCRIPTION

9E69218

4

Short Sizes: .050", 1/16", 5/64", 3/32", 7/64", 1/8", 9/64" 5/32", 7/32" Long Sizes: 1/16", 5/64", 3/32", 7/64", 1/8", 5/32", 3/16", 1/4", 5/16"



WRIGHTTOOL.COM







METAL BOX & L-KEY HOLDER SETS



Diffed



18 PIECES-FRACTIONAL L-KEY SET, SHORT ARM IN METAL BOX SET NUMBER 9EI0II8

J



9E10118

Sizes: .028", .035", .050", 1/16", 5/64", 3/32", 7/64", 1/8", 9/64", 5/32", 3/16", 7/32", 1/4", 5/16", 3/8", 1/2", 9/16", 5/8" & Metal Box



15 PIECES-METRIC L-KEY SET, SHORT ARM IN METAL BOX SET NUMBER 9EI05I5

Filter

Diffed

PART NUMBER	DESCRIPTION
9E10515	Sizes: .7mm, .9mm, 1.3mm, 1.5mm, 2mm, 2.5mm, 3mm, 4mm, 5mm, 6mm, 8mm, 10mm, 12mm, 14mm, 17mm



13 PIECES-FRACTIONAL L-KEY SET SHORT ARM IN TOOL HOLDER **SET NUMBER 9EI0II3**

PART NUMBER DESCRIPTION



Sizes: .050", 1/16", 5/64", 3/32", 7/64", 1/8", 9/64", 5/32", 3/16", 7/32", 1/4", 5/16", 3/8"











METAL BOX & L-KEY HOLDER SETS



Diffed

Diffic



9 PIECES-METRIC L-KEY SET, SHORT ARM IN TOOL HOLDER **SET NUMBER 9E10509**



9E10509 Sizes: 1.5mm, 2mm, 2.5mm, 3mm, 4mm, 5mm, 6mm, 8mm, 10mm



WRIGHTTOOL.COM

9 PIECES-METRIC L-KEY SET, LONG ARM IN TOOL HOLDER **SET NUMBER 9E10609**

PART NUMBER DESCRIPTION

PART NUMBER

9E10222

9E10609 Sizes: 1.5mm, 2mm, 2.5mm, 3mm, 4mm, 5mm, 6mm, 8mm, 10mm

Sizes: .050", 1/16", 5/64", 3/32", 7/64", 1/8", 9/64", 5/32", 3/16", 7/32", 1/4", 5/16", 3/8"

Metric: 1.5mm, 2mm, 2.5mm, 3mm, 4mm, 5mm, 6mm, 8mm, 10mm



22 PIECES—FRACTIONAL & METRIC L-KEY SET LONG ARM IN TOOL HOLDER SET NUMBER 9EI0222

DESCRIPTION

н	R		Æ	1
 2		1	<u>.</u>	2









METAL FOLD-UP SETS

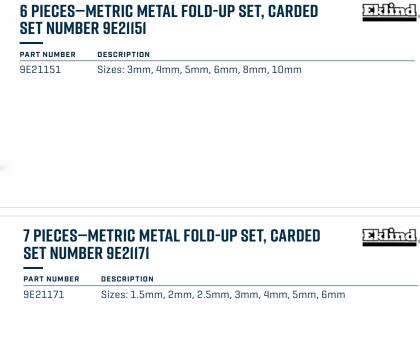


6 PIECES-METRIC METAL FOLD-UP SET, CARDED SET NUMBER 9E21151

Ы



* * * * *





5 PIECES-FRACTIONAL METAL FOLD-UP SET, CARDED Diffed







PART NUMBER

9E20511 Sizes: 3/16", 7/32", 1/4", 5/16", 3/8"









METAL FOLD-UP SETS



8 PIECES-FRACTIONAL METAL FOLD-UP SET, CARDED SET NUMBER 9E20811

PART NUMBER	DESCRIPTION			
9E20811	Sizes: .050", 1/16", 5/64", 3/32", 7/64", 1/8", 9/64", 5/32"			

(J)



9 PIECES-FRACTIONAL METAL FOLD-UP SET, CARDED SET NUMBER 9E20911

 PART NUMBER
 DESCRIPTION

 9E20911
 Sizes: 5/64", 3/32", 7/64", 1/8", 9/64", 5/32", 3/16", 7/32", 1/4"



MADE IN US/









RESIN FOLD-UP SETS



7 PIECES—METRIC RESIN FOLD-UP SET, CARDED Set Number 9e25172

U



HEX KEYS



Diffind

PART NUMBERDESCRIPTION9E25172Sizes: 2mm, 2.5mm, 3mm, 4mm, 5mm, 6mm, 8mm

6 PIECES-FRACTIONAL RESIN FOLD-UP SET, CARDED SET NUMBER 9E25611

 PART NUMBER
 DESCRIPTION

 9E25611
 Sizes: 5/32", 3/16", 7/32", 1/4", 5/16", 3/8"

8 PIECES-TORX[®] RESIN FOLD-UP SET, CARDED SET NUMBER 9E25581

9E25581 Sizes: T-8, T-10, T-15, T-20, T-25, T-27, T-30, T-40











RESIN FOLD-UP SETS



9 PIECES—FRACTIONAL RESIN FOLD-UP SET, CARDED SET NUMBER 9E25911

(IJ)

PART NUMBER	IESCRIPTION		
9E25911	Sizes: 5/64", 3/32", 7/64", 1/8", 9/64", 5/32", 3/16", 7/32", 1/4"		

9 PIECES-FRACTIONAL RESIN FOLD-UP SET, CARDED SET NUMBER 9E25912

 PART NUMBER
 DESCRIPTION

 9E25912
 Sizes: .050", 1/16", 5/64", 3/32", 7/64", 1/8", 9/64", 5/32", 3/16"

WRIGHTTOOL.COM











VINYL GRIP & LOOP GRIP T-HANDLE SETS

J



Diffed



9 PIECES-FRACTIONAL VINYL GRIP T-HANDLE SET, IN POUCH Diffed **SET NUMBER 9E60609**

PART NUMBER DESCRIPTION

9E60609 6" Long Hex Sizes: 5/64", 3/32", 7/64", 1/8", 9/64", 5/32", 3/16", 7/32", 1/4"



WRIGHTTOOL.COM

Diffed **10 PIECES-METRIC VINYL GRIP T-HANDLE SET, IN PLASTIC STAND** SET NUMBER 9E64611

9E64611

PART NUMBER DESCRIPTION 6" Long Metric Hex Sizes: 1.3mm, 1.5mm, 2mm, 2.5mm, 3mm, 4mm, 5mm, 6mm, 8mm. 10mm



8 PIECES-FRACTIONAL LOOP GRIP T-HANDLE SET, IN POUCH SET NUMBER 9E33198

PART NUMBER DESCRIPTION

9E33198 9" Long Hex Key Sizes: 3/32", 7/64", 1/8", 9/64", 5/32", 3/16", 7/32", 1/4"



5 PIECES—METRIC LOOP GRIP T-HANDLE METRIC SET, IN POUCH Set number 9e35195	<u>DIARC</u> .

DESCRIPTION PART NUMBER

9E35195 9" Long Metric Hex Key Sizes: 2.5mm, 3mm, 4mm, 5mm, 6mm












VINYL GRIP BALL HEX T-HANDLE SETS

PART NUMBER

9E60614

PART NUMBER





13 PIECES—FRACTIONAL BALL DRIVE VINYL GRIP T-HANDLE SET, IN PLASTIC STAND SET NUMBER 9E60614

DESCRIPTION





WRIGHTTOOL.COM

II PIECES-FRACTIONAL BALL DRIVER T-HANDLE SET SET NUMBER 9E60811

DESCRIPTION

7/32", 1/4", 5/16", 3/8",

Filtre

9E60811 Sizes: 5/64", 3/32", 7/64", 1/8", 9/64", 5/32", 3/16", 7/32", 1/4", 5/16", 3/8"



8 PIECES-METRIC BALL DRIVER T-HANDLE SET SET NUMBER 9E64808

Differen

ារកំព

PART NUMBER DESCRIPTION

9E64808 9" Long Metric Hex Sizes: 2mm, 2.5mm, 3mm, 4mm, 5mm, 6mm, 8mm, 10mm



8 PIECES-METRIC BALL DRIVE VINYL GRIP T-HANDLE, IN POUCH SET NUMBER 9E64608

PART NUMBER DESCRIPTION

9E64608 6" Long Metric Hex Sizes: 2mm, 2.5mm, 3mm, 4mm, 5mm, 6mm, 8mm, 10mm



6" Long Hex Sizes: .050", 1/16", 5/64", 3/32", 7/64", 1/8", 9/64", 5/32", 3/16",













BALL HEX SETS





(LJ)



Diffed



WRIGHTTOOL.COM

SET NUMBER 9EI32I3

PART NUMBER DESCRIPTION Sizes: .050", 1/16", 5/64", 3/32", 7/64", 1/8", 9/64", 5/32", 3/16", 7/32", 1/4", 5/16", 3/8"

9E13213







WARNING: COMFORT OR PLASTIC GRIPS DO NOT PROTECT AGAINST ELECTRIC SHOCK



BALL TORX[®] SET



Eldund

7 PIECES-BALLSTAR TORX® SET SET NUMBER 9EI0007

DESCRIPTION

PART NUMBER

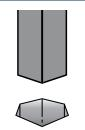


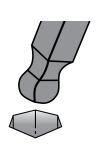
9E10007 Sizes: T-10, T-15, T-20, T-25, T-27, T-30, T-40

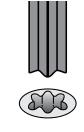
(س)



WRIGHTTOOL.COM









ANGLE ENTRY TO 25°







FAST FUNNEL ENTRY



HEX



BALL END



TORX®

URIGHT

----- PLIERS & SNIPS SAFETY

PLIERS

Users and bystanders must wear safety goggles.

To avoid possible eye injury from flying objects, safety goggles or equivalent protection conforming to ANSI Z87.1 shall be worn and kept clean by the user and all persons in the immediate area where any tool is being used.

Comfort or plastic grips on handles are not intended to give any degree of protection against electric shock and pliers shall not be used on or near live electric circuits.

Users shall apply a controlled force with a stance adjusted and braced to prevent rapid bodily movement or a fall if sudden release occurs.

Choose the right plier for the job.

Pliers shall not be used for cutting hardened wire unless specifically designed for this purpose.

When cutting wire, always cut at right angles. Never rock from side to side or bend the wire back and forth against the cutting edges.

Don't bend stiff wire with light pliers. Select the proper size plier.

Pliers shall not be used on nuts or bolts. A wrench will do the iob better and with less risk of damage to the fastener.

Oil pliers occasionally at the joint only. Take care to keep the handles clean for a secure grip.

Never use a plier for prying, punching, chiseling, scoring or scraping.

Never use cheater bars to increase leverage.

Never hammer on pliers and never use a plier as a hammer. Never expose any

> plier to excessive heat, which may change the hardness or microstructure and ruin the tool.

> > Never use pliers on the handle of a screwdriver or nut driver to

get extra turning power. Inspect and discard

bent, worn, cracked or damaged pliers. Do not grind or attempt to repair pliers.

SHEARS & SNIPS

Users and bystanders must wear safety goggles.

Comfort or plastic grips on handles are not intended to give any degree of protection against electric shock and shall not be used on or near live electric

circuits.

To avoid possible eye injury from flying objects, safety goggles or equivalent protection conforming to ANSI Z87.1 shall be worn and kept clean by the user and all persons in the immediate area where any tool is being used.

Follow the manufacturer's instructions for use, capacity, and proper care of the snip.

Be careful of the sharp cutting edges on the cutting blades. Keep blades closed when snip is not in use. Use safety latch to keep blades closed on available models.

Be careful of the sharp edges of the material being cut when snips are used. Always wear gloves when working with snips.

Never use a snip to cut sheet metal thicker than 1/16" (.062").

Never use snips to cut heavy wire, cable, nails, rod, as these materials may damage the cutting edge or the shearing action of the snip.

Use the right size and style of snip for the job. Do not cut tight curves with a straight pattern snip. Use offset models for long cuts through large sheets of material.

Avoid springing the blades. This is the result of trying to cut material that is too thick.

Use only hand pressure for cutting. Never hammer, use cheater bars or use feet to try and increase pressure.

Do not attempt to re-sharpen a snip blade in a sharpening device designed for knives, scissors, or garden tools.

PLIERS & SNIPS

WRIGHT OFFERS AN EXTENSIVE SELECTION

OF PLIERS-FROM SNAP RING PLIERS TO

VICE-GRIP AND MIDWEST AVIATION SNIPS,

METAL CUTTING SNIPS AND OFFSET SNIPS.



CHANNELLOCK® TONGUE-AND-GROOVE PLIERS TO MANY OTHER POPULAR STYLES. WE ALSO OFFER

RETAINING RING PLIERS & STRIPPER/CUTTER PLIERS



RETAINING RING PLIERS ROUND-HEAD RATCHETS

FEATURES

Patented push-button internal and external design U.S. Patent #'s 4280265 and 447675. Each Wright retaining ring plier replaces a large number of limited-use competing tools at a fraction of the cost. Patented broached jaw holes (6 point or 12 point) for holding replaceable tips. Patented ratchet lock on the Model 9H65 Plier.

BENEFITS FOR YOUR CUSTOMERS

Quick and easy conversion to and from such use...without disassembly. High-quality-cost effective. Unprecedented accuracy, stability and control of retaining rings by including positive tip alignment and tip adjustment. Automatically keeps internal rings contracted and external rings expanded for easy installation and removal.

PART NUMBER	DESCRIPTION	INTERNAL	EXTERNAL
	Retaining Ring Plier w/Adjustable Stop and Replaceable Tips.		
9H1221S ⁺⁺	Fits Internal and External Type Retaining Rings.	1/4"-1"	1/8"-1"
	Tips Color/Size Included: Black .038; Silver .047; Copper .023		
	Retaining Ring Plier w/Replaceable Tips.	2/01 01	1 /// 0"
9H1234**	Fits Internal and External Type Retaining Rings.	3/8"-2"	1/4"-2" 10mm-48mm
	Tips Color/Size Included: Black .038; Silver .047; Copper .070	10mm-48mm	
	Retaining Ring Plier w/Ratchet Lock.	1 10/10# //#	1 1 (0" //"
9H65 ⁺⁺	Fits Internal and External Type Retaining Rings.	1-13/16"-4"	1-1/2"-4" 31mm-100mm
	Tips Color/Size Included: Black .090; Silver .108; Copper .120	31mm-100mm	
9H87 ⁺⁺	Retaining Ring Tool w/Automatic Lock-In Plastic Case.	0.1 (01 71	0 1 /0 1 7
	Fits Internal and External Type Retaining Rings.	3-1/2"-7"	3-1/2"-7" 90mm-175mm
	Tips Color/Size Included: Black .120; Silver .150; Copper .180	90mm-175mm	



RETAINING-RING PLIER REPLACEMENT KITS

PART NUMBER	DESCRIPTION
9H1221RK	Replacement tip kit for 9H1221S
9H1234RK	Replacement tip kit for 9H1234
9H65RK	Replacement tip kit for 9H65
9H8720	20° Replacement tip kit for 9H87
9H8790	90° Degree Replacement tip kit for 9H87











RETAINING RING PLIERS & STRIPPER/CUTTER PLIERS





3 PIECES - RETAINING RING PLIER-SET NUMBER 9HI265K**

 $\langle \boldsymbol{\omega} \rangle$

PART NUMBER	DESCRIPTION
9H1221S ⁺⁺	Retaining Ring Plier
9H1234 ⁺⁺	Retaining Ring Plier
9H65 ⁺⁺	Retaining Ring Plier w/Ratchet Lock

Supplied in plastic box.



RETAINING RING PLIERS/FIXED TIP			Marial 🕅	
PART NUMBER	TIP ANGLE	TIP DIAMETER	LENGTH	
9C938†	Straight Tip	.038	5.75"	
9C938-90†	90° Tip	.038	5.50"	
9C947†	Straight Tip	.047	5.75"	
9C947-90†	90° Tip	.047	5.50"	
9C970†	Straight Tip	.070	7.50"	
9C970-90†	90° Tip	.070	7.00"	
9CQT-6†	Six Piece Set			

Set 9CQT-6 for internal & external use. Supplied in plastic box.



SAFETY WIRE TWISTER PLIERS

PART NUMBER	DESCRIPTION
9465†	8-3/8" Compact Safety Wire Twister Plier, Automatic—Clockwise rotation
9466†	10-3/8" Standard Size, Manual—Clockwise rotation
9468†	Safety Wiring Kit—8 Pieces—Professional Kit consisting of 9465 and 9466— deep reach 19" adjustable twister tool—three 1/4 lb. spools of annealed stainless steel safety wire sizes .020032041—meets Government Spec. QQW-423 Military Spec. MS 20995.

9468

STRIPPER/CUTTER PLIERS

PART NUMBER	DESCRIPTION
9470†	Stripper/Cutter 10-20 AWG Metric sizes .8, 1.0, 1.3, 1.6, 2.6mm, with Locking Clip
9471†	Stripper/Crimper/Cutter 10-20 AWG
9472†	Crimper/Stripper/Cutter 16-26 AWG
9473†	Stripper/Cutter 10-20 AWG, Ergonomic Handle with Locking Clip
C. C.	













CODE BLUE[®] REFERENCE DIAGRAM





Laser-hardened cutting edges provide longer life and greater ease of cut.

New Code Blue™ designation on each of the pliers makes it easier than ever to choose the right tool for the job.



L–Linemen's T–Tongue and Groove C–Cable Cutter N–Needle-Nose/Nipper D–Diagonal Cutter M–Multi-Purpose Plier **PLIERS & SNIPS**

A Santoprene[™] core with TPR-rubber overmold composites for durability, comfort and a secure grip. Santoprene[™] is a trademark of Advanced Elastomer Systems, an ExxonMobil Chemical Affiliate.

Polished high-carbon drop-forged steel.

Electronic coating to prevent rusting.^{TM of PPG}



Note: CHANNELLOCK CODE BLUE[®] and red grips are trademarks of CHANNELLOCK[®] and are only for comfort. They are NOT recommended or warranted for dielectric properties. Electronic coating is a trademark of PPG Industries.





WARNING: TOOL SAFETY INFO READ PAGES 376-379



CODE BLUE[®] PLIERS





ONGUE & GROOVE PLIER	
ART NUMBER DESCRIPTION	SIZE

Tongue & Groove Plier, 9-1/2", 5 Adjustments, 1-1/2" Capacity 9-1/2"

Tonque & Groove Plier, 10", 7 Adjustments, 2" Capacity

(IJ

TONGUE & GROOVE PLIER

DESCRIPTION

PART NUMBER

CUTTING PLIER

DESCRIPTION


PART NUMBER

9C358CB

9C430CB



LINEMEN'S PLIER		CODE BLUE	
PART NUMBER	DESCRIPTION	SIZE	
9C369CB	Linemen's Plier, 9", High Leverage/Round Nose	9"	



CUTTING PLIER		CODE BLUE
PART NUMBER	DESCRIPTION	SIZE
9C338CB	Cutting Plier, 8", Diagonal High Leverage Lap Joint	8"







CABLE CU	ITER	CODE/BLUE
PART NUMBER	DESCRIPTION	SIZE
9C911CB	Cable Cutter, 9-1/2"	9-1/2"

Cutting Plier, 8", High Leverage End Cutter



3X	

CRIMPING TOOL		
PART NUMBER	DESCRIPTION	SIZE
9C909CB	Crimping Tool, 9-1/2" Crimper/Cutter	9-1/2"







CODE/BLUE CHAN NEL LOCK

SIZE

10"

CODE/BLUE

CHAN NEL LOCK

SIZE 8"

CODE/BLUE CHAN NEL LOCK

SIZE

8-1/2"







PLIERS



TONGUE & GROOVE PLIERS

CHAN NEL LOCK

MADE IN USA

PART NUMBER	DESCRIPTION
9C410	9-1/2" Pipe Jaw (CHANNELLOCK [®] #410), Adjustments 4,
90410	Capacity 1-1/8"—28.5mm
9C414	14" (CHANNELLOCK® #414), Adjustments 6, Capacity 2"—51mm
9C420	9-1/2" (CHANNELLOCK® #420), Adjustments 5, Capacity 1-1/2"—38mm
90422	9-1/2" Curved Jaw (CHANNELLOCK® #422),
96422	Adjustments 5, Capacity 1-1/2"—38mm
9C424	4-1/2" (CHANNELLOCK [®] #424), Adjustments 3, Capacity 1/2"—12.5mm
9C426	6-1/2" (CHANNELLOCK® #426), Adjustments 5, Capacity 7/8"—22mm
90428	8" (CHANNELLOCK [®] #428), Adjustments 4,
96420	Capacity 1-1/2"—38mm, SAFE-T-STOP [®] prevents finger pinch
9C430	10" (CHANNELLOCK [®] #430), Adjustments 7, Capacity 2"—51mm
9C440	12" (CHANNELLOCK® #440), Adjustments 7, Capacity 2-1/4"—57mm
9C442	12" Curved Jaw (CHANNELLOCK [®] #442), Adjustments 7,
36442	Capacity 2-1/4"—57mm
9C460	16" (CHANNELLOCK [®] #460), Adjustments 8, Capacity 4-1/4"—108mm
9C480	20" (CHANNELLOCK [®] #480), Adjustments 12, Capacity 5-1/2"—140mm
9CGL6	6" Griplock® (CHANNELLOCK® #GL6), Adjustments 5,
90600	Capacity 1-1/16"—27mm
9CGL10	10" Griplock® (CHANNELLOCK® #GL10), Adjustments 5,
300010	Capacity 1-1/4"—32mm
9CGL12	12" Griplock® (CHANNELLOCK® #GL12), Adjustments 6,
JUBLIC	Capacity 2-1/4"—57mm




OIL FILTER/PVC PIPE PLIER

CHAN NEL LOCK

CHAN NEL LOCK

PART NUMBER	DESCRIPTION
9C212	Oil Filter/PVC Plier—12", Adjustments: 5, Capacity: 2-3/4"-4-1/4"
9C215	Oil Filter/PVC Plier—15", Adjustments: 6, Capacity: 2-1/2"-5-1/2"



LONG NOSE PLIERS

PART NUMBER	DESCRIPTION
9C317	Long Nose Plier—7-1/2" Side Cutter (CHANNELLOCK® #317)
9C318	Long Nose Plier—8" High Leverage/Side Cutter (CHANNELLOCK® #E318)
9C326	Long Nose Plier—6" High Leverage/Side Cutter (CHANNELLOCK® #E326)
9C388	Bent Long Nose Plier—8" High Leverage/Side Cutter (CHANNELLOCK® #E388)
9C718	Flat Nose Plier—8" Long Reach Duck Bill (CHANNELLOCK® #718)











PLIERS



CHAN NEL LOCK

LINEMEN'S	PLIERS CHANNEL LOCK
PART NUMBER	DESCRIPTION
9C367	Linemen's Plier—7-1/4" High Leverage/Round Nose/Side Cutter (CHANNELLOCK®—#367)
9C368	Linemen's Plier—8-3/8" High Leverage/Round Nose/Side Cutter (CHANNELLOCK®—#368)
9C350S	Ironworker's Plier—9" (CHANNELLOCK [®] #350)
9C369	Linemen's Plier—9" High Leverage/Round Nose/Side Cutter (CHANNELLOCK® #369)
•	



SLIP JOINT PLIER

PART NUMBER	DESCRIPTION
9C526	Slip Joint Plier with Wire Cutter—6-1/2" (CHANNELLOCK® #526)
9C528	Slip Joint Plier with Wire Cutter—8" (CHANNELLOCK® #528)











PLIERS



	CUTTING PLI	ERS CHANNEL 10
st -	PART NUMBER	DESCRIPTION
	9C447	Diagonal Cutting Plier, High Leverage Curved Lap Joint—7-3/4" [CHANNELLOCK® #447]
	9C336	Diagonal Cutting Plier, High Leverage Lap Joint—6" (CHANNELLOCK® #336)
	9C337	Diagonal Cutting Plier, High Leverage Lap Joint—7" (CHANNELLOCK® #337)
	9C338	Diagonal Cutting Plier, High Leverage Lap Joint—8" (CHANNELLOCK® #338)
The	9C911	Cable Cutter—9-1/2" (CHANNELLOCK [®] #911) Cuts up to 4/0 aluminum and 2/0 copper. Not intended for steel or ACSR use.
	9C357	End Cutting Plier "Nipper", High Leverage—7"(CHANNELLOCK® #357)
C	FENCE TOOL	[1][]Brrs#[]]
	FENCE TOOL	
	FENCE TOOL Part number 9C85	CHANNELLOCK® #85)

(U)













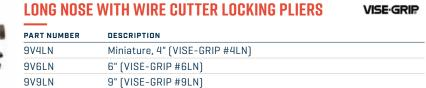




CURVED JAW WITH WIRE CUTTER LOCKING PLIERS VISE·GRIP

PART NUMBER	DESCRIPTION
9V4WR	Miniature, 4-1/4" (VISE-GRIP #4WR)
9V5WR	5" (VISE-GRIP #5WR)
9V7WR	7" (VISE-GRIP #7WR)
9V10WR	10" (VISE-GRIP #10WR)







CURVED JAW LOCKING PLIERS

J

VISE·GRIP

PART NUMBER	DESCRIPTION
9V10CR	10" (VISE-GRIP #10CR)



STRAIGHT JAW LOCKING PLIERS

DESCRIPTION

9V7R 7" [VISE-GRIP #7R] 9V10R 10" (VISE-GRIP #10R)

PART NUMBER

LOCKING WRENCH PLIER

VISE.GRIP

VISE-GRIP

PART NUMBER	DESCRIPTION
9V4LW	4" Locking Wrench Plier (VISE-GRIP #4LW)
9V7LW	7" Locking Wrench Plier (VISE-GRIP #9V7LW)
9V10LW	10" Locking Wrench Plier (VISE-GRIP #9V10LW)



LOCKING SHEET METAL TOOL

PART NUMBER	DESCRIPTION	JAW ADJUSTMENT
9V8R	8" (VISE-GRIP #8R)	3-1/8"

VISE-GRIP Made in China and Taiwan.













9V11SP.	G C-CLAMP PLIERS		VISE·GRIP
9V24SP PART NUME	ER DESCRIPTION	JAW Adjustment	THROAT Depth
9V4SP	With Swivel Pads 4" (VISE-GRIP #4SP)	0" – 2"	1-1/4"
9V6SP	With Swivel Pads 6" (VISE-GRIP #6SP)	0" - 2-1/8"	1-1/2"
9V11SP	With Swivel Pads 11" (VISE-GRIP #11SP)	0" - 3-7/8"	2-5/8"
9V18SP	With Swivel Pads 18" (VISE-GRIP #18SP) 0" - 8"	9-1/2"
9V24SP	With Swivel Pads 24" (VISE-GRIP #24SP) 0" - 10"	15-1/2"
9V6R	6" (VISE-GRIP #6R)	0" - 2"	1-1/2"
9V11R	11" (VISE-GRIP #11R)	0" - 4"	2-5/8"
9V18R	Regular Tips 18" (VISE-GRIP #18R)	0" - 8"	9-1/2"
9V24R	Regular Tips 24" (VISE-GRIP #24R)	0" - 12-1/2"	15-1/2"

(IJ



LOCKING WELDING CLAMP PLIER

PART NUMBER DESCRIPTION 9V9R 9" (VISE-GRIP #9R)

JAW ADJUSTMENT 2-3/4"



LOCKING CHAIN CLAMP-PIPEWRENCH

VISE-GRIP

VISE-GRIP

DESCRIPTION PART NUMBER 18" Capacity (VISE-GRIP #20R) 9V20R

VISE-GRIP Made in China and Taiwan.











(MIDWEST)

(MIDWEST)

9P6716L, 9P6716R, 9P6716S 9P6716B

AVIATION SNIPS		(MIDWEST)
PART NUMBER	DESCRIPTION	
9P6716L	Cuts Left 10"—Red	
9P6716R	Cuts Right 10"—Green	
9P6716S	Cuts Straight 10"—Yellow	
9P6716B	Bulldog Snips	



OFFSET	SNIPS	

PART NUMBER	DESCRIPTION	
9P6510L	Left Cutting	
9P6510R	Right Cutting	

 $\langle \boldsymbol{\omega} \rangle$

9P875, 9P107S, 9P127S

METAL CUTTING SNIPS

PART NUMBER	DESCRIPTION
9P87S ⁺	Straight—8"
9P107S ⁺	Straight—10"
9P127S ⁺	Straight—12"
9P77D†	Duckbill—7"
9P107D†	Duckbill—10"
9P127D†	Duckbill—12"













URIGHT

HAMMERS, PUNCHES & CHISELS SAFETY

wedge, etc.], the

striking face of the

proper hammer must

3/8" larger than the

face of the struck tool.

Never use one hammer

to strike another

Never strike with

the side (cheek)

objects with a nail

Never use a soft face

hammer to drive a nail

or any hardened object

Use dead blow hammers

to minimize vibration.

employers shall train

lifting and swinging

techniques for each

No area, section, or

nortion of a hammer

users and stress proper

striking tool application.

shall be ground, welded,

reheated, or otherwise

altered from its original

shape.

Instructors and

hammer.

of a hammer

hammer.

have a diameter at least

HAMMERS

Users and bystanders must wear safety goggles.

To avoid possible eye injury from flying objects, safety goggles or equivalent protection conforming to ANSI Z87.1 shall be worn and kept clean by the user and all persons in the immediate area where any tool is being used.

Comfort or plastic grips on handles are not intended to give any degree of protection against electric shock and shall not be used on or near live electric circuits.

Hammer heads shall be inspected prior to each use and the hammer discarded if it shows chipping, dents, cracks, mushrooming or excessive wear.

Inspect handles before each use. Never use a hammer with a loose or damaged handle.

Hammer blows must be struck squarely to the surface being struck.

Avoid glancing blows.

WRIGHTTOOL.COM

Keep striking faces free of oil and grease.

When striking another PUNCHES, CHISELS, tool (punch, chisel, **PRY BARS**

Users and bystanders must wear safety goggles.

To avoid possible eye injury from flying objects, safety goggles or equivalent protection conforming to ANSI Z87.1 shall be worn and kept clean by the user and all persons in the immediate area where

any tool is being used. Nail hammers are intended to drive or pull Comfort or plastic unhardened nails only. grips on handles are not intended to give Never strike hardened any degree of

> protection against electric shock and shall not be used on or near live electric circuits.

Metal cutting chisels are special purpose tools designed and intended for the cutting. shaping, and removal of metal softer than the cutting edge of the chisel. To avoid possible bodily injury, chisels must not be used on objects as hard as or harder than the chisel

cutting edge. Do not use chisels on stone or concrete.

> Never hammer a pry bar or use a pry bar as a hammer.

When using chisels, the cutting edge must be pointed away from the user and any bystanders. Keep hands away from the cutting edge.

Chisels and punches must not be used for prving or wedging. and no surface of the punch or chisel can be struck other than the struck face.

When striking a punch or chisel, the striking face of the proper hammer must have a diameter at least 3/8" larger than the struck face of the chisel or punch. A hammer blow must be struck squarely with the hammer face parallel with the struck face of the chisel or punch. Avoid glancing blows.

Chisels, punches, and pry bars shall be inspected before each use and their use discontinued at the first sign of excessive wear, chipping, cracking, bending or mushrooming of any surfaces.

Never use a chisel or punch with a mushroomed struck face, a bent stem. or a chipped, dull or deformed cutting edge or point

No area, section, or portion of a chisel, punch, or pry bar shall be ground, welded, reheated, or otherwise altered from its original shape.

Users shall apply a controlled force with a stance adjusted and braced to prevent rapid bodily movement or a fall if sudden release occurs. Users need to take extra care when using pry bars to avoid bar slippage. Users must also avoid bodily strain when using pry bars.

The point end diameter of the starter punch or pin punch must approximate the size of the work piece.

Pin punches must not be used as a starting (solid) punch.

Drift or lining punches are special purpose tools intended for aligning and sizing holes and must not be used for driving metal or other hard objects.

HAMMERS, PUNCHES & CHISELS

WRIGHT HAS A FULL RANGE OF STRIKING TOOLS FOR VARIOUS APPLICATIONS, OUR SELECTION INCLUDES NUPLA® DEAD BLOW, SOFT-FACE, BRASS, BALL PEIN AND CLAW HAMMERS; CROSS PEIN, SHORT HANDLE AND DOUBLE-FACE SLEDGE HAMMERS; AND RUBBER MALLETS. WOOD HANDLED HAMMERS INCLUDE BALL PEIN, CROSS PEIN, ENGINEER AND SLEDGE. WE ALSO OFFER A WIDE SELECTION OF MAYHEW™ PUNCHES AND CHISELS, SOLD INDIVIDUALLY AND IN SETS. ADDITIONALLY, WE CARRY COUNCIL TOOL® SLEDGE

(LJ)

HAMMERS AND DRILLING HAMMERS.

HAMMERS





โป

PART NUMBER		DESCRIPTION
9023†	QEP	1 lb. with Super Grip (Nupla #10015)
9024*	QEP	2 lbs. with Super Grip (Nupla #10025)
9025†	QEP	3 lbs. with Super Grip (Nupla #10035)
9026†	QEP	4 lbs. with Super Grip (Nupla #10045)

Steel Shot Filled Head. Note: All Nupla handles are fiberglass. Meets or exceeds ASME B107.400.

RUBBER MALLET

PART NUMBER		DESCRIPTION
9021†	QEP	Rubber Mallet 1 lb. (Nupla #13110)
9022†	QEP	Rubber Mallet 2 lb. (Nupla #13120)

Note: All Nupla handles are fiberglass. Meets or exceeds ASME B107.400.

BRASS HAMMER

PART NUMBER		DESCRIPTION
9028**	QEP	1.5 lbs. with Super Grip 1" Diameter Face (Nupla #30015)
9029**	QEP	2.5 lbs. with Super Grip 1-1/4" Diameter Face (Nupla #30025)
9065++	QEP	4.0 lbs. with Super Grip (Nupla #30040)

Note: All Nupla handles are fiberglass. Meets or exceeds ASME B107.400.

SOFT FACE HAMMERS

PART NUMBER		DESCRIPTION
9031+	QEP	16 oz., 1.375" Tip Diameter (Nupla #11235)
9032†	QEP	32 oz., 1.75" Tip Diameter (Nupla #11275)

Note: All Nupla handles are fiberglass. Meets or exceeds ASME B107. 400.

REPLACEABLE TIPS

PART NUMBER	DESCRIPTION
9033	Holder Tip, Flat, Red, Medium Hardness, 1.25" (Nupla #15123)
9035	Holder Tip, Red, Medium Hardness, 1.375" (Nupla #15133)
9036	Holder Tip, Flat, Green, Tough Hardness, 1.375" (Nupla #15134)
9037	Holder Tip, Flat, Red, Medium Hardness, 1.75" (Nupla #15173)
9038	Holder Tip, Flat, Green, Tough Hardness, 1.75" (Nupla #15174)
9039	Holder Tip, Flat, Green, Tough Hardness, 1.50" (Nupla #15154)
9039M	Holder Tip, Flat, Hardened Steel Face, 1.50" (Nupla #15160)

Meets or exceeds ASME B107.400.





















* * * * * MADE IN US

NUPR

NÜPUR

NUPLE

NUPD



BALL PEIN HAMMERS

(IJ)

PART NUMBER	DESCRIPTION
9040†	8 oz. (Nupla #21008)
9041†	12 oz. (Nupla #21012)
9042+	16 oz. (Nupla #21016)
9043+	20 oz. (Nupla #21020)
9044†	24 oz. (Nupla #21024)
9045†	32 oz. (Nupla #21032)

Note: All Nupla handles are fiberglass. Meets or exceeds ASME B107.400.



CLAW & RIPPING HAMMERS

141	<u>IFU</u>
0.0	

1

P

COUNCIL TOOL

PART NUMBER	DESCRIPTION
9050†	16 oz. Claw Hammer (Nupla #17016)
9051†	20 oz. Ripping Hammer - 14" Handle (Nupla #19020)

Note: All Nupla handles are fiberglass. Meets or exceeds ASME B107.400.



WRIGHTTOOL.COM

CROSS PEIN SLEDGE HAMMERS

PART NUMBER	DESCRIPTION	
9053	3 lbs. Cross Pein Sledge Hammer - 15" Fiberglass Handle (Council Tool #PR30xPFG)	
9054	4 lbs. Cross Pein Sledge Hammer - 15" Fiberglass Handle (Council Tool #PR40xPFG)	

Meets or exceeds ASME B107.400.



CROSS PEIN SLEDGE HAMMERS, WOOD HANDLE

		000110101000
PART NUMBER	DESCRIPTION	
9078	3 lbs. Cross Pein Sledge Hammer - 15" Length (Council Tool #PR30XP)	
9079	4 lbs. Cross Pein Sledge Hammer - 15" Length (Council Tool #PR40XP)	

Meets or exceeds ASME B107.400.













NÊR

HAMMERS





Meets or exceeds ASME B107.400.

PART NUMBER

9052

U



* * * * *

COUNCIL TOOL

DESCRIPTION

SHORT HANDLE SLEDGE HAMMERS



PARTNUMBER	DESCRIPTION
9061+	6 lbs 16" (Nupla #27805)
9062+	8 lbs 16" (Nupla #27804)

Note: All Nupla handles are fiberglass. Meets or exceeds ASME B107.400.

3 lbs. with 10" Length (Council Tool #PR3FG)

SLEDGE HAMMERS, WOOD HANDLE

COUNCIL TOOL



PART NUMBER	DESCRIPTION	
9066	6 lbs 36" Length - (Council Tool #PR600)	
9067	8 lbs 36" Length - (Council Tool #PR800)	
9068	10 lbs 36" Length - (Council Tool #PR1000)	
9069	12 lbs 36" Length - (Council Tool #PR1200)	
9070	16 lbs 36" Length - (Council Tool #PR1600)	
9072	20 lbs 36" Length - (Council Tool #PR2000)	

Meets or exceeds ASME B107.400.

DOUBLE FACE SLEDGE HAMMERS

-NUPUP>

Þ

COUNCIL TOOL



PART NUMBER	DESCRIPTION
9055†	3 lbs. Double Face Sledge Hammer - 14" Handle (Nupla #27530)
9056+	4 lbs. Double Face Sledge Hammer - 14" Handle (Nupla #27540)
9057†	6 lbs. Double Face Sledge Hammer - 32" Handle (Nupla #27806)
9058†	10 lbs. Double Face Sledge Hammer - 32" Handle (Nupla #27710)
9059†	12 lbs. Double face Sledge Hammer - 32" Handle (Nupla #27712)
9060†	8 lbs. Double Face Sledge Hammer - 32" Handle (Nupla #27808)

Note: All Nupla handles are fiberglass. Meets or exceeds ASME B107.400.



ENGINEER HAMMERS, WOOD HANDLE

PART NUMBER	DESCRIPTION	
9048	3 lbs 15" Length - (Council Tool #PR30)	
9049	4 lbs 15" Length - (Council Tool #PR40)	

Meets or exceeds ASME B107.400.







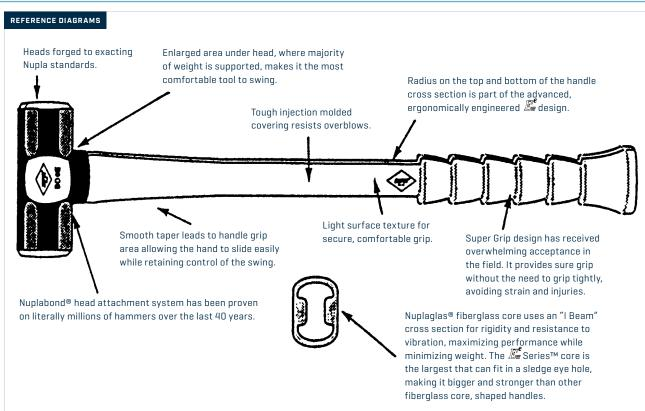




HAMMERS



HAMMERS, PUNCHES & CHISELS



Note: Nupla brands, product names and codes are trademarks of Nupla Corporation. Council Tool logo, product names and codes and trademarks of Council Tool.











6 PIECES—PUNCH & CHISEL SET SET NUMBER 9660*—(MAYHEW #61005)

(U)



This set contains six of the most commonly used punches and chisels.

SET NUMBER		
9660		

2 Cold Chisels 1/2", 5/8" 1 Center Punch 1 Starter Punch 2 Pin Punches 1/8", 3/16"

DESCRIPTION

*Supplied in Plastic Pouch⁺⁺. Meets or exceeds ASME B107.410.



6 PIECES-PUNCH SET SET NUMBER 9661*-(MAYHEW #62030)



PART NUMBER	DESCRIPTION
9537	Center Punch 5/16" x 4-1/2" (Mayhew #24001)
9553	Starter Punch 1/8" x 5" (Mayhew #20001)
9556	Starter Punch 3/16" x 5" (Mayhew #20002)
9564	Prick Punch 3/8" x 5" (Mayhew #23002)
9594	Pin Punch 3/16" x 5-1/4" (Mayhew #21004)
9596	Pin Punch 1/4" x 5-3/4" (Mayhew #21005)

*Supplied in Plastic Pouch⁺⁺. Meets or exceeds ASME B107.410.



5 PIECES-EXTRA LONG PIN PUNCH SET SET NUMBER 9M62065*-(MAYHEW #62065)



PART NUMBER	DESCRIPTION
9598	Extra Long Pin Punch 3/16" x 3-1/2" (Mayhew #21501) 8" Total Length
9599	Extra Long Pin Punch 1/4" x 3-1/2" (Mayhew #21502) 8" Total Length
9M21500	Extra Long Pin Punch 1/8" x 3-1/2" (Mayhew #21500) 8" Total Length
9M21503	Extra Long Pin Punch 5/16" x 3-1/2" (Mayhew #21503) 8" Total Length
9M21504	Extra Long Pin Punch 3/8" x 3-1/2" (Mayhew #21504) 8" Total Length
*Supplied in Plastic Pouch ⁺⁺ . Meets or exceeds ASME B107.410.	



WRIGHTTOOL.COM





STOP





3 PIECES-KNURLED BRASS DRIFT PUNCH SET SET NUMBER 9M61360⁺⁺-(MAYHEW #61360)

(IJ



MADE IN US

PART NUMBER	DESCRIPTION
9M25075 ⁺⁺	Knurled Brass Drift Punch 3/4" (Mayhew #25075)
9M25076 ⁺⁺	Knurled Brass Drift Punch 1/2" (Mayhew #25076)
9M25077 ⁺⁺	Knurled Brass Drift Punch 3/8" (Mayhew #25077)

Supplied in Plastic Pouch⁺⁺. Meets or exceeds ASME B107.410.

6 PIECES-COLD CHISEL SET SET NUMBER 9662*-(MAYHEW #60560)



PART NUMBER	DESCRIPTION
9600	Cold Chisel 1/4" x 5" (Mayhew #10200)
9601	Cold Chisel 5/16" x 5" (Mayhew #10201)
9602	Cold Chisel 3/8" x 5-1/2" (Mayhew #10202MAY)
9603	Cold Chisel 1/2" x 6" (Mayhew #10205)
9604	Cold Chisel 5/8" x 6-1/2" (Mayhew #10209)
9605	Cold Chisel 3/4" x 7" (Mayhew #10212)

*Supplied in Plastic Pouch⁺⁺. Meets or exceeds ASME B107.410.



14 PIECES-MECHANICS PUNCH & CHISEL SET SET NUMBER 9663*-(MAYHEW #61044)



PART NUMBER	DESCRIPTION
9600	Cold Chisel 1/4" x 5" (Mayhew #10200)
9602	Cold Chisel 3/8" x 5-1/2" (Mayhew #10202MAY)
9603	Cold Chisel 1/2" x 6" (Mayhew #10205)
9604	Cold Chisel 5/8" x 6-1/2" (Mayhew #10209)
9605	Cold Chisel 3/4" x 7" (Mayhew #10212)
9538	Center Punch 3/8" x 5" (Mayhew #24002)
9553	Starter Punch 1/8" x 5" (Mayhew #20001)
9556	Starter Punch 3/16" x 5" (Mayhew #20002)
9581	Line-up Punch 1/8" x 8" (Mayhew #22010)
9591	Pin Punch 3/32" x 4-1/2" (Mayhew #21001)
9592	Pin Punch 1/8" x 4-3/4" (Mayhew #21002)
9593	Pin Punch 5/32" x 5" (Mayhew #21003)
9594	Pin Punch 3/16" x 5-1/4" (Mayhew #21004)
9596	Pin Punch 1/4" x 5-3/4" (Mayhew #21005)

*Supplied in Plastic Pouch⁺⁺. Meets or exceeds ASME B107.410.



TT WARNING: CANCER & REPRODUCTIVE HARM PESWARNINGS.CA.GOV READ MORE PAGE 8



WARNING: TOOL SAFETY INFO READ PAGES 376-379

STOP





6 PIECES-ROLL PIN PILOT PUNCHES SET SET NUMBER 9680*-(MAYHEW #62250)

(IJ)

PART NUMBER	DESCRIPTION
9670	1/8" #4 Pilot Punch (Mayhew #25003)
9671	5/32" #5 Pilot Punch (Mayhew #25004)
9672	3/16" #6 Pilot Punch (Mayhew #25005)
9673	7/32" #7 Pilot Punch (Mayhew #25006)
9674	1/4" #8 Pilot Punch (Mayhew #25007)
9675	5/16" #9 Pilot Punch (Mayhew #25008)

*Supplied in Plastic Pouch⁺⁺. Meets or exceeds ASME B107.410.



9 PIECES-ROLL PIN PILOT PUNCHES SET SET NUMBER 9681*-(MAYHEW #62252)



**** MADE IN US

MAYHEW

PART NUMBER	DESCRIPTION
9667	1/16" #1 Pilot Punch (Mayhew #25000)
9668	5/64" #2 Pilot Punch (Mayhew #25001)
9669	3/32" #3 Pilot Punch (Mayhew #25002)
9670	1/8" #4 Pilot Punch (Mayhew #25003)
9671	5/32" #5 Pilot Punch (Mayhew #25004)
9672	3/16" #6 Pilot Punch (Mayhew #25005)
9673	7/32" #7 Pilot Punch (Mayhew #25006)
9674	1/4" #8 Pilot Punch (Mayhew #25007)
9675	5/16" #9 Pilot Punch (Mayhew #25008)

*Supplied in Plastic Pouch⁺⁺. Meets or exceeds ASME B107.410.

12 PIECES-ROLL PIN PILOT PUNCHES SET SET NUMBER 9682*-(MAYHEW #62254)



PART NUMBER	DESCRIPTION
9667	1/16" x 1" - Pilot Punch (Mayhew #25000)
9668	5/64" x 2" - Pilot Punch (Mayhew #25001)
9669	3/32" x 3" - Pilot Punch (Mayhew #25002)
9670	1/8" x 4" - Pilot Punch (Mayhew #25003)
9671	5/32" x 5" - Pilot Punch (Mayhew #25004)
9672	3/16" x 6" - Pilot Punch (Mayhew #25005)
9673	7/32" x 7" - Pilot Punch (Mayhew #25006)
9674	1/4" x 8" - Pilot Punch (Mayhew #25007)
9675	5/16" x 9" - Pilot Punch (Mayhew #25008)
9676	3/8" x 10" - Pilot Punch (Mayhew #25009)
9677	7/16" x 11" - Pilot Punch (Mayhew #25010)
9678	1/2" x 12" - Pilot Punch (Mayhew #25011)

*Supplied in Plastic Pouch⁺⁺. Meets or exceeds ASME B107.410.



T WARNING: CANCER & REPRODUCTIVE HARM PBSWARNINGS.CA.GOV READ MORE PAGE B









I2 PIECE BENCH SET-ROLL PIN PILOT PUNCHES SET Set Number 9683-(Mayhew #62258)



 PART NUMBER
 DESCRIPTION

 9667, 9668, 9669, 9670, 9671, 9672, 9673, 9674, 9675, 9676, 9677, 9678
 12 Piece Set

Supplied in Wood Box. Meets or exceeds ASME B107.410.

U



PILOT PUNCHES DISPLAY SET NUMBER 9684–(MAYHEW #80002)

1 each sets: 9680, 9681, 9682

DESCRIPTION

Meets or exceeds ASME B107.410.

PART NUMBER

9684





4 PIECES—LINE-UP PUNCH SET SET NUMBER 9664*—(MAYHEW #62235)



PART NUMBER	DESCRIPTION
9581	Line-up Punch 1/8" x 8" (Mayhew #22010)
9582	Line-up Punch 5/32" x 9" (Mayhew #22011)
9583	Line-up Punch 3/16" x 10" (Mayhew #22012)
9584	Line-up Punch 1/4" x 12" (Mayhew #22003)

Consists of: 3 each of 12 punch sizes 1/16" - 1/2"

*Supplied in Plastic Pouch⁺⁺. Meets or exceeds ASME B107.410.



WRIGHTTOOL.COM





STOP





5 PIECES—PUNCH SET Set Number 9665—(Mayhew #62020)

(L)



MAYHEW

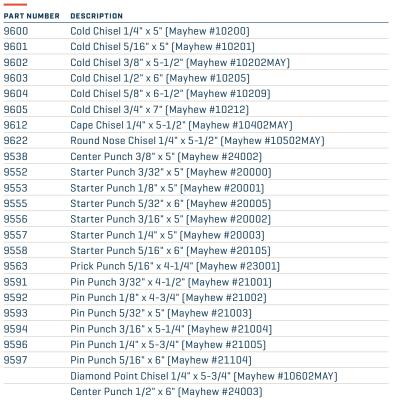
ADE IN US

PART NUMBER	DESCRIPTION
9556	Starter Punch 3/16" x 5" (Mayhew #20002)
9592	Pin Punch 1/8" x 4-3/4" (Mayhew #21001)
9593	Pin Punch 5/32" x 5" (Mayhew #21003)
9594	Pin Punch 3/16" x 5-1/4" (Mayhew #21004)
9596	Pin Punch 1/4" x 5-3/4" (Mayhew #21005)

Supplied in Plastic Pouch. Meets or exceeds ASME B107.410.



24 PIECES-MASTER PUNCH & CHISEL SET SET NUMBER 9666*-(MAYHEW #61050)



*Supplied in Plastic Pouch⁺⁺. Meets or exceeds ASME B107.410.



WRIGHTTOOL.COM







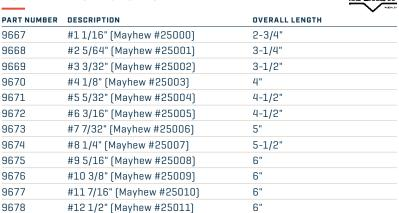


ิเม

			\sim
PART NUMBER	DESCRIPTION	TIP SIZE	
9536	1/4" x 3-1/2" (Mayhew #24000)	3/32"	
9537	5/16" x 4-1/2" (Mayhew #24001)	5/32"	
9538	3/8" x 5" (Mayhew #24002)	3/16"	
9539	1/2" x 6" (Mayhew #24003)	5/16"	
9540	5/8" x 6-1/4" (Mayhew #24004)	3/8"	

Meets or exceeds ASME B107.410

ROLL PIN PILOT PUNCHES



Meets or exceeds ASME B107.410.

KNURLED BRASS DRIFT PUNCHES

PART NUMBER	DESCRIPTION	OVERALL LENGTH
9M25075 ⁺⁺	3/4" (Mayhew #25075)	8" Long
9M25076 ⁺⁺	1/2" (Mayhew #25076)	7" Long
9M25077 ⁺⁺	3/8" (Mayhew #25077)	6" Long



SOLID OR STARTER PUNCHES

PART NUMBER	DESCRIPTION	
9552	3/32" x 5" (Mayhew #20000)	
9553	1/8" x 5" (Mayhew #20001)	
9555	5/32" x 6" (Mayhew #20005)	
9556	3/16" x 5" (Mayhew #20002)	
9557	1/4" x 5" (Mayhew #20003)	
9558	5/16" x 6" (Mayhew #20105)	

Meets or exceeds ASME B107.410



MAYHEW

AAYHEW







TT WARNING: CANCER & REPRODUCTIVE HARM P65WARNINGS.CA.GOV READ MORE PAGE 8

WARNING: WEAR SAFETY GOGGLES USER AND BYSTANDER







* * * * * IADE IN U

MAYHEW



PRICK PUNCHES

PART NUMBER	DESCRIPTION
9563	3/16" x 4-1/4" (Mayhew #23001)
9564	3/8" x 5" (Mayhew #23002)

Meets or exceeds ASME B107.410.



9M61355

WRIGHTTOOL.COM

PRY BARS WITH HANDLES

(U)

PART NUMBER	DESCRIPTION	OAL LENGTH
9M60140	Mayhew Dominator Curved Screwdriver-Style Pry Bar	12"
9M60144	Mayhew Dominator Curved Screwdriver-Style Pry Bar	17"
9M60146	Mayhew Dominator Curved Screwdriver-Style Pry Bar	25"
9M40138	Mayhew Dominator Curved Screwdriver-Style Pry Bar	36"
9M40139	Mayhew Dominator Curved Screwdriver-Style Pry Bar	42"
9M40164	Mayhew Dominator Curved Screwdriver-Style Pry Bar	44"
9M40162	Mayhew Dominator Curved Screwdriver-Style Pry Bar	58"
9M61355	Curved Screwdriver-Style Pry Bar 3 Pc. Set. Includes Part Nos. 9M60140, 9M60144 and 9M60146	

Meets or exceeds ASME B107.410.



DIE SEPARATING BAR

PART NUMBER	DESCRIPTION
9M41280	18" (Mayhew #41280)
9M41285	30" (Mayhew #41285)

Meets or exceeds ASME B107.410.

ROLLING HEAD PRY BAR

PART NUMBER	DESCRIPTION	
9M481	3/8" x 9" (Mayhew #40100)	
9M482	1/2" x 16" (Mayhew #40101)	
9M483	5/8" x 18" (Mayhew #40102)	
9M484	3/4" x 22" (Mayhew #40104)	

Meets or exceeds ASME B107.410.

ROLLING HEAD PRY BAR (LADY SLIPPER)





PART NUMBER	DESCRIPTION	
9M424	1/2" x 12"	
9M426	5/8" x 16"	
9M428	3/4" x 21"	

Meets or exceeds ASME B107.410.





MAYHEW









MAYHEW

**** MADE IN U



MAYHEW



GOOSENECK WRECKING BARS

(U)

		~
PART NUMBER	DESCRIPTION	
9M708	11/16" x 25" (Mayhew #41012)	
9M710	3/4" x 24" (Mayhew #41002)	
9M715	3/4" x 30" (Mayhew #41003)	
9M717	3/4" x 36" (Mayhew #41004)	

Meets or exceeds ASME B107.410.

SLOTTED RIPPING CHISELS

9M740 9M745



WRIGHTTOOL.COM



	PART NUMBER	DESCRIPTION
	9M740	3/4" x 18" (Mayhew #41200)
ŧ.,	9M745	3/4" x 18" (Mayhew #41201)

Meets or exceeds ASME B107.410.

DOUBLE UTILITY BAR

PART NUMBER	DESCRIPTION
9M750	14" (Mayhew #41300)

Meets or exceeds ASME B107.410.

LINE-UP PRY BARS

		**X#15*
PART NUMBER	DESCRIPTION	TIP SIZES
9575	1/2" x 14" (Mayhew #40000)	1/2"
9576	5/8" x 16" (Mayhew #40001)	5/8"
9577	3/4" x 20" (Mayhew #40002)	3/4"
9M472	3/4" x 24" (Mayhew #40003)	3/4"
9578	7/8" x 30" (Mayhew #40004)	7/8"
9M40022	7/8" x 38" (Mayhew #40022)	3/4"

Meets or exceeds ASME B107.410.

LINE-UP PUNCHES

PART NUMBER	DESCRIPTION	TIP SIZES
9581	1/8" x 8" (Mayhew #22010)	1/8"
9582	5/32" x 9" (Mayhew #22011)	5/32"
9583	3/16" x 10" (Mayhew #22012)	3/16"
9584	1/4" x 12" (Mayhew #22003)	1/4"
9585	5/16" x 12" (Mayhew #22013)	5/16"
9586	3/8" x 15" (Mayhew #22017)	3/8"
9587	1/2" x 18" (Mayhew #22024)	1/2"

Meets or exceeds ASME B107.410.



MAYHEW

MAYHEW

MAYHEW













PIN PUNCHES

PART NUMBER	DESCRIPTION
9590	1/16" x 4" (Mayhew #21000)
9591	3/32" x 4-1/2" (Mayhew #21001)
9592	1/8" x 4-3/4" (Mayhew #21002)
9593	5/32" x 5" (Mayhew #21003)
9594	3/16" x 5-1/4" (Mayhew #21004)
9595	7/32" x 5-1/2" (Mayhew #21011)
9596	1/4" x 5-3/4" (Mayhew #21005)
9597	5/16" x 6" [Mayhew #21104]

Meets or exceeds ASME B107.410.



WRIGHTTOOL.COM

EXTRA LONG PIN PUNCHES



	•
PART NUMBER	DESCRIPTION
9M21500	1/8" x 3-1/2" Extra Long (Mayhew #21500) 8" Total Length
9598	3/16" x 3-1/2" Extra Long (Mayhew #21501) 8" Total Length
9599	1/4" x 3-1/2" Extra Long (Mayhew #21502) 8" Total Length
9M21503	5/16" x 3-1/2" Extra Long (Mayhew #21503) 8" Total Length
9M21504	3/8" x 3-1/2" Extra Long (Mayhew #21504) 8" Total Length

Meets or exceeds ASME B107.410.

COLD CHISELS



* * * * * MADE IN US

MAYHEW

PART NUMBER	DESCRIPTION	•
9600	1/4" x 5" (Mayhew #10200)	
9601	5/16" x 5" (Mayhew #10201)	
9602	3/8" x 5-1/2" (Mayhew #10202MAY)	
9M10204	7/16" x 6" (Mayhew #10204)	
9603	1/2" x 6" (Mayhew #10205)	
9604	5/8" x 6-1/2" (Mayhew #10209)	
9605	3/4" x 7" (Mayhew #10212)	
9606	7/8" x 7-1/2" (Mayhew #10216)	
9607	1" x 8" (Mayhew #10220)	
9608	1/2" x 9" (Mayhew #10206)	
9609	3/4" x 12" (Mayhew #10213)	
9M10217	7/8" x 12" (Mayhew #10217)	
9M10221	1" x 12" (Mayhew #10221)	

Meets or exceeds ASME B107.410.



HOLDER

PART NUMBER DESCRIPTION 9685

Punch & Chisel Holder













COLD CHISEL WITH GUARD

PART NUMBER	DESCRIPTION	
9690	110-3/4 x 12 (Mayhew #12205)	
9692	110-1 x 12 (Mayhew #12405)	
9693	50-1 x 8 (Mayhew #10805)	

Meets or exceeds ASME B107.410.

CAPE CHISELS

		**Z*15*
PART NUMBE	R DESCRIPTION	BODY SIZES
9610	1/8" x 5-1/2" (Mayhew #10400)	5/16"
9611	3/16" x 5-1/2" (Mayhew #10401)	3/8"
9612	1/4" x 5-1/2" (Mayhew #10402MAY)	3/8"
9613	5/16" x 6-1/4" (Mayhew #10403)	1/2"
9614	3/8" x 7" (Mayhew #10404)	5/8"
9615	1/2" x 8" (Mayhew #10405)	3/4"

Meets or exceeds ASME B107.410.

HALF-ROUND NOSE CHISELS

PART NUMBER	DESCRIPTION	BODY SIZES
9620	1/8" x 5-1/2" (Mayhew #10500)	5/16"
9621	3/16" x 5-1/2" (Mayhew #10501)	3/8"
9622	1/4" x 5-1/2" (Mayhew #10502MAY)	3/8"
9623	5/16" x 6-1/4" (Mayhew #10503)	1/2"
9624	3/8" x 7" (Mayhew #10504)	5/8"
9625	1/2" x 8" (Mayhew #10505)	3/4"

Meets or exceeds ASME B107.410.



RIVET BUSTER

PART NUMBER	DESCRIPTION
9627	(Mayhew #11300)

Meets or exceeds ASME B107.410.



NAIL PULLER

PART NUMBER	DESCRIPTION
9M720	Single End 5/8" x 10-1/8" (Mayhew #41100)
9M725	Double End 5/8" x 10-1/2" (Mayhew #41101)

Meets or exceeds ASME B107.410.

3/0
1/2"
5/8"
3/4"
BODY SIZES
5/16"
3/8"
2/01





MAYHEW



WRIGHTTOOL.COM







MAYHEW

MAYHEW





BROAD HEAD BULL PINS

PART NUMBER	TOP DIAMETER	POINT DIAMETER	LENGTH	
9A649	1-1/16"	1/4"	10-3/8"	
9A650	1-1/4"	5/16"	13-3/4"	

BARREL PINS

PART NUMBER	SIZE	OVERALL LENGTH	LENGTH OF TAPER	POINT SIZE
9A611	7/16"	6"	2"	3/16"
9A613	11/16"	6"	2"	5/16"
9A634	13/16"	8"	2-1/2"	3/8"
9A635	15/16"	8"	2-1/2"	7/16"
9A636	1-1/16"	8"	2-1/2"	9/16"
9A637	1-3/16"	8"	2-1/2"	3/4"
9A638	1-5/16"	8"	2-1/2"	3/4"

GASKET SCRAPERS

PART NUMBER	DESCRIPTION	
9M42004	Mayhew Dominator Carbon Scraper, 1/2"	
9M42005	Mayhew Dominator Carbon Scraper, 3/4"	
9M42006	Mayhew Dominator Carbon Scraper, 1"	
9M42007	Mayhew Dominator Carbon Scraper, 1-1/2"	
9M60001	Mayhew Dominator 4 Pc. Carbon Scraper Set	



PICKS, HOOKS & AWLS

PART NUMBER	DESCRIPTION	
9M42000	Mayhew Dominator Scratch Awl	
9M42001	Mayhew Dominator 90 Degree Hook	
9M42002	Mayhew Dominator Curved Hook	
9M42003	Mayhew Dominator Complex Hook	
9M60000	Mayhew Dominator 4 Pc. Hook & Pick Set	



MAYHEW

MADE IN USA











URIGHT

MISCELLANEOUS TOOLS

IF THERE'S ANYTHING ELSE YOU NEED

IN THE WAY OF TOOLS, LOOK TO WRIGHT

FIRST. WE OFFER A BROAD ASSORTMENT

OF MISCELLANEOUS TOOLS-EVERYTHING

FROM HACKSAWS AND MEASURING TAPES

TO FEELER GAUGES AND INSPECTION

MIRRORS. WE'RE THE RIGHT SOURCE FOR

ALL OF YOUR HAND TOOL NEEDS.

MISCELLANEOUS TOOLS SAFETY

Users and bystanders must wear safety goggles.

To avoid possible eye injury from flying objects, safety goggles or equivalent protection conforming to ANSI Z87.1 shall be worn and kept clean by the user and all persons in the immediate area where any tool is being used.

Comfort or plastic grips on handles are not intended to give any degree of protection against electric shock and shall not be used

on or near live electric

occurs.

Keep blades of utility circuits. knives and razor Users shall apply a scrapers retracted controlled force with in the housing except a stance adjusted and during use. Do not use dull blades. Keep free braced to prevent rapid bodily movement or a hand away from cutting fall if sudden release edge.

screwdrivers.

Never hammer or pry Hacksaw blades shall with scrapers, utility be taut. Do not use dull saw blades. Keep free knives or extractors. Never use scrapers hand away from the saw or utility knives as blade when sawing.

> No area, section or portion of hacksaws, utility knives, scrapers or extractors shall be ground, welded, heated or altered from their original condition.

Prior to each use, hacksaws, utility knives,

scrapers and extractors shall be inspected and their use discontinued at the first sign of bending or wear.

Do not open tape measure cases. The tape is under spring tension.

Control the retraction of the measuring tape to prevent injury to hands or other bodily parts.



SCRAPERS & KNIVES





MINI PICKS & HOOKS SET

PART NUMBER DESCRIPTION

4-Piece Hook & Pick Set, Overall Length 5-1/4"
A - Pick

- B Combination Pick
- C Hook Pick
- D Straight Pick



SCRAPERS/PUTTY KNIVES

PART NUMBER	DESCRIPTION
9488	Flexible Blade 1-1/4" (Hyde #02000)
9489	Flexible Blade 3" (Hyde #02350)
9491	Stiff Blade 1-1/4" (Hyde #02050)

Made in Canada. Hyde Tools logo is a registered trademark of Hyde Tools.

HEAVY-DUTY SCRAPER



PART NUMBER DESCRIPTION

Polypropylene 8" Handle Scraper, 3" Blade (Hyde #12050)

Made in China. Hyde Tools logo is a registered trademark of Hyde Tools.



WRIGHTTOOL.COM

RAZOR SCRAPER

PART NUMBER DESCRIPTION

9492 Razor Scraper (Hyde #13000)

Hyde Tools logo is a registered trademark of Hyde Tools.



UTILITY KNIFE



TOOIS

Has a retractable blade which holds in four positions. Handle stores additional blades.

PART NUMBER DESCRIPTION

9526	Top-Slide Utility Knife (Hyde #42070)
9525	Utility Knife Blades (10 Pack)

Hyde Tools logo is a registered trademark of Hyde Tools.



WARNING: WEAR SAFETY GOGGLES USER AND BYSTANDER

SAFETY UTILITY KNIFE

9527

PART NUMBER DESCRIPTION

Safety Utility Knife - Skinpacked (Hyde #42065)

Made in China. Hyde Tools logo is a registered trademark of Hyde Tools.













HYDE

TOOLS

TOOLS

SCREW EXTRACTORS & SAFETY ITEMS





P

SPIRAL THREAD SCREW EXTRACTOR SET

Set designed for easy removal of broken studs. Will back out all of those stubborn bolts. Set of 5 sizes, in a blister pack.

PART NUMBER	SIZE	SCREW OR BOLT SIZE
	1	3/32" to 5/32"
	2	5/32" to 7/32"
9695202	3	7/32" to 9/32"
	4	9/32" to 3/8" & 1/8" Pipe
	5	3/8" to 5/8" & 1/4" Pipe



SPIRAL THREAD SCREW EXTRACTORS

PART NUMBER	SIZE	SCREW OR BOLT SIZE
9G85101	1	3/32" to 5/32"
9G85102	2	5/32" to 7/32"
9G85103	3	7/32" to 9/32"
9G85104	4	9/32" to 3/8" & 1/8" Pipe
9G85105	5	3/8" to 5/8" & 1/4" Pipe



WRIGHTTOOL.COM

STUD REMOVER



PART NUMBER DESCRIPTION

E9020⁺⁺ Stud Remover

Made in Taiwan.



AND TOOLS

Made in Malaysia.

9302

HTI SAFETY BOOK

SAFETY GOGGLES PART NUMBER DESCRIPTION

PART NUMBER DESCRIPTION

9301 Hand Tool Institute Safety Book

Safety Goggles









WARNING: COMFORT OR PLASTIC GRIPS DO NOT PROTECT AGAINST ELECTRIC SHOCK





FEELER GAUGES





METRIC FEELER GAUGES-IO-BLADE GAUGE

<u>

т	NUMBER	DESCRIPTION
	NUMBER	DESCRIPTION

PART NUM

9529**

9530+

Feeler Gauge 10 Blade Metric Contains 1	O Blades of the following thicknesses:
.012 (0.30mm)	.005 (0.13mm)
.010 (0.25mm)	.004 (0.10mm)
.008 (0.20mm)	.003 (0.8mm)
.007 (0.18mm)	.002 (0.05mm)
.006 (0.15mm)	.015 (0.38mm)



WRIGHTTOOL.COM

METRIC FEELER GAUGES-25-BLADE GAUGE

IBER	DESCRIPTION			
	Feeler Gauge 25 Bla	de Metric Contains 2	5 Blades of the follow	ing thicknesses:
	0.04mm	0.15mm	0.50mm	0.85mm
	0.05mm	0.20mm	0.55mm	0.90mm
	0.06mm	0.25mm	0.60mm	0.95mm
	0.07mm	0.30mm	0.65mm	1.00mm
	0.08mm	0.35mm	0.70mm	
	0.09mm	0.40mm	0.75mm	
	0.10mm	0.45mm	0.80mm	

FEELER GAUGES-25-BLADE MASTER GAUGE

PART NUMBER DESCRIPTION Contains 25 3

	Contains 25 3-5/16	" x 1/2" blades of the	following thicknesse	IS:
	.0015	.008	.015	.028
	.002	.009	.016	.030
++	.003	.010	.018	.032
	.004	.011	.020	.035
	.005	.012	.022	
	.006	.013	.024	
	.007	.014	.025	



FEELER GAUGES-NEW STYLE SPARK PLUG WIRE GAUGE

PART NUMBER	DESCRIPTION			
9531**		uge. New style spark p usage. Contains 1 elec cknesses:		
	.020	.028	.032	.035
	.025	.030	.034	.040

MISCELLANEOUS TOOLS & ACCESSORIES



WARNING: CANCER & REPRODUCTIVE HARM P65WARNINGS.CA.GOV READ MORE PAGE 8







MISCELLANEOUS TOOLS

9493



SCRATCH BRUSH

STEEL TAPES

A SHALL NU HALL MADA

PART NUMBER DESCRIPTION

IJ

14" Long, Brush Length - 6" (Made in Mexico)



PART NUMBER	DESCRIPTION
9505++	1" x 26', 8m
9507**	3/4" × 16'
9508++	1" x 25'
9509†	3/8" × 100'
9510 ⁺	1" x 30' (Made in China)



HACKSAW

PART NUMBER DESCRIPTION 9523 Heavy-duty Hacksaw (Made in Taiwan)



WRIGHTTOOL.COM

REPLACEABLE HACKSAW BLADES

PART NUMBER	DESCRIPTION
9521	Hacksaw Blade 12" Bi-Metal, 20/18T
9522	Hacksaw Blade 12" Bi-Metal, 20/24T

Sold in packages of 10 only.



MAGNETIC PICKUP TOOLS

Multi-angle telescoping magnetic pickup tool. Gets into hard-to-reach places.

	PART NUMBER	DESCRIPTION
	9534	Flexible Magnetic Retrieving Tool, 19-1/2" (Made in Taiwan)
3	9535	17" Closed Length, Telescopes to 27" (Made in Canada)

Pick-up capacity 21 oz.



INSPECTION MIRRORS

PART NUMBER	DESCRIPTION
9700	Oval 1 x 2", 8-3/4" Long
9701	Circular 2-1/4" Diameter 10" to 14" Long
9702	Rectangular 2-1/8" x 3-1/2"; 11-1/4" x 15-1/2" Long
9703	Lighted Telescopic Round Mirror 2-3/8" Round. Stretches from 6-1/2" to 36-3/8" (Made in China)









WARNING: COMFORT OR PLASTIC GRIPS DO NOT PROTECT AGAINST ELECTRIC SHOCK

4

/

URIGHT

MASTER SETS

WRIGHT TOOL COMPANY OFFERS AN IMPRESSIVE SELECTION OF MASTER SETS FOR PROFESSIONALS. FROM OUR MEGA MASTER SET WITH OVER 550 TOOLS TO OUR SMALLER APPRENTICE AND BASIC SERVICE SETS, THERE'S SOMETHING FOR EVERYONE-EVEN METRIC

SETS. EACH SET CONTAINS QUALITY TOOLS, CAREFULLY

SELECTED ACCORDING TO NEED AND COVERAGE.

 $\langle \omega \rangle$

MEGA MASTER SET



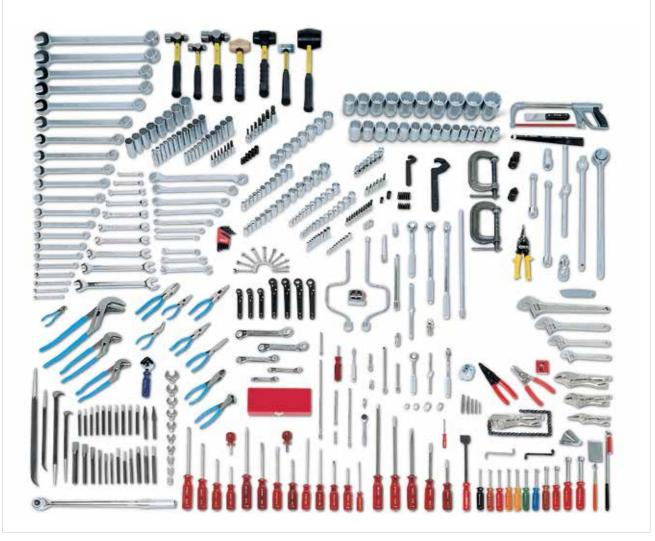
MEGA FRACTIONAL MASTER SET-1/4", 3/8", 1/2" & 3/4" DRIVES

SET NUMBER 102

425 Pieces (Tools Only-Recommended Storage WTCHD4610RD / WRCHD4612RD).

See Page 32 for contents.

WRIGHTTOOL.COM









MEGA MASTER SET



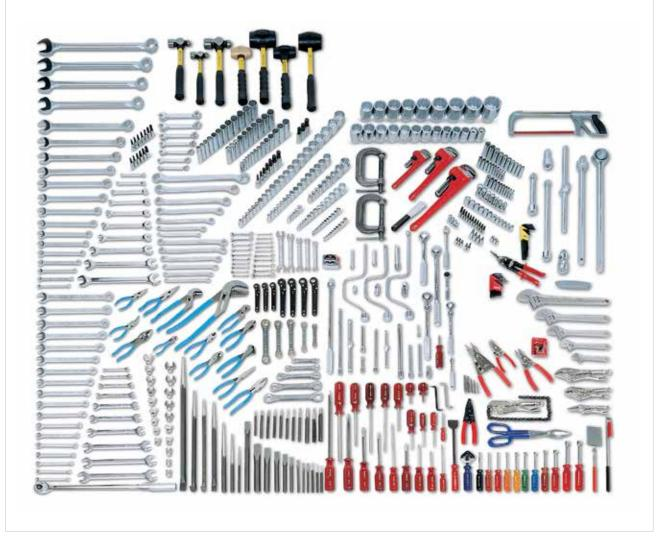
MEGA FRACTIONAL & METRIC MASTER SET-1/4", 3/8", 1/2" & 3/4" DRIVES

SET NUMBER 107

556 Pieces (Tools Only-Recommended Storage WTCHD4610RD / WRCHD4612RD).

See Page 35 for contents.

WRIGHTTOOL.COM











MASTER SETS



MASTER FRACTIONAL & METRIC SET-1/4", 3/8", 1/2" & 3/4" DRIVES

SET NUMBER 113

278 Pieces (Tools Only-Recommended Storage WTCHD2904RD / WRCHD2907RD).

See Page 39 for contents.

WRIGHTTOOL.COM







WARNING: COMFORT OR PLASTIC GRIPS DO NOT PROTECT AGAINST ELECTRIC SHOCK





MASTER SETS

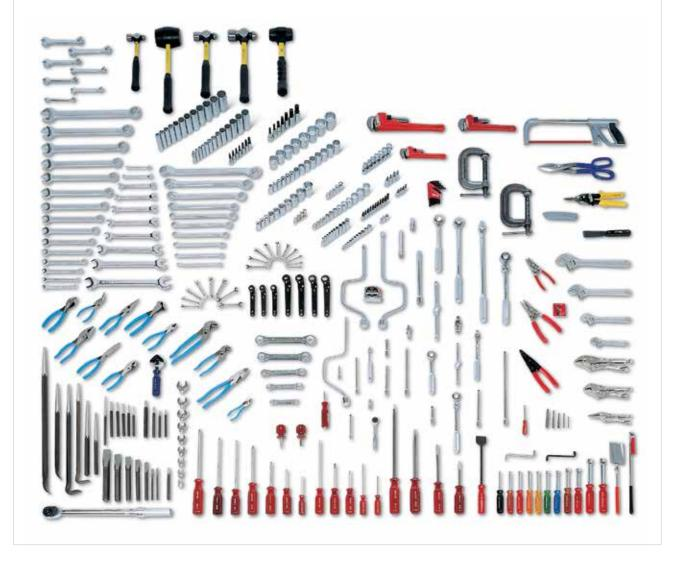


MASTER MAINTENANCE SET-1/4", 3/8" & 1/2" DRIVES

SET NUMBER 122

368 Pieces (Tools Only-Recommended Storage WTCHD2904RD / WRCHD2907RD).

See Page 41 for contents.



(LI)









INTERMEDIATE SET




INTERMEDIATE SET-1/4", 3/8", 1/2" & 3/4" DRIVES

SET NUMBER 126

255 Pieces (Tools Only-Recommended Storage WRCHD4612RD).

See Page 44 for contents.

WRIGHTTOOL.COM












INTERMEDIATE SET

INTERMEDIATE SET-1/4", 3/8" & 1/2" DRIVES

SET NUMBER 131

218 Pieces (Tools Only-Recommended Storage WTCHD2904RD).

See Page 46 for contents.









WRIGHTTOOL.COM

GENERAL MAINTENANCE SET



GENERAL MAINTENANCE SET-1/4", 3/8" & 1/2" DRIVES

SET NUMBER 136

134 Pieces (Tools Only-Recommended Storage WT2103RD).

See Page 48 for contents.

WRIGHTTOOL.COM



(IJ







MECHANICS SET



MECHANICS SET-1/4", 3/8" & 1/2" DRIVES

SET NUMBER 141

135 Pieces (Tools Only-Recommended Storage WT2103RD).

See Page 49 for contents.

WRIGHTTOOL.COM









GENERAL SERVICE SET



GENERAL SERVICE SET-1/4", 3/8" & 1/2" DRIVES

SET NUMBER 152

119 Pieces (Tools Only-Recommended Storage WT2100RD).

See Page 50 for contents.

WRIGHTTOOL.COM













BASIC SERVICE SET



BASIC SERVICE SET-1/4", 3/8" & 1/2" DRIVES

SET NUMBER 161

WRIGHTTOOL.COM

97 Pieces (Tools Only-Recommended Storage WT2100RD).

See Page 51 for contents.











STARTER SET



STARTER SET-3/8" & I/2" DRIVES

SET NUMBER 166

96 Pieces (Tools Only-Recommended Storage WT2100RD).

See Page 52 for contents.



MASTER SETS









APPRENTICE SET



APPRENTICE SET-3/8" DRIVE

SET NUMBER 171

53 Pieces (Tools Only-Recommended Storage WT2100RD).

See Page 53 for contents.





WRIGHTTOOL.COM









INDUSTRIAL MAINTENANCE SET



INDUSTRIAL MAINTENANCE SET-1/4", 3/8" & 1/2" DRIVES

SET NUMBER 181

104 Pieces (Tools Only-Recommended Storage WTCHD2904RD).

See Page 54 for contents.

WRIGHTTOOL.COM



(U)









AIRCRAFT MECHANIC'S SET



AIRCRAFT MECHANIC'S STARTER SET-1/4", 3/8" & 1/2" DRIVES

SET NUMBER 186

97 Pieces (Tools Only-Recommended Storage WT2103RD).

See Page 55 for contents.

WRIGHTTOOL.COM













METRIC ADD-ON SET

MADE IN USA

METRIC ADD-ON SET-1/4", 3/8" & 1/2" DRIVES

SET NUMBER 189

151 Pieces (Tools Only).

See Page 56 for contents.

WRIGHTTOOL.COM











MASTER METRIC MAINTENANCE SET



MASTER METRIC MAINTENANCE SET-1/4", 3/8" & 1/2" DRIVES

SET NUMBER 191

260 Pieces (Tools Only-Recommended Storage WTCHD2904RD / WRCHD2907RD).

See Page 57 for contents.





WRIGHTTOOL.COM



WARNING: COMFORT OR PLASTIC GRIPS DO NOT PROTECT AGAINST ELECTRIC SHOCK



METRIC SERVICE SET



METRIC SERVICE SET-1/4", 3/8" & 1/2" DRIVES

SET NUMBER 195

122 Pieces (Tools Only-Recommended Storage WT2103RD)

See Page 59 for contents.













METRIC APPRENTICE SET

(U)



METRIC APPRENTICE SET-3/8" & 1/2" DRIVES

SET NUMBER 199

75 Pieces Including WT1900RD Tool Box w/ Tray.

See Page 60 for contents.











MEGA MASTER SET

MEGA FRACTIONAL MASTER SET 1/4", 3/8", 1/2" & 3/4" DRIVES

SET NUMBER 102

WRIGHTTOOL.COM

425 Pieces. See Page 14 for photograph.

NUMBER	DESCRIPTION	SIZE
FLAT WRI	ENCHES	
E1012	3/8" Drive Crowfoot Wrench	3/8"
E1014	3/8" Drive Crowfoot Wrench	7/16"
1016	3/8" Drive Crowfoot Wrench	1/2"
E1018	3/8" Drive Crowfoot Wrench	9/16"
1020	3/8" Drive Crowfoot Wrench	5/8"
1022	3/8" Drive Crowfoot Wrench	11/16"
E1024	3/8" Drive Crowfoot Wrench	3/4"
1026	3/8" Drive Crowfoot Wrench	13/16"
1028	3/8" Drive Crowfoot Wrench	7/8"
E1032	3/8" Drive Crowfoot Wrench	1"
1108	Combination Wrench, 12 Pt.	1/4"
1110	Combination Wrench, 12 Pt.	5/16"
1112	Combination Wrench, 12 Pt.	3/8"
1114	Combination Wrench, 12 Pt.	7/16"
1116	Combination Wrench, 12 Pt.	1/2"
1118	Combination Wrench, 12 Pt.	9/16"
1120	Combination Wrench, 12 Pt.	5/8"
1122	Combination Wrench, 12 Pt.	11/16"
1124	Combination Wrench, 12 Pt.	3/4"
1126	Combination Wrench, 12 Pt.	13/16"
1128	Combination Wrench, 12 Pt.	7/8"
1130	Combination Wrench, 12 Pt.	15/16"
1132	Combination Wrench, 12 Pt.	1"
1134	Combination Wrench, 12 Pt.	1-1/16"
1136	Combination Wrench, 12 Pt.	1-1/8"
1140	Combination Wrench, 12 Pt.	1-1/4"
1142	Combination Wrench, 12 Pt.	1-5/16"
1144	Combination Wrench, 12 Pt.	1-3/8"
1146	Combination Wrench, 12 Pt.	1-7/16"
1148	Combination Wrench, 12 Pt.	1-1/2"
1152	Combination Wrench, 12 Pt.	1-5/8"
1310	Open End Wrench	1/4"×5/16"
1314	Open End Wrench	3/8" x 7/16"
1316	Open End Wrench	7/8"×1/2"
1318	Open End Wrench	1/2"×9/16"
1320	Open End Wrench	9/16"×5/8"
1322	Open End Wrench	5/8"×11/16"
1326	Open End Wrench	3/4"×13/16"
1330	Open End Wrench	7/8"×15/16"
1332	Open End Wrench	15/16"×1"
1340	Open End Wrench	1-1/8" × 1-1/4
1614	Flare Nut Wrench	3/8" x 7/16"
1618	Flare Nut Wrench	1/2"×9/16"
1622	Flare Nut Wrench	5/8"×11/16"
51012	12 Pt. Box Wrench—Modified Offset	5/16" × 3/8"
51416	12 Pt. Box Wrench—Modified Offset	7/16" × 1/2"

PART		0175
NUMBER	DESCRIPTION	SIZE
51820	12 Pt. Box Wrench—Modified Offset	9/16" x 5/8"
52224	12 Pt. Box Wrench—Modified Offset	11/16" x 3/4"
52628	12 Pt. Box Wrench—Modified Offset	13/16" x 7/8"
53032	12 Pt. Box Wrench—Modified Offset	15/16" x 1"
53436	12 Pt. Box Wrench—Modified Offset	1-1/16"×1-1/8
	E SOCKETS & ATTACHMENTS	
2005	6 Pt. Standard Socket	5/32"
2006	6 Pt. Standard Socket	3/16"
2007	6 Pt. Standard Socket	7/32"
2008	6 Pt. Standard Socket	1/4"
2009	6 Pt. Standard Socket	9/32"
2010	6 Pt. Standard Socket	5/16"
2011	6 Pt. Standard Socket	11/32"
2012	6 Pt. Standard Socket	3/8"
2014	6 Pt. Standard Socket	7/16"
2016	6 Pt. Standard Socket	1/2"
2202	Hex Bit Socket	1/16"
2203	Hex Bit Socket	5/64"
2204	Hex Bit Socket	3/32"
2205	Hex Bit Socket	7/64"
2206	Hex Bit Socket	1/8"
2207	Hex Bit Socket	9/64"
2208	Hex Bit Socket	5/32"
2210	Hex Bit Socket	3/16"
2212	Hex Bit Socket	7/32"
2214	Hex Bit Socket	1/4"
2218	Hex Bit Socket	5/16"
	8 Pt. Standard Socket	1/4"
2310	8 Pt. Standard Socket	5/16"
2312	8 Pt. Standard Socket	3/8"
2506	6 Pt. Deep Socket	3/16"
2507	6 Pt. Deep Socket	7/32"
2508	6 Pt. Deep Socket	1/4"
2509	6 Pt. Deep Socket	9/32"
2510	6 Pt. Deep Socket	5/16"
2511	6 Pt. Deep Socket	11/32"
2512	6 Pt. Deep Socket	3/8"
2514	6 Pt. Deep Socket	7/16"
2516	6 Pt. Deep Socket	1/2"
2402	2" Extension	
2404	4" Extension	
2406	6" Extension	
2410	10" Extension	
2414	14" Extension	
2435	Flex Handle	
2441	Spinner	
2453	Adaptor 1/4" F x 3/8" M	
2475	Universal	
13	Metal Box	
	/E SOCKETS & ATTACHMENTS	
3108	12 Pt. Standard Socket	1/4"
3110	12 Pt. Standard Socket	5/16"
3112	12 Pt. Standard Socket	3/8"
3114	12 Pt. Standard Socket	7/16"
3116	12 Pt. Standard Socket	1/2" 9/16"
3118	12 Pt. Standard Socket	

PART		
NUMBER	DESCRIPTION	SIZE
3122	12 Pt. Standard Socket	11/16"
3124	12 Pt. Standard Socket	3/4"
3126	12 Pt. Standard Socket	13/16"
3128	12 Pt. Standard Socket	7/8"
3130	12 Pt. Standard Socket	15/16"
3132	12 Pt. Standard Socket	1"
3204	Hex Bit Socket	1/8"
3205	Hex Bit Socket	5/32"
3206	Hex Bit Socket	3/16"
3207	Hex Bit Socket	7/32"
3208	Hex Bit Socket	1/4"
3210	Hex Bit Socket	5/16"
3212	Hex Bit Socket	3/8"
3260	Standard Screwdriver Socket with Bit	1/4"
3262	Standard Screwdriver Socket with Bit	3/8"
3265	Phillips Screwdriver Socket with Bit	#1
3266	Phillips Screwdriver Socket with Bit	#2
3267	Phillips Screwdriver Socket with Bit	#3
3268	Phillips Screwdriver Socket with Bit	#4
3308	8 Pt. Standard Socket	1/4"
3310	8 Pt. Standard Socket	5/16"
3312	8 Pt. Standard Socket	3/8"
3314	8 Pt. Standard Socket	7/16"
3316	8 Pt. Standard Socket	1/2"
3318	8 Pt. Standard Socket	9/16"
3320	8 Pt. Standard Socket	5/8"
3322	8 Pt. Standard Socket	11/16"
3324	8 Pt. Standard Socket	3/4"
3326	8 Pt. Standard Socket	13/16"
3328	8 Pt. Standard Socket	7/8"
3402	1-1/2" Extension	
3403	3" Extension	
3405	5" Extension	
3408	8" Extension	
3426	Ratchet	
3435	Flex Handle	
3443	Sliding T	
3445L	Speeder, 14-1/2"	
3452	Adaptor, 3/8" F x 1/4" M	
3454	Adaptor, 3/8" F x 1/2" M	
3475	Universal	
3612	12 Pt. Deep Socket	3/8"
3614	12 Pt. Deep Socket	7/16"
3616	12 Pt. Deep Socket	1/2"
3618	12 Pt. Deep Socket	9/16"
3620	12 Pt. Deep Socket	5/8"
3622	12 Pt. Deep Socket	11/16"
3624	12 Pt. Deep Socket	3/4"
3626	12 Pt. Deep Socket	13/16"
3628	12 Pt. Deep Socket	7/8"
3630	12 Pt. Deep Socket	15/16"
3632	12 Pt. Deep Socket	1"
3712	12 Pt. Flex Socket	3/8"
3714	12 Pt. Flex Socket	7/16"
3716	12 Pt. Flex Socket	1/2"
3718	12 Pt. Flex Socket	9/16"
3720	12 Pt. Flex Socket	5/8"









MEGA FRACTIONAL MASTER SET-1/4", 3/8", 1/2" & 3/4" DRIVES SET NUMBER 102 CONTINUED

(IJ



CONTENTS OF MASTER SETS

PART NUMBER	DESCRIPTION	SIZE	PART	DESCRIPTION	SIZE	PART	DESCRI
22	12 Pt. Flex Socket	11/16"	4614	12 Pt. Deep Socket	7/16"	9023	Dead Blo
24	12 Pt. Flex Socket	3/4"	4616	12 Pt. Deep Socket	1/2"	9029	Brass Ha
	E SOCKETS & ATTACHMENTS		4618	12 Pt. Deep Socket	9/16"	9032	Soft Fac
2492	Ratchet, 5-1/4"		4620	12 Pt. Deep Socket	5/8"	9040	Ball Peer
4112	12 Pt. Standard Socket	3/8"	4622	12 Pt. Deep Socket	11/16"	9042	Ball Peer
4114	12 Pt. Standard Socket	7/16"	4624	12 Pt. Deep Socket	3/4"	9045	Ball Peer
4116	12 Pt. Standard Socket	1/2"	4626	12 Pt. Deep Socket	13/16"	90404B	Deep Thr
4118	12 Pt. Standard Socket	9/16"	4628	12 Pt. Deep Socket	7/8"		4", 2 each
120	12 Pt. Standard Socket	5/8"	4630	12 Pt. Deep Socket	15/16"	9101	Phillips S
4122	12 Pt. Standard Socket	11/16"	4632	12 Pt. Deep Socket	1"	9104	Phillips S
124	12 Pt. Standard Socket	3/4"	4634	12 Pt. Deep Socket	1-1/16"	9105	Phillips S
4126	12 Pt. Standard Socket	13/16"	4636	12 Pt. Deep Socket	1-1/8"	9106	Phillips S
4128	12 Pt. Standard Socket	7/8"	4638	12 Pt. Deep Socket	1-3/16"	9109	Phillips S
1130	12 Pt. Standard Socket	15/16"	4640	12 Pt. Deep Socket	1-1/4"	9113	Cabinet 1
132	12 Pt. Standard Socket	1"	4642	12 Pt. Deep Socket	1-5/16"	9162	Cabinet 1
4134	12 Pt. Standard Socket	1-1/16"	4644	12 Pt. Deep Socket	1-3/8"	9115	Cabinet 1
136	12 Pt. Standard Socket	1-1/8"	4646	12 Pt. Deep Socket	1-7/16"	9116	Cabinet 1
138	12 Pt. Standard Socket	1-3/16"	4648	12 Pt. Deep Socket	1-1/2"	9117	Cabinet 1
L40	12 Pt. Standard Socket	1-1/4"	3/4" DRIV	VE SOCKETS & ATTACHMENTS		9122	Round St
142	12 Pt. Standard Socket	1-5/16"	6124	12 Pt. Standard Socket	3/4"	9123	Round SI
144	12 Pt. Standard Socket	1-3/8"	6126	12 Pt. Standard Socket	13/16"	9124	Round St
146	12 Pt. Standard Socket	1-7/16"	6128	12 Pt. Standard Socket	7/8"	9125	Round SI
148	12 Pt. Standard Socket	1-1/2"	6130	12 Pt. Standard Socket	15/16"	9126	Round St
08	Hex Bit Socket	1/4"	6132	12 Pt. Standard Socket	1"	9132	Square S
LO	Hex Bit Socket	5/16"	6134	12 Pt. Standard Socket	1-1/16"	9134	Square S
12	Hex Bit Socket	3/8"	6136	12 Pt. Standard Socket	1-1/8"	9135	Square S
14	Hex Bit Socket	7/16"	6138	12 Pt. Standard Socket	1-3/16"	9136	Square S
3	Hex Bit Socket	1/2"	6140	12 Pt. Standard Socket	1-1/4"	9137	Square S
8	Hex Bit Socket	9/16"	6142	12 Pt. Standard Socket	1-5/16"	9181	Two-in-C
20	Hex Bit Socket	5/8"	6144	12 Pt. Standard Socket	1-3/8"		#1 Phillip
2	8 Pt. Standard Socket	3/8"	6146	12 Pt. Standard Socket	1-7/16"	9184	Offset So
4	8 Pt. Standard Socket	7/16"	6148	12 Pt. Standard Socket	1-1/2"	9220	Hollow SI
16	8 Pt. Standard Socket	1/2"	6150	12 Pt. Standard Socket	1-9/16"	9221	Hollow SI
18	8 Pt. Standard Socket	9/16"	6152	12 Pt. Standard Socket	1-5/8"	9222	Hollow SI
20	8 Pt. Standard Socket	5/8"				9223	Hollow SI
22	8 Pt. Standard Socket	11/16"	6154	12 Pt. Standard Socket	1-11/16"	9224	Hollow SI
24	8 Pt. Standard Socket	3/4"	6156	12 Pt. Standard Socket	1-3/4"	9225	Hollow SI
24 26	8 Pt. Standard Socket	13/16"	6158	12 Pt. Standard Socket	1-13/16"	9226	Hollow SI
			6160	12 Pt. Standard Socket	1-7/8"	9227	Hollow SI
28	8 Pt. Standard Socket	7/8"	6164	12 Pt. Standard Socket	2"	9228	Hollow SI
30	8 Pt. Standard Socket	15/16"	6166	12 Pt. Standard Socket	2-1/16"	9229	Hollow SI
32	8 Pt. Standard Socket		6168	12 Pt. Standard Socket	2-1/8"	9250	E-6 Torx
34	8 Pt. Standard Socket	1-1/16"	6170	12 Pt. Standard Socket	2-3/16"	9251	E-7 Torx®
336	8 Pt. Standard Socket	1-1/8"	6172	12 Pt. Standard Socket	2-1/4"	9252	E-8 Torx
840	8 Pt. Standard Socket	1-1/4"	6176	12 Pt. Standard Socket	2-3/8"	9255	E-10 Tor:
402	2" Extension		6400	Ratchet		9256	E-12 Torx
405	5" Extension		6403	3-1/2" Extension		9257	E-14 Torx
410	10" Extension		6408	8" Extension		9258	E-16 Torx
420	20" Extension		6416	16" Extension		9271	Torx® T-8
425	Ratchet—Long Handle		6435	Flex Handle		9272	Torx® T-1
1426	Ratchet		6443	Sliding T		9273	Torx® T-1
1435	Flex Handle		6475	Universal		9274	Torx® T-2
1443	Sliding T		6900	Impact Adaptor, 3/4" F x 1/2" M	1	9275	Torx® T-2
445L	Speeder		6901	Impact Adaptor, 3/4" F x 1" M		9276	Torx® T-2
453	Adaptor, 1/2" F x 3/8" M		SERVICE	TOOLS			
75	Universal		E787	Miniature Combination Wrench	n Set, 10 Pieces	9277	Torx® T-3
3	Micro-Adjustable Torque Wren	ch, 30-250 Ft. Lbs.	E9020	Stud Remover		9280	1/4" Hex 6mm Rib



WRIGHT 😡





T OR OT PROTECT SHOCK

MEGA FRACTIONAL MASTER SET-1/4", 3/8", 1/2" & 3/4" DRIVES SET NUMBER 102 CONTINUED



PART	
NUMBER	DESCRIPTION SIZE
9283	Torx® T-40, 5/16" Hex x 1-1/8" Long
9284	Torx® T-45, 5/16" Hex x 1-1/8" Long
9285	Torx® T-47, 5/16" Hex x 1-1/8" Long
9286	Torx® T-50, 5/16" Hex x 1-1/8" Long
9290	5/16" Hex x 3/8" Sq. Dr. Bit Holder
9424	Ratchet Box Wrench, 12 Pt. Offset Rev., 1/4" x 5/16"
9425	Ratchet Box Wrench, 12 Pt. Offset Rev., 3/8" x 7/16"
9426	Ratchet Box Wrench, 12 Pt. Offset Rev., 1/2" x 9/16"
9427	Ratchet Box Wrench, 12 Pt. Offset Rev., 5/8" x 11/16"
9428	Ratchet Box Wrench, 12 Pt. Offset Rev., 3/4" x 7/8"
9471	Stripper/Crimper/Cutter 10-20 AWG
9488	Flexible Scraper Blade, 1-1/4"
9507	Tape Measure, 3/4" × 16'
9521	Carbon Steel Blades—10 Pieces
9523	Hacksaw
9526	Utility Knife
9530	Feeler Gauge
9535	Magnetic Pick-up Tool
9575	Pinch Bar, 1/2" x 4"
9577	Pinch Bar, 3/4" x 20"
	Spanner Wrench, Adj. Hook, Black 3/4" to 2", 1/8" Hook
9630	
9632	Spanner Wrench, Adj. Hook, Black 2" to 4-3/4", 3/16" Hook
9666	Master Punch & Chisel Kit—24 Pieces
9685	Punch & Chisel Holder
9702	Rectangular Inspection Mirror, 2-1/8" x 3-1/2", 11-1/2" x 15-1/2" Long
9AC08	Adjustable Wrench, 8"
9AC10	Adjustable Wrench, 10"
9AC12	Adjustable Wrench, 12"
9AC15	Adjustable Wrench, 15"
9C317	Long Nose Pliers w/Side Cutter, 7-1/2"
9C318	Ling Nose Pliers w/Side Cutter, 8"
9C326	Long Nose Pliers w/Side Cutter, 6"
9C388	Bent Long Nose Plier w/Cutter 8"
9C357	Pliers, End Cutting
9C386	Long Nose Pliers, Curved w/Serrated Jaws, 6"
9C424	Tonque and Groove Pliers, 4-1/2"
9C430	Tonque and Groove Pliers, 10"
9C440	Tonque and Groove Pliers, 12"
9C447	Cutting Pliers, Curved Diagonal, Box Joint, 7-3/4"
9C460	Tongue and Groove Pliers, 16"
90718	Duck Bill Needle Nose, 7"
9695202	Screw Extractor Set—5 Pieces
9H1234 9M424	Retaining Ring Pliers w/Replaceable Tips
	Rolling Head Pry Bar (Lady Slipper), 7/16" x 12"
9M426	Rolling Head Pry Bar (Lady Slipper), 9/16" × 16"
9V10WR	Curved Jaw Locking Pliers, w/Wire Cutter, 10"
9V20R	Locking Chain Clamp RIDGID Pipe Wrench, 11"
9P6716S	Aviation Snips, Cuts Straight, Yellow, 10"
9V6LN	Long Nose Locking Pliers, w/Wire Cutter, 6"
9V7R	Straight Jaw Locking Pliers
9E10113	Fractional L-Key Set, Short Arm in Tool Holder—13 Piece
	Dominator Carbon Scraper, 1-1/2"







MEGA MASTER SET

MEGA FRACTIONAL & METRIC MASTER SET-1/4", 3/8", 1/2" & 3/4" DRIVES

SET NUMBER 107

WRIGHTTOOL.COM

556 Pieces. See Page 15 for photograph.

PART NUMBER	DESCRIPTION	SIZE
FLAT WREN	CHES	
10-10mm	3/8" Drive Metric Crowfoot Wrench	10mm
10-11mm	3/8" Drive Metric Crowfoot Wrench	11mm
10-12mm	3/8" Drive Metric Crowfoot Wrench	12mm
10-13mm	3/8" Drive Metric Crowfoot Wrench	13mm
10-14mm	3/8" Drive Metric Crowfoot Wrench	14mm
10-15mm	3/8" Drive Metric Crowfoot Wrench	15mm
10-16mm	3/8" Drive Metric Crowfoot Wrench	16mm
10-17mm	3/8" Drive Metric Crowfoot Wrench	17mm
M10-18mm	3/8" Drive Metric Crowfoot Wrench	18mm
10-19mm	3/8" Drive Metric Crowfoot Wrench	19mm
1012	3/8" Drive Crowfoot Wrench	3/8"
E1014	3/8" Drive Crowfoot Wrench	7/16"
1016	3/8" Drive Crowfoot Wrench	1/2"
E1018	3/8" Drive Crowfoot Wrench	9/16"
1020	3/8" Drive Crowfoot Wrench	5/8"
1022	3/8" Drive Crowfoot Wrench	11/16"
E1024	3/8" Drive Crowfoot Wrench	3/4"
1026	3/8" Drive Crowfoot Wrench	13/16"
1028	3/8" Drive Crowfoot Wrench	7/8"
1040	Combination Open End Flare Nut Wrench	3/8"
1042	Combination Open End Flare Nut Wrench	7/16"
1044	Combination Open End Flare Nut Wrench	1/2"
1046	Combination Open End Flare Nut Wrench	9/16"
1048	Combination Open End Flare Nut Wrench	5/8"
1050	Combination Open End Flare Nut Wrench	11/16"
1052	Combination Open End Flare Nut Wrench	3/4"
11-07mm	Metric Combination Wrench, 12 Pt.	7mm
11-07mm	Metric Combination Wrench, 12 Pt.	8mm
11-09mm	Metric Combination Wrench, 12 Pt.	9mm
11-10mm		10mm
11-11mm	Metric Combination Wrench, 12 Pt.	11mm
11-12mm	Metric Combination Wrench, 12 Pt.	12mm
11-13mm	Metric Combination Wrench, 12 Pt.	13mm
11-14mm	Metric Combination Wrench, 12 Pt.	14mm
11-15mm	Metric Combination Wrench, 12 Pt.	15mm
11-16mm	Metric Combination Wrench, 12 Pt.	16mm
11-17mm	Metric Combination Wrench, 12 Pt.	17mm
11-18mm	Metric Combination Wrench, 12 Pt.	18mm
11-19mm	Metric Combination Wrench, 12 Pt.	19mm
11-20mm	Metric Combination Wrench, 12 Pt.	20mm
11-21mm	Metric Combination Wrench, 12 Pt.	21mm
11-22mm	Metric Combination Wrench, 12 Pt.	22mm
11-23mm	Metric Combination Wrench, 12 Pt.	23mm
11-24mm	Metric Combination Wrench, 12 Pt.	24mm

PART NUMBER	DESCRIPTION	SIZE
1110	Combination Wrench, 12 Pt.	5/16"
1112	Combination Wrench, 12 Pt.	3/8"
1114	Combination Wrench, 12 Pt.	7/16"
1116	Combination Wrench, 12 Pt.	1/2"
1118	Combination Wrench, 12 Pt.	9/16"
1120	Combination Wrench, 12 Pt.	5/8"
1122	Combination Wrench, 12 Pt.	11/16"
1124	Combination Wrench, 12 Pt.	3/4"
1126	Combination Wrench, 12 Pt.	13/16"
1128	Combination Wrench, 12 Pt.	7/8"
1130	Combination Wrench, 12 Pt.	15/16"
1132	Combination Wrench, 12 Pt.	1"
1134	Combination Wrench, 12 Pt.	1-1/16"
1136	Combination Wrench, 12 Pt.	1-1/8"
1140	Combination Wrench, 12 Pt.	1-1/4"
1142	Combination Wrench, 12 Pt.	1-5/16"
1144	Combination Wrench, 12 Pt.	1-3/8"
1146	Combination Wrench, 12 Pt.	1-7/16"
1148	Combination Wrench, 12 Pt.	1-1/2"
13-0607mm	Full Polish Metric Open End Wrench	6mm x 7mm
13-0809mm	Full Polish Metric Open End Wrench	8mm x 9mm
13-1011mm	Full Polish Metric Open End Wrench	10mm x11mm
13-1213mm	Full Polish Metric Open End Wrench	12mm x13mm
13-1415mm	Full Polish Metric Open End Wrench	14mm x 15mm
13-1617mm	Full Polish Metric Open End Wrench	16mm x 17mm
13-1819mm	Full Polish Metric Open End Wrench	18mm x 19mm
13-2022mm	Full Polish Metric Open End Wrench	20mm x 22mm
13-2123mm	Full Polish Metric Open End Wrench	21mm x 23mm
13-2426mm	Full Polish Metric Open End Wrench	24mm x 26mm
1310	Open End Wrench	1/4" ×5/16"
1312	Open End Wrench	3/8" x 5/16"
1316	Open End Wrench	7/16" ×1/2"
1318	Open End Wrench	1/2" x 9/16"
1320	Open End Wrench	9/16" x 5/8"
1324	Open End Wrench	5/8" x 3/4"
1325	Open End Wrench	11/16" x 3/4"
1329	Open End Wrench	13/16" x 7/8"
1332	Open End Wrench	15/16" ×1"
1336	Open End Wrench	1-1/16" ×1-1/8"
16-11mm	Metric Flare Nut Wrench, 6 Pt.	9mm x11mm
16-12mm	Metric Flare Nut Wrench, 6 Pt.	10mm x 12mm
16-14mm	Metric Flare Nut Wrench, 6 Pt.	13mm x 14mm
16-17mm	Metric Flare Nut Wrench, 6 Pt.	15mm x 17mm

NUMBER	DESCRIPTION	SIZE
16-21mm	Metric Flare Nut Wrench, 6 Pt.	19mm x 21mm
1642	Ratcheting Flare Nut Wrench	3/8"
1644	Ratcheting Flare Nut Wrench	7/16"
1646	Ratcheting Flare Nut Wrench	1/2"
1648	Ratcheting Flare Nut Wrench	9/16"
1650	Ratcheting Flare Nut Wrench	5/8"
1652	Ratcheting Flare Nut Wrench	11/16"
1654	Ratcheting Flare Nut Wrench	3/4"
51012	12 Pt. Box Wrench—Modified Offset	5/16" x 3/8"
51416	12 Pt. Box Wrench—Modified Offset	7/16" ×1/2"
51820	12 Pt. Box Wrench—Modified Offset	9/16" x 5/8"
52224	12 Pt. Box Wrench—Modified Offset	11/16" x 3/4"
52628	12 Pt. Box Wrench—Modified Offset	13/16" x 7/8"
53032	12 Pt. Box Wrench—Modified Offset	15/16" ×1"
53436	12 Pt. Box Wrench—Modified Offset	1-1/16" ×1-1/8"
50810mm	Metric 12 Pt. Box Wrench—Modified Offset	8mm x 10mm
51011mm	Metric 12 Pt. Box Wrench—Modified Offset	10mm x 11mm
51213mm	Metric 12 Pt. Box Wrench—Modified Offset	12mm x 13mm
51415mm	Metric 12 Pt. Box Wrench—Modified Offset	14mm x 15mm
51618mm	Metric 12 Pt. Box Wrench—Modified Offset	16mm x 18mm
51719mm	Metric 12 Pt. Box Wrench—Modified Offset	17mm x 19mm
I/4" DRIVE \$	SOCKETS & ATTACHMENTS	
20-04mm	6 Pt. Standard Metric Socket	4mm
	6 Pt. Standard Metric Socket	
20-05mm		5mm
20-05mm 20-05.5mm	6 Pt. Standard Metric Socket	5mm 5.5mm
20-05.5mm	6 Pt. Standard Metric Socket	5.5mm
20-05.5mm 20-06mm	6 Pt. Standard Metric Socket 6 Pt. Standard Metric Socket	5.5mm 6mm
20-05.5mm 20-06mm 20-07mm	6 Pt. Standard Metric Socket 6 Pt. Standard Metric Socket 6 Pt. Standard Metric Socket	5.5mm 6mm 7mm
20-05.5mm 20-06mm 20-07mm 20-08mm	6 Pt. Standard Metric Socket 6 Pt. Standard Metric Socket 6 Pt. Standard Metric Socket 6 Pt. Standard Metric Socket	5.5mm 6mm 7mm 8mm
20-05.5mm 20-06mm 20-07mm 20-08mm 20-08mm	6 Pt. Standard Metric Socket 6 Pt. Standard Metric Socket 6 Pt. Standard Metric Socket 6 Pt. Standard Metric Socket 6 Pt. Standard Metric Socket	5.5mm 6mm 7mm 8mm 9mm
20-05.5mm 20-06mm 20-07mm 20-08mm 20-08mm 20-09mm 20-10mm	6 Pt. Standard Metric Socket 6 Pt. Standard Metric Socket	5.5mm 6mm 7mm 8mm 9mm 10mm
20-05.5mm 20-06mm 20-07mm 20-08mm 20-09mm 20-09mm 20-10mm 20-11mm	6 Pt. Standard Metric Socket 6 Pt. Standard Metric Socket	5.5mm 6mm 7mm 8mm 9mm 10mm 11mm
20-05.5mm 20-06mm 20-07mm 20-08mm 20-09mm 20-09mm 20-10mm 20-11mm 20-12mm	6 Pt. Standard Metric Socket 6 Pt. Standard Metric Socket	5.5mm 6mm 7mm 8mm 9mm 10mm 11mm 12mm
20-05.5mm 20-06mm 20-07mm 20-08mm 20-09mm 20-09mm 20-10mm 20-11mm 20-12mm 20-12mm	6 Pt. Standard Metric Socket 6 Pt. Standard Metric Socket	5.5mm 6mm 7mm 8mm 9mm 10mm 11mm 12mm 13mm 14mm
20-05.5mm 20-06mm 20-07mm 20-08mm 20-09mm 20-09mm 20-10mm 20-11mm 20-12mm 20-13mm 20-13mm	6 Pt. Standard Metric Socket 6 Pt. Standard Metric Socket	5.5mm 6mm 7mm 8mm 9mm 10mm 11mm 12mm 13mm 14mm 3/16°
20-05.5mm 20-06mm 20-06mm 20-07mm 20-08mm 20-09mm 20-10mm 20-10mm 20-11mm 20-12mm 20-13mm 20-14mm 2006 2007	6 Pt. Standard Metric Socket 6 Pt. Standard Socket	5.5mm 6mm 7mm 8mm 9mm 10mm 11mm 12mm 13mm 14mm 3/16" 7/32"
20-05.5mm 20-06mm 20-06mm 20-07mm 20-08mm 20-09mm 20-10mm 20-11mm 20-12mm 20-12mm 20-13mm 20-14mm 2006 2007 2008	6 Pt. Standard Metric Socket 6 Pt. Standard Socket	5.5mm 6mm 7mm 8mm 10mm 11mm 12mm 13mm 14mm 3/16° 7/32° 1/4°
20-05.5mm 20-06mm 20-06mm 20-07mm 20-09mm 20-09mm 20-10mm 20-11mm 20-12mm 20-12mm 20-13mm 20-14mm 2006 2007 2008 2009	6 Pt. Standard Metric Socket 6 Pt. Standard Socket	5.5mm 6mm 7mm 8mm 9mm 10mm 11mm 12mm 13mm 14mm 3/16° 7/32° 1/4° 9/32°
20-05.5mm 20-05.5mm 20-05mm 20-07mm 20-09mm 20-09mm 20-10mm 20-11mm 20-11mm 20-11mm 20-11mm 20-11mm 20-11mm 20-12mm 20	6 Pt. Standard Metric Socket 6 Pt. Standard Socket	5.5mm 6mm 7mm 8mm 9mm 10mm 11mm 12mm 13mm 14mm 3/16" 7/32" 1/4" 9/32" 5/16"
20-05.5mm 20-05.5mm 20-05mm 20-07mm 20-09mm 20-09mm 20-10mm 20-11mm 20-11mm 20-11mm 20-11mm 20-11mm 2006 2007 2008 2009 2010 2011	6 Pt. Standard Metric Socket 6 Pt. Standard Socket	5.5mm 6mm 7mm 8mm 10mm 11mm 12mm 12mm 13mm 14mm 3/16° 7/32° 1/4° 9/32° 5/16°
20-05.5mm 20-05.5mm 20-05mm 20-07mm 20-09mm 20-09mm 20-10mm 20-11mm 20-12mm 20-12mm 20-13mm 20-14mm 2006 2007 2008 2009 2010 2011 2012	6 Pt. Standard Metric Socket 6 Pt. Standard Socket	5.5mm 6mm 7mm 8mm 10mm 11mm 12mm 13mm 14mm 3/16" 7/32" 1/4" 9/32" 5/16" 1/32" 3/8"
20-05.5mm 20-05.5mm 20-05mm 20-07mm 20-07mm 20-09mm 20-10mm 20-11mm 20-11mm 20-13mm 20-14mm 2006 2007 2008 2009 2010 2011 2012 2014	6 Pt. Standard Metric Socket 6 Pt. Standard Socket	5.5mm 6mm 7mm 8mm 10mm 11mm 12mm 12mm 13mm 14mm 3/16" 7/32" 1/4" 9/32" 5/16" 1/32" 3/8" 7/16"
20-05.5mm 20-05.5mm 20-05mm 20-07mm 20-07mm 20-09mm 20-10mm 20-11mm 200-11mm 200-13mm 200-14mm 2006 2007 2008 2009 2010 2010 2011 2012 2014 2016	6 Pt. Standard Metric Socket 6 Pt. Standard Socket	5.5mm 6mm 7mm 8mm 10mm 11mm 12mm 13mm 14mm 3/16" 7/32" 1/4" 9/32" 5/16" 11/32" 3/8" 7/16"
20-05.5mm 20-05.5mm 20-05mm 20-07mm 20-07mm 20-09mm 20-10mm 20-11mm 200-11mm 200-13mm 20-14mm 2006 2007 2008 2009 2010 2010 2011 2012 2014 2014 2016 2018	6 Pt. Standard Metric Socket 6 Pt. Standard Socket	5.5mm 6mm 7mm 8mm 10mm 11mm 12mm 13mm 14mm 3/16" 7/32" 1/4" 9/32" 5/16" 11/32" 3/8" 7/16" 1/2" 9/16"
20-05.5mm 20-05.5mm 20-05mm 20-05mm 20-07mm 20-07mm 20-09mm 20-10mm 20-11mm 200-12mm 20-13mm 2	6 Pt. Standard Metric Socket 6 Pt. Standard Socket 12 Pt. Standard Socket Hex Bit Socket	5.5mm 6mm 7mm 8mm 10mm 11mm 12mm 13mm 14mm 3/16" 7/32" 5/16" 1/4" 9/32" 5/16" 11/32" 3/8" 7/16" 1/2" 9/16"
20-05.5mm 20-05.5mm 20-05mm 20-05mm 20-07mm 20-07mm 20-10mm 20-11mm 200-11mm 200-11mm 200-13mm 200-13mm 20-13m	6 Pt. Standard Metric Socket 6 Pt. Standard Socket 12 Pt. Standard Socket Hex Bit Socket Hex Bit Socket	5.5mm 6mm 7mm 8mm 10mm 11mm 12mm 13mm 14mm 3/16" 7/32" 1/4" 9/32" 5/16" 11/32" 3/8" 7/16" 1/2" 9/16" 1/2"
20-05.5mm 20-05.5mm 20-05mm 20-05mm 20-07mm 20-07mm 20-09mm 20-10mm 20-11mm 200-12mm 20-13mm 2	6 Pt. Standard Metric Socket 6 Pt. Standard Socket 12 Pt. Standard Socket Hex Bit Socket	5.5mm 6mm 7mm 8mm 10mm 11mm 12mm 13mm 14mm 3/16" 7/32" 5/16" 1/4" 9/32" 5/16" 11/32" 3/8" 7/16" 1/2" 9/16"











MEGA FRACTIONAL & METRIC MASTER SET-1/4", 3/8", 1/2" & 3/4" DRIVES SET NUMBER 107 CONTINUED

(U)



NUMBER	DESCRIPTION	SIZE	PART	DESCRIPTION
2207	Hex Bit Socket	9/64"	31-17mm	12 Pt. Standard Metric Socket
208	Hex Bit Socket	5/32"	31-18mm	12 Pt. Standard Metric Socket
210	Hex Bit Socket	3/16"	31-19mm	12 Pt. Standard Metric Socket
212	Hex Bit Socket	7/32"	3108	12 Pt. Standard Socket
2214	Hex Bit Socket	1/4"	3110	12 Pt. Standard Socket
2218	Hex Bit Socket	5/16"	3112	12 Pt. Standard Socket
2260	Standard Screwdriver Socket	3/16"	3114	12 Pt. Standard Socket
	with Bit (9204) Standard Screwdriver Socket		3116	12 Pt. Standard Socket
261	with Bit (9205)	1/4"	3118	12 Pt. Standard Socket
263	Standard Screwdriver Socket with Bit	23/64"	3120	12 Pt. Standard Socket
265	Phillips Screwdriver Socket with Bit (9200)	#1	3122	12 Pt. Standard Socket
267	Phillips Screwdriver Socket with Bit (9201)	#2	3124	12 Pt. Standard Socket
2308	8 Pt. Standard Socket	1/4"	3126	12 Pt. Standard Socket
2310	8 Pt. Standard Socket	5/16"	3128	12 Pt. Standard Socket
2312	8 Pt. Standard Socket	3/8"	3130	12 Pt. Standard Socket
2402	2" Extension		3132	12 Pt. Standard Socket
2404	4" Extension		32-04mm	Metric Hex Bit Socket
2406	6" Extension		32-05mm	Metric Hex Bit Socket
2435	Flex Handle		32-06mm	Metric Hex Bit Socket
2442	Spinner w/female end		32-07mm	Metric Hex Bit Socket
2445L	Speed Handle		32-08mm	Metric Hex Bit Socket
			32-10mm	Metric Hex Bit Socket
2475	Universal Joint		3204	Hex Bit Socket
2492	Ratchet, 5-1/4"		3204	Hex Bit Socket
25-04mm	6 Pt. Deep Metric Socket	4mm	3205	
25-05mm	6 Pt. Deep Metric Socket	5mm		Hex Bit Socket
25-06mm	6 Pt. Deep Metric Socket	6mm	3207	Hex Bit Socket
25-07mm	6 Pt. Deep Metric Socket	7mm	3208	Hex Bit Socket
25-08mm	6 Pt. Deep Metric Socket	8mm	3210	Hex Bit Socket
25-09mm	6 Pt. Deep Metric Socket	9mm	3212	Hex Bit Socket
25-10mm	6 Pt. Deep Metric Socket	10mm	3260	Standard Screwdriver Socket with Bi
25-11mm	6 Pt. Deep Metric Socket	11mm	3266	Phillips Screwdriver Socket with Bit
25-12mm	6 Pt. Deep Metric Socket	12mm	3267	Phillips Screwdriver Socket with Bit
25-13mm	6 Pt. Deep Metric Socket	13mm	3268	Phillips Screwdriver Socket with Bit
2506	6 Pt. Deep Socket	3/16"	3308	8 Pt. Standard Socket
2507	6 Pt. Deep Socket	7/32"	3310	8 Pt. Standard Socket
2508	6 Pt. Deep Socket	1/4"	3312	8 Pt. Standard Socket
2509	6 Pt. Deep Socket	9/32"	3314	8 Pt. Standard Socket
2510	6 Pt. Deep Socket	5/16"	3316	8 Pt. Standard Socket
2511	6 Pt. Deep Socket	11/32"	3403	3" Extension
2512	6 Pt. Deep Socket	3/8"	3405	5" Extension
2514	6 Pt. Deep Socket	7/16"	3408	8" Extension
			3410	3" Wobble Extension
2516	6 Pt. Deep Socket	1/2"	3411	6" Wobble Extension
2618	12 Pt. Deep Socket	9/16"	3412	12" Extension
2708 2710	12 Pt. Standard Universal Socket 12 Pt. Standard Universal Socket	1/4" 5/16"	3426	Ratchet, 7" Knurled Grip
2710	12 Pt. Standard Universal Socket	3/8"	3427	Flex Head Ratchet, 9-11/16" Knurled
2714	12 Pt. Standard Universal Socket	7/16"	3435	Flex Handle
	SOCKETS & ATTACHMENTS	.,	3443	Sliding T
31-08mm	12 Pt. Standard Metric Socket	8mm	3445L	Speeder, 14-1/2"
31-09mm	12 Pt. Standard Metric Socket	9mm	3475	Universal
31-10mm	12 Pt. Standard Metric Socket	10mm	35-16mm	6 Pt. Deep Metric Socket
31-11mm	12 Pt. Standard Metric Socket	11mm	35-18mm	6 Pt. Deep Metric Socket
31-12mm	12 Pt. Standard Metric Socket	12mm	3508	6 Pt. Deep Socket
31-13mm	12 Pt. Standard Metric Socket	13mm	3510	6 Pt. Deep Socket
31-13mm 31-14mm	12 Pt. Standard Metric Socket	13mm 14mm	36-10mm	12 Pt. Deep Metric Socket
	12 Pt. Standard Metric Socket	15mm	36-11mm	12 Pt. Deep Metric Socket
11-15mm				

NUMBER	DESCRIPTION	SIZE
36-13mm	12 Pt. Deep Metric Socket	13mm
36-14mm	12 Pt. Deep Metric Socket	14mm
36-15mm	12 Pt. Deep Metric Socket	15mm
36-17mm	12 Pt. Deep Metric Socket	17mm
36-19mm	12 Pt. Deep Metric Socket	19mm
3612	12 Pt. Deep Socket	3/8"
3614	12 Pt. Deep Socket	7/16"
3616	12 Pt. Deep Socket	1/2"
3618	12 Pt. Deep Socket	9/16"
3620	12 Pt. Deep Socket	5/8"
3622	12 Pt. Deep Socket	11/16"
3624	12 Pt. Deep Socket	3/4"
3626	12 Pt. Deep Socket	13/16"
3628	12 Pt. Deep Socket	7/8"
3630	12 Pt. Deep Socket	15/16"
3632	12 Pt. Deep Socket	1"
3712	12 Pt. Flex Socket	3/8"
3714 3716	12 Pt. Flex Socket 12 Pt. Flex Socket	7/16"
	12 Pt. Flex Socket	
3718	12 Pt. Flex Socket	9/16"
3720 3722	12 Pt. Flex Socket	5/8"
	12 Pt. Flex Socket	11/16"
3724	SOCKETS & ATTACHMENTS	3/4"
41-10mm	12 Pt. Standard Metric Socket	10mm
41-11mm	12 Pt. Standard Metric Socket	11mm
41-12mm	12 Pt. Standard Metric Socket	12mm
41-13mm	12 Pt. Standard Metric Socket	13mm
41-14mm	12 Pt. Standard Metric Socket	14mm
41-15mm	12 Pt. Standard Metric Socket	15mm
41-16mm	12 Pt. Standard Metric Socket	16mm
41-17mm	12 Pt. Standard Metric Socket	17mm
41-18mm	12 Pt. Standard Metric Socket	18mm
41-19mm	12 Pt. Standard Metric Socket	19mm
41-20mm	12 Pt. Standard Metric Socket	20mm
41-21mm	12 Pt. Standard Metric Socket	21mm
41-22mm	12 Pt. Standard Metric Socket	22mm
41-23mm	12 Pt. Standard Metric Socket	23mm
41-24mm	12 Pt. Standard Metric Socket	24mm
41-26mm	12 Pt. Standard Metric Socket	26mm
4112	12 Pt. Standard Socket	3/8"
4114	12 Pt. Standard Socket	7/16"
4116	12 Pt. Standard Socket	1/2"
4118	12 Pt. Standard Socket	9/16"
4119	12 Pt. Standard Socket	19/32"
4120	12 Pt. Standard Socket	5/8"
4122	12 Pt. Standard Socket	11/16"
4124	12 Pt. Standard Socket	3/4"
4125	12 Pt. Standard Socket	25/32"
4126	12 Pt. Standard Socket	13/16"
4128	12 Pt. Standard Socket	7/8"
4129	12 Pt. Standard Socket	29/32"
4130	12 Pt. Standard Socket	15/16"
4132	12 Pt. Standard Socket	1"
4134	12 Pt. Standard Socket	1-1/16"
4136	12 Pt. Standard Socket	1-1/8"









MEGA FRACTIONAL & METRIC MASTER SET-1/4", 3/8", 1/2" & 3/4" DRIVES **SET NUMBER 107 CONTINUED**



CONTENTS OF MASTER SETS

IUMBER	DESCRIPTION	SIZE
140	12 Pt. Standard Socket	1-1/4"
142	12 Pt. Standard Socket	1-5/16
144	12 Pt. Standard Socket	1-3/8"
146	12 Pt. Standard Socket	1-7/16"
148	12 Pt. Standard Socket	1-1/2"
2-12mm	Hex Bit Socket	12mm
2-14mm	Hex Bit Socket	14mm
2-17mm	Hex Bit Socket	17mm
208	Hex Bit Socket	1/4"
210	Hex Bit Socket	5/16"
212	Hex Bit Socket	3/8"
214	Hex Bit Socket	7/16"
216	Hex Bit Socket	1/2"
218	Hex Bit Socket	9/16"
220	Hex Bit Socket	5/8"
312	8 Pt. Standard Socket	3/8"
314	8 Pt. Standard Socket	7/16"
316	8 Pt. Standard Socket	1/2"
318	8 Pt. Standard Socket	9/16"
320	8 Pt. Standard Socket	5/10
322	8 Pt. Standard Socket	
		11/16"
324	8 Pt. Standard Socket	3/4"
328	8 Pt. Standard Socket	7/8"
332	8 Pt. Standard Socket	1"
402	2" Extension	
405	5" Extension	
410	10" Extension	
425	Ratchet—Long Handle	
426	Ratchet, 10-1/2" Knurled Grip	
427	Flex Head Ratchet	
435	Flex Handle	
443	Sliding T	
445	Speeder	
475	Universal	
478	Micro-Adjustable Torque Wrench, 30	0-250 Ft. Lbs.
6-16mm	12 Pt. Deep Metric Socket	16mm
6-17mm	12 Pt. Deep Metric Socket	17mm
6 -18 mm	12 Pt. Deep Metric Socket	18mm
6-19mm	12 Pt. Deep Metric Socket	19mm
6-20mm	12 Pt. Deep Metric Socket	20mm
6-21mm	12 Pt. Deep Metric Socket	21mm
6-22mm	12 Pt. Deep Metric Socket	22mm
6-24mm	12 Pt. Deep Metric Socket	24mm
6-25mm	12 Pt. Deep Metric Socket	25mm
6-26mm	12 Pt. Deep Metric Socket	26mm
616	12 Pt. Deep Socket	1/2"
618	12 Pt. Deep Socket	9/16"
620	12 Pt. Deep Socket	5/8"
622	12 Pt. Deep Socket	11/16"
624	12 Pt. Deep Socket	3/4"
626	12 Pt. Deep Socket	13/16"
628	12 Pt. Deep Socket	7/8"
630		
	12 Pt. Deep Socket	15/16"
632	12 Pt. Deep Socket	1"
634	12 Pt. Deep Socket	1-1/16
536	12 Pt. Deep Socket	1-1/8"

NUMBER	DESCRIPTION	SIZE
3/4" DRIVE	SOCKETS & ATTACHMENTS	
6128	12 Pt. Standard Socket	7/8"
6130	12 Pt. Standard Socket	15/16"
6132	12 Pt. Standard Socket	1"
6134	12 Pt. Standard Socket	1-1/16"
6136	12 Pt. Standard Socket	1-1/8"
6138	12 Pt. Standard Socket	1-3/16"
6140	12 Pt. Standard Socket	1-1/4"
6142	12 Pt. Standard Socket	1-5/16"
6144	12 Pt. Standard Socket	1-3/8"
6146	12 Pt. Standard Socket	1-7/16"
6148	12 Pt. Standard Socket	1-1/2"
6150	12 Pt. Standard Socket	1-9/16"
6152	12 Pt. Standard Socket	1-5/8"
6154	12 Pt. Standard Socket	1-11/16
6156	12 Pt. Standard Socket	1-11/10
6158	12 Pt. Standard Socket	
		1-13/16
6160	12 Pt. Standard Socket	1-7/8"
6164	12 Pt. Standard Socket	2"
5168	12 Pt. Standard Socket	2-1/8"
6170	12 Pt. Standard Socket	2-3/16"
6172	12 Pt. Standard Socket	2-1/4"
6176	12 Pt. Standard Socket	2-3/8"
6400	Ratchet	
6403	3-1/2" Extension	
6408	8" Extension	
6416	16" Extension	
6435	Flex Handle	
6443	Sliding T	
6475	Universal	
SERVICE TO	JOLS	
E787	Miniature Combination Wrench Set, 1	O Pieces
M788	Miniature Metric Combination Wrench	n Set, 10 Pieces
90404B	Deep Throat Forged Steel C-Clamp, Bl Oxide, 4", 2 each	lack
9055	Rubber Mallet, 2-5/8" Head Dia. x 16-3	3/4" Length
	Rubber Mallet, 2-5/8" Head Dia. x 16-3 Dead Blow Hammer with Super Grip, 1	
9023		.Lb.
9023 9025	Dead Blow Hammer with Super Grip, 1	Lb.
9023 9025 9029	Dead Blow Hammer with Super Grip, 1 Dead Blow Hammer with Super Grip, 3	Lb.
9023 9025 9029 9040	Dead Blow Hammer with Super Grip, 1 Dead Blow Hammer with Super Grip, 3 Brass Hammer with Super Grip, 2.5 Lb Ball Peen Hammer, Fiberglass	Lb. ILbs. Is.
9023 9025 9029 9040 9042	Dead Blow Hammer with Super Grip, 1 Dead Blow Hammer with Super Grip, 3 Brass Hammer with Super Grip, 2.5.1.b Ball Peen Hammer, Fiberglass Handle, 8 Oz.	Lb. Lbs. ILbs. Is.
9023 9025 9029 9040 9042 9045	Dead Blow Hammer with Super Grip, 1 Dead Blow Hammer with Super Grip, 3 Brass Hammer with Super Grip, 2.5.Lb Ball Peen Hammer, Fiberglass Handle, 8 Oz. Ball Peen Hammer, Fiberglass Handle,	Lb. Lbs. ILbs. Is.
9023 9025 9029 9040 9042 9042 9045	Dead Blow Hammer with Super Grip, 1 Dead Blow Hammer with Super Grip, 3 Brass Hammer with Super Grip, 2.5.Lb Ball Peen Hammer, Fiberglass Handle, 8 Oz. Ball Peen Hammer, Fiberglass Handle, Ball Peen Hammer, Fiberglass Handle,	Lb. Lbs. ILbs. Is.
9023 9025 9029 9040 9042 9045 9101 9103	Dead Blow Hammer with Super Grip, 1 Dead Blow Hammer with Super Grip, 3 Brass Hammer with Super Grip, 2.5.Lb Ball Peen Hammer, Fiberglass Handle, 8 Oz. Ball Peen Hammer, Fiberglass Handle, Ball Peen Hammer, Fiberglass Handle, Phillips Screwdriver #2	Lb. Lbs. ILbs. Is.
9023 9025 9029 9040 9042 9045 9101 9103 9104	Dead Blow Hammer with Super Grip, 1 Dead Blow Hammer with Super Grip, 2 Brass Hammer with Super Grip, 2.5.1.6 Ball Peen Hammer, Fiberglass Handle, 8 Oz. Ball Peen Hammer, Fiberglass Handle, Ball Peen Hammer, Fiberglass Handle, Phillips Screwdriver #2 Phillips Screwdriver #0–1-1/2" Phillips Screwdriver #1–3"	Lb. Lbs. ILbs. Is.
9023 9025 9029 9040 9042 9045 9101 9103 9104	Dead Blow Hammer with Super Grip, 1 Dead Blow Hammer with Super Grip, 2 Brass Hammer with Super Grip, 2.5 Lb Ball Peen Hammer, Fiberglass Handle, 8 Oz. Ball Peen Hammer, Fiberglass Handle, Ball Peen Hammer, Fiberglass Handle, Phillips Screwdriver #2 Phillips Screwdriver #0–1-1/2" Phillips Screwdriver #1–3" Phillips Screwdriver #2–4"	Lb. Lbs. ILbs. Is.
3023 3025 3029 3040 3042 3042 30045 3101 3103 3104 3105 3106	Dead Blow Hammer with Super Grip, 1 Dead Blow Hammer with Super Grip, 2 Brass Hammer with Super Grip, 2.5 Lb Ball Peen Hammer, Fiberglass Handle, 8 Oz. Ball Peen Hammer, Fiberglass Handle, Ball Peen Hammer, Fiberglass Handle, Phillips Screwdriver #2 Phillips Screwdriver #0–1-1/2" Phillips Screwdriver #1–3" Phillips Screwdriver #2–4" Phillips Screwdriver #3–6"	Lb. Lbs. ILbs. Is.
3023 3025 3029 3040 3042 3045 3101 3103 3104 3105 3106 3107	Dead Blow Hammer with Super Grip, 1 Dead Blow Hammer with Super Grip, 2 Brass Hammer with Super Grip, 2.5 Lb Ball Peen Hammer, Fiberglass Handle, 8 Oz. Ball Peen Hammer, Fiberglass Handle, Ball Peen Hammer, Fiberglass Handle, Phillips Screwdriver #2 Phillips Screwdriver #0–1-1/2" Phillips Screwdriver #1–3" Phillips Screwdriver #2–4" Phillips Screwdriver #3–6" Phillips Screwdriver #1–6"	Lb. Lbs. ILbs. Is.
3023 3025 3029 3040 3042 3045 3101 3103 3104 3105 3106 3107 3108	Dead Blow Hammer with Super Grip, 1 Dead Blow Hammer with Super Grip, 2 Brass Hammer with Super Grip, 2.5 Lb Ball Peen Hammer, Fiberglass Handle, 8 Oz. Ball Peen Hammer, Fiberglass Handle, Ball Peen Hammer, Fiberglass Handle, Phillips Screwdriver #2 Phillips Screwdriver #0–1-1/2" Phillips Screwdriver #1–3" Phillips Screwdriver #2–4" Phillips Screwdriver #3–6" Phillips Screwdriver #1–6" Phillips Screwdriver #2–6"	Lb. Lbs. ILbs. Is.
9023 9029 9040 9042 9045 9101 9103 9104 9105 9106 9107 9108 9109	Dead Blow Hammer with Super Grip, 1 Dead Blow Hammer with Super Grip, 2 Brass Hammer with Super Grip, 2.5 Lb Ball Peen Hammer, Fiberglass Handle, 8 Oz. Ball Peen Hammer, Fiberglass Handle, Ball Peen Hammer, Fiberglass Handle, Ball Peen Hammer, Fiberglass Handle, Phillips Screwdriver #2 Phillips Screwdriver #0–1-1/2" Phillips Screwdriver #1–3" Phillips Screwdriver #1–4" Phillips Screwdriver #3–6" Phillips Screwdriver #1–6" Phillips Screwdriver #2–6" Phillips Screwdriver #4–8"	Lb. Lbs. ILbs. Is.
3023 3025 3029 3040 3042 3045 3101 3103 3104 3105 3106 3107 3108 3109 3112	Dead Blow Hammer with Super Grip, 1 Dead Blow Hammer with Super Grip, 2 Brass Hammer with Super Grip, 2.5 Lb Ball Peen Hammer, Fiberglass Handle, 8 Oz. Ball Peen Hammer, Fiberglass Handle, Ball Peen Hammer, Fiberglass Handle, Ball Peen Hammer, Fiberglass Handle, Phillips Screwdriver #2 Phillips Screwdriver #0–1-1/2" Phillips Screwdriver #1–3" Phillips Screwdriver #1–3" Phillips Screwdriver #3–6" Phillips Screwdriver #1–6" Phillips Screwdriver #2–6" Phillips Screwdriver #4–8" Cabinet Tip Screwdriver, 1/8"–3"	Lb. Lbs. ILbs. Is.
9023 9029 9040 9042 9045 9101 9103 9104 9105 9106 9107 9108 9109 9112 9113	Dead Blow Hammer with Super Grip, 1 Dead Blow Hammer with Super Grip, 2 Brass Hammer with Super Grip, 2.5 Lb Ball Peen Hammer, Fiberglass Handle, 8 Oz. Ball Peen Hammer, Fiberglass Handle, Ball Peen Hammer, Fiberglass Handle, Ball Peen Hammer, Fiberglass Handle, Phillips Screwdriver #2 Phillips Screwdriver #0–1-1/2" Phillips Screwdriver #1–3" Phillips Screwdriver #1–3" Phillips Screwdriver #3–6" Phillips Screwdriver #1–6" Phillips Screwdriver #2–6" Phillips Screwdriver #4–8" Cabinet Tip Screwdriver, 1/8"–3" Cabinet Tip Screwdriver, 1/8"–5"	Lb. Lbs. ILbs. Is.
9022 9023 9025 9029 9040 9042 9045 9101 9103 9104 9105 9106 9106 9109 9109 9112 9113 91062	Dead Blow Hammer with Super Grip, 1 Dead Blow Hammer with Super Grip, 2 Brass Hammer with Super Grip, 2.5 Lb Ball Peen Hammer, Fiberglass Handle, 8 Oz. Ball Peen Hammer, Fiberglass Handle, Ball Peen Hammer, Fiberglass Handle, Ball Peen Hammer, Fiberglass Handle, Phillips Screwdriver #2 Phillips Screwdriver #0–1-1/2" Phillips Screwdriver #1–3" Phillips Screwdriver #2–4" Phillips Screwdriver #3–6" Phillips Screwdriver #2–6" Phillips Screwdriver #2–6" Phillips Screwdriver #4–8" Cabinet Tip Screwdriver, 1/8"–3" Cabinet Tip Screwdriver, 3/16"–3"	Lb. Lbs. ILbs. Is.
9023 9029 9040 9042 9045 9101 9103 9104 9105 9106 9107 9108 9109 9112 9113 9115	Dead Blow Hammer with Super Grip, 1 Dead Blow Hammer with Super Grip, 2 Brass Hammer with Super Grip, 2.5 Lb Ball Peen Hammer, Fiberglass Handle, 8 Oz. Ball Peen Hammer, Fiberglass Handle, Ball Peen Hammer, Fiberglass Handle, Ball Peen Hammer, Fiberglass Handle, Phillips Screwdriver #2 Phillips Screwdriver #0–1-1/2" Phillips Screwdriver #1–3" Phillips Screwdriver #2–4" Phillips Screwdriver #3–6" Phillips Screwdriver #3–6" Phillips Screwdriver #4–8" Cabinet Tip Screwdriver, 1/8"–3" Cabinet Tip Screwdriver, 3/16"–3"	Lb. Lbs. ILbs. Is.
3023 3025 3029 3040 3042 3045 3101 3103 3104 3105 3106 3107 3108 3109 3112 313	Dead Blow Hammer with Super Grip, 1 Dead Blow Hammer with Super Grip, 2 Brass Hammer with Super Grip, 2.5 Lb Ball Peen Hammer, Fiberglass Handle, 8 Oz. Ball Peen Hammer, Fiberglass Handle, Ball Peen Hammer, Fiberglass Handle, Ball Peen Hammer, Fiberglass Handle, Phillips Screwdriver #2 Phillips Screwdriver #0–1-1/2" Phillips Screwdriver #1–3" Phillips Screwdriver #2–4" Phillips Screwdriver #3–6" Phillips Screwdriver #2–6" Phillips Screwdriver #2–6" Phillips Screwdriver #4–8" Cabinet Tip Screwdriver, 1/8"–3" Cabinet Tip Screwdriver, 3/16"–3"	Lb. Lbs. ILbs. Is.

PART NUMBER	DESCRIPTION	SIZE
9133	Square Shank Screwdriver, 1/4"—6"	
9134	Square Shank Screwdriver, 5/16"—6"	
9135	Square Shank Standard Tip, 3/8"—8"	
9137	Square Standard Tip 3/8"—12"	
9181	Two-in-One Flip Screwdriver w/Pocket (Phillips and 5/32" Slotted Blades. OAL 4-	
9184	Offset Screwdriver, 5/16"	
9220	Hollow Shaft Nut Driver, 3/16"	
9221	Hollow Shaft Nut Driver, 7/32"	
9222	Hollow Shaft Nut Driver, 1/4"	
9223	Hollow Shaft Nut Driver, 9/32"	
9224	Hollow Shaft Nut Driver, 5/16"	
9225	Hollow Shaft Nut Driver, 11/32"	
9226	Hollow Shaft Nut Driver, 3/8"	
9227	Hollow Shaft Nut Driver, 7/16"	
9228	Hollow Shaft Nut Driver, 1/2"	
9229	Hollow Shaft Nut Driver, 9/16"	
9381	Ratcheting Box Wrench, 6 Pt., 1/4" x 5/1	.6"
9382	Ratcheting Box Wrench, 6 Pt., 3/8" x 7/1	6"
9383	Ratcheting Box Wrench, 6 Pt., 1/2" x 9/1	.6"
9384	Ratcheting Box Wrench, 12 Pt., 5/8" x 11	L/16"
9386	Ratcheting Box Wrench, 12 Pt., 3/4" x 7/	16"
9416	Metric Ratcheting Box Wrench, 6 Pt. Rev 7mm x 8mm	Ι.,
9417	Metric Ratcheting Box Wrench, 6 Pt. Rev 9mm x 10mm	Ι.,
9418	Metric Ratcheting Box Wrench, 6 Pt., 11	mm x 12mm
9419	Metric Ratcheting Box Wrench, 6 Pt., 13	mm x 14mm
9421	Metric Ratcheting Box Wrench, 12 Pt., 15mm x 17mm	
9471	Stripper/Crimper/Cutter, 10-20 AWG	
9488	Flexible Scraper Blade, 1-1/4"	
9507	Tape Measure, 3/4" x 16'	
9523	Hacksaw	
9526	Utility Knife	
9535	Magnetic Pick-up Tool	
9538	Center Punch, 3/8" x 5"	
9539	Center Punch, 1/2" x 6"	
9553	Starter Punch, 1/8" x 5"	
9555	Starter Punch, 5/32" x 6"	
9556	Starter Punch, 3/16" x 5"	
9557	Starter Punch, 1/4" x 5"	
9558	Starter Punch, 5/16" x 6"	
9563	Prick Punch, 5/16" x 4-1/4"	
9576	Punch Bar, 5/8" x 18"	
9581	Line-Up Punch, 1/8" x 8"	
9583	Line-Up Punch, 3/16" x 10"	
9584	Line-Up Punch, 1/4" x 12"	
9591	Pin Punch, 3/32" x 4-1/2"	
9592	Pin Punch, 1/8" x 4-3/4"	
9593	Pin Punch, 5/32" x 5"	
9594	Pin Punch, 3/16" x 5-1/4"	
9595	Pin Punch, 7/32" x 5-1/2"	
9596	Pin Punch, 1/4" x 5-3/4"	
9600	Cold Chisel, 1/4" x 5"	
9601	Cold Chisel, 5/16" x 5"	
9602	Cold Chisel, 3/8" x 5-1/2"	
9603	Cold Chisel, 1/2" x 6"	
9604	Cold Chisel, 5/8" x 6-1/2"	





MEGA FRACTIONAL & METRIC MASTER SET-1/4", 3/8", 1/2" & 3/4" DRIVES **SET NUMBER 107 CONTINUED**



PART NUMBER	DESCRIPTION	SIZE
9605	Cold Chisel, 3/4" x 7"	
9606	Cold Chisel, 7/8" x 7-1/2"	
9607	Cold Chisel, 1" x 8"	
9609	Cold Chisel, 3/4" x 12"	
9685	Punch & Chisel Holder	
9702	Rectangular Inspection Mirror, 2-1/8" x 3 11-1/2" x 15-1/2" Long	8-1/2",
9AC06	Adjustable Wrench, 6"	
9AC08	Adjustable Wrench, 8"	
9AC10	Adjustable Wrench, 10"	
9AC12	Adjustable Wrench, 12"	
9AC15	Adjustable Wrench, 15"	
9C317	Long Nose Pliers w/Side Cutter, 7-1/2"	
9C326	Long Nose Pliers w/Side Cutter, 6"	
9C337	Pliers, Lap Joint	
9C388	Bent Long Nose Pliers w/Cutter, 8"	
9C357	Pliers, End Cutting	
9C386	Long Nose Pliers, Curved w/Serrated Jav	vs, 6"
9C424	Tongue and Groove Pliers, 4-1/2"	
9C426	Tongue and Groove Pliers, 6-1/2"	
9C430	Tongue and Groove Pliers, 10"	
9C436	Pliers, Box Joint	
9C460	Tongue and Groove Pliers, 16"	
9C526	Slip Joint Pliers Wire Cutting Shear, 6"	
9C537	Slip Joint Pliers, 7"	
9C718	Duck Bill Needle Nose, 7"	
9E10113	Fractional L-Key Set, Short Arm in Tool H —13 Pieces	older
9E10609	9-Piece Hex Torx® Key Set	
9695202	Screw Extractor Set—5 Pieces	
9H1265K	Snap Ring Plier Set—3 Pieces	
9M42007	Dominator Carbon Scraper, 1-1/2"	
9M472	Pinch Bar, 3/4" x 24"	
9M482	Rolling Head Pry Bar, 1/2" x 16"	
9M483	Rolling Head Pry Bar, 5/8" x 18"	
9P127S	Metal Cutting Snips—Straight, 7"	
9P6716L	Aviation Snips, Cuts Left, Red, 10"	
9R31010	RIDGID Pipe Wrench, 10"	
9R31020	RIDGID Pipe Wrench, 14"	
9R31025	RIDGID Pipe Wrench, 18"	
9V10CR	Curved Jaw Locking Pliers, 10"	
9V20R	Locking Chain Clamp RIDGID Pipe Wrenc	h, 11"
9V6LN	Long Nose Locking Pliers, 6"	
9V7R	Straight Jaw Locking Pliers, 7"	









MASTER SETS

MASTER FRACTIONAL & METRIC SET-1/4", 3/8", 1/2" & 3/4" DRIVES

SET NUMBER 113

DADT

WRIGHTTOOL.COM

278 Pieces. See Page 16 for photograph.

PART NUMBER	DESCRIPTION	SIZE
FLAT WREI	NCHES	
1012	3/8" Drive Crowfoot Wrench	3/8"
E1014	3/8" Drive Crowfoot Wrench	7/16"
1016	3/8" Drive Crowfoot Wrench	1/2"
E1018	3/8" Drive Crowfoot Wrench	9/16"
1020	3/8" Drive Crowfoot Wrench	5/8"
1022	3/8" Drive Crowfoot Wrench	11/16"
E1024	3/8" Drive Crowfoot Wrench	3/4"
1026	3/8" Drive Crowfoot Wrench	13/16"
1028	3/8" Drive Crowfoot Wrench	7/8"
E1032	3/8" Drive Crowfoot Wrench	1"
11-07mm	Metric Combination Wrench, 12 Pt.	7mm
11-08mm	Metric Combination Wrench, 12 Pt.	8mm
11-09mm	Metric Combination Wrench, 12 Pt.	9mm
11-10mm	Metric Combination Wrench, 12 Pt.	10mm
11-11mm	Metric Combination Wrench, 12 Pt.	11mm
11-12mm	Metric Combination Wrench, 12 Pt.	12mm
11-13mm	Metric Combination Wrench, 12 Pt.	13mm
11-14mm	Metric Combination Wrench, 12 Pt.	14mm
11-15mm	Metric Combination Wrench, 12 Pt.	15mm
11-16mm	Metric Combination Wrench, 12 Pt.	16mm
11-17mm	Metric Combination Wrench, 12 Pt.	17mm
11-18mm	Metric Combination Wrench, 12 Pt.	18mm
11-19mm	Metric Combination Wrench, 12 Pt.	19mm
1108	Combination Wrench, 12 Pt.	1/4"
1110	Combination Wrench, 12 Pt.	5/16"
1112	Combination Wrench, 12 Pt.	3/8"
1114	Combination Wrench, 12 Pt.	7/16"
1116	Combination Wrench, 12 Pt.	1/2"
1118	Combination Wrench, 12 Pt.	9/16"
1120	Combination Wrench, 12 Pt.	5/8"
1122	Combination Wrench, 12 Pt.	11/16"
		3/4"
1124	Combination Wrench, 12 Pt. Combination Wrench, 12 Pt.	13/16"
1128	Combination Wrench, 12 Pt.	7/8"
1130	Combination Wrench, 12 Pt.	15/16"
1132	Combination Wrench, 12 Pt.	1"
1134	Combination Wrench, 12 Pt.	1-1/16"
1136	Combination Wrench, 12 Pt.	1-1/8"
1140	Combination Wrench, 12 Pt.	1-1/4"
1310	Open End Wrench	1/4" x 5/16"
1314	Open End Wrench	3/8" x 7/16"
1318	Open End Wrench	1/2" x 9/16"
1322	Open End Wrench	5/8" x 11/16'
1326	Open End Wrench	3/4" × 13/16"

PART NUMBER	DESCRIPTION	SIZE
1330	Open End Wrench	7/8" x 15/16"
	SOCKETS & ATTACHMENTS	
2005	6 Pt. Standard Socket	5/32"
2006	6 Pt. Standard Socket	3/16"
2007	6 Pt. Standard Socket	7/32"
2008	6 Pt. Standard Socket	1/4"
2009	6 Pt. Standard Socket	9/32"
2010	6 Pt. Standard Socket	5/16"
2011	6 Pt. Standard Socket	11/32"
2012	6 Pt. Standard Socket	3/8"
2014	6 Pt. Standard Socket	7/16"
2016	6 Pt. Standard Socket	1/2"
2308	8 Pt. Standard Socket	1/4"
2310	8 Pt. Standard Socket	5/16"
2312	8 Pt. Standard Socket	3/8"
2506	6 Pt. Deep Socket	3/16"
2508	6 Pt. Deep Socket	1/4"
2509	6 Pt. Deep Socket	9/32"
2510	6 Pt. Deep Socket	5/16"
2511	6 Pt. Deep Socket	11/32"
2512	6 Pt. Deep Socket	3/8"
2514	6 Pt. Deep Socket	7/16"
2516	6 Pt. Deep Socket	1/2"
2402	2" Extension	
2406	6" Extension	
2435	Flex Handle	
2441	Spinner	
2492	Ratchet, 5-1/4"	
	SOCKETS & ATTACHMENTS	2.771
3008	6 Pt. Standard Socket	1/4"
3010	6 Pt. Standard Socket	5/16"
3012	6 Pt. Standard Socket	3/8"
3014	6 Pt. Standard Socket	7/16"
3016	6 Pt. Standard Socket	1/2"
3018	6 Pt. Standard Socket	9/16"
30-06mm	6 Pt. Standard Metric Socket	6mm
30-07mm	6 Pt. Standard Metric Socket	7mm
30-08mm	6 Pt. Standard Metric Socket	8mm
30-09mm	6 Pt. Standard Metric Socket	9mm
30-10mm	6 Pt. Standard Metric Socket	10mm
30-11mm	6 Pt. Standard Metric Socket	11mm
30-12mm	6 Pt. Standard Metric Socket	12mm
30-13mm	6 Pt. Standard Metric Socket	13mm
	6 Pt. Standard Metric Socket	14mm
30-15mm	6 Pt. Standard Metric Socket	15mm
30-16mm	6 Pt. Standard Metric Socket	16mm
30-17mm	6 Pt. Standard Metric Socket	17mm
	6 Pt. Standard Metric Socket	18mm
30-19mm	6 Pt. Standard Metric Socket	19mm
3120	12 Pt. Standard Socket	5/8"
3122	12 Pt. Standard Socket	11/16"
3124	12 Pt. Standard Socket	3/4"
3126	12 Pt. Standard Socket	13/16"
3128	12 Pt. Standard Socket	7/8"
3130	12 Pt. Standard Socket	15/16"
3132	12 Pt. Standard Socket	1"

(U)

PART NUMBER	DESCRIPTION	SIZE
	Metric Hex Bit Socket	2.5mm
	Metric Hex Bit Socket	3mm
32-04mm	Metric Hex Bit Socket	4mm
32-05mm	Metric Hex Bit Socket	5mm
32-06mm	Metric Hex Bit Socket	6mm
32-07mm	Metric Hex Bit Socket	7mm
32-08mm	Metric Hex Bit Socket	8mm
32-10mm	Metric Hex Bit Socket	10mm
3204	Hex Bit Socket	1/8"
3205	Hex Bit Socket	5/32"
3206	Hex Bit Socket	3/16"
3207	Hex Bit Socket	7/32"
3208	Hex Bit Socket	1/4"
3210	Hex Bit Socket	5/16"
3212	Hex Bit Socket	3/8"
3260	Standard Screwdriver Socket with Bit	1/4"
3262	Standard Screwdriver Socket with Bit	3/8"
3266	Phillips Screwdriver Socket with Bit	#2
3267	Phillips Screwdriver Socket with Bit	#3
3268	Phillips Screwdriver Socket with Bit	#4
3403	3" Extension	
3405	5" Extension	
3412	12" Extension	
3426	Ratchet, 7" Contour Grip	
3427	Flex Head Ratchet, 9-11/16" Knurled S	teel Grip
3435	Flex Handle	
3443	Sliding T	
3445L	Speeder, 14-1/2"	
3452	Adaptor, 3/8" F x 1/4" M	
3454	Adaptor, 3/8" F x 1/2" M	
3475	Universal	
3508	6 Pt. Deep Socket	1/4"
3510	6 Pt. Deep Socket	5/16"
3510	6 Pt. Deep Socket	3/8"
3514	6 Pt. Deep Socket	7/16"
3516	•	1/2"
	6 Pt. Deep Socket	
3518	6 Pt. Deep Socket	9/16"
3520	6 Pt. Deep Socket	5/8"
3522	6 Pt. Deep Socket	11/16"
3524	6 Pt. Deep Socket	3/4"
3526	6 Pt. Deep Socket	13/16"
3528	6 Pt. Deep Socket	7/8"
3530	6 Pt. Deep Socket	15/16"
3532	6 Pt. Deep Socket	1"
35-06mm	6 Pt. Deep Metric Socket	6mm
35-07mm	6 Pt. Deep Metric Socket	7mm
35-08mm	6 Pt. Deep Metric Socket	8mm
35-09mm	6 Pt. Deep Metric Socket	9mm
35-10mm	6 Pt. Deep Metric Socket	10mm
35-11mm	6 Pt. Deep Metric Socket	11mm
00 1111111	6 Pt. Deep Metric Socket	12mm
	or a beep meane obered	
35-12mm 35-13mm	6 Pt. Deep Metric Socket	13mm
35-12mm		13mm 14mm
35-12mm 35-13mm	6 Pt. Deep Metric Socket	
35-12mm 35-13mm 35-14mm 35-15mm	6 Pt. Deep Metric Socket 6 Pt. Deep Metric Socket	14mm
35-12mm 35-13mm 35-14mm 35-15mm 35-16mm	6 Pt. Deep Metric Socket 6 Pt. Deep Metric Socket 6 Pt. Deep Metric Socket	14mm 15mm











MASTER FRACTIONAL & METRIC SET-1/4", 3/8", 1/2" & 3/4" DRIVES **SET NUMBER 113 CONTINUED**



PART		
NUMBER	DESCRIPTION	SIZE
35-19mm	6 Pt. Deep Metric Socket	19mm
3712	12 Pt. Flex Socket	3/8"
3714	12 Pt. Flex Socket	7/16"
3716	12 Pt. Flex Socket	1/2"
3718	12 Pt. Flex Socket	9/16"
3720	12 Pt. Flex Socket	5/8"
3722	12 Pt. Flex Socket	11/16"
3724	12 Pt. Flex Socket	3/4"
I/2" DRIVE	SOCKETS & ATTACHMENTS	
4112	12 Pt. Standard Socket	3/8"
4114	12 Pt. Standard Socket	7/16"
1116	12 Pt. Standard Socket	1/2"
1118	12 Pt. Standard Socket	9/16"
1120	12 Pt. Standard Socket	5/8"
122	12 Pt. Standard Socket	11/16"
124	12 Pt. Standard Socket	3/4"
1126	12 Pt. Standard Socket	13/16"
128	12 Pt. Standard Socket	7/8"
1130	12 Pt. Standard Socket	15/16"
132	12 Pt. Standard Socket	10,10
134	12 Pt. Standard Socket	1-1/16"
1136	12 Pt. Standard Socket	1-1/8"
1130	12 Pt. Standard Socket	1-1/4"
1405	5" Extension	7.7/4
1405		
1410 1420	10" Extension 20" Extension	
		10.1
1426	Ratchet, 10-1/2" Series 400, Knurl	ed Grip
1435	Flex Handle	
1445L	Speeder	
1453	Adaptor, 1/2" F x 3/8" M	
1475	Universal	
612	12 Pt. Deep Socket	3/8"
1614	12 Pt. Deep Socket	7/16"
1616	12 Pt. Deep Socket	1/2"
4618	12 Pt. Deep Socket	9/16"
1620	12 Pt. Deep Socket	5/8"
1622	12 Pt. Deep Socket	11/16"
1624	12 Pt. Deep Socket	3/4"
1626	12 Pt. Deep Socket	13/16"
1628	12 Pt. Deep Socket	7/8"
1630	12 Pt. Deep Socket	15/16"
632	12 Pt. Deep Socket	1"
4634	12 Pt. Deep Socket	1-1/16"
1636	12 Pt. Deep Socket	1-1/8"
1638	12 Pt. Deep Socket	1-3/16"
1640	12 Pt. Deep Socket	1-1/4"
	SOCKETS & ATTACHMENTS	/ ·
5128	12 Pt. Standard Socket	7/8"
5130	12 Pt. Standard Socket	15/16"
6132	12 Pt. Standard Socket	1"
5134	12 Pt. Standard Socket	1-1/16"
5136	12 Pt. Standard Socket	1-1/10
	12 Pt. Standard Socket	
5140		1-1/4"
5142	12 Pt. Standard Socket	1-5/16"
144	12 Pt. Standard Socket	1-3/8"
146	12 Pt. Standard Socket	1-7/16"
6148	12 Pt. Standard Socket	1-1/2"

WRIGHTTOOL.COM

PART		
NUMBER	DESCRIPTION	SIZE
6152	12 Pt. Standard Socket	1-5/8"
6154	12 Pt. Standard Socket	1-11/16"
6156	12 Pt. Standard Socket	1-3/4"
6158	12 Pt. Standard Socket	1-13/16"
6160	12 Pt. Standard Socket	1-7/8"
6164	12 Pt. Standard Socket	2"
6400	Ratchet	
6408	8" Extension	
6435	Flex Handle	
SERVICE TO	DOLS	
E787	Miniature Combination Wrench Set, 10	Pieces
E798	Miniature Combination Wrench Set, 7/32"—7/16", 8 Pieces	
9030	Soft Face Hammer	
9042	Ball Peen Hammer, Fiberglass Handle, 1	L6 Oz.
9105	Phillips Screwdriver #2-4"	
9106	Phillips Screwdriver #3—6"	
9123	Round Shank Screwdriver, 1/4"—4"	
9125	Round Shank Screwdriver, 5/16"—6"	
9126	Round Shank Screwdriver, 3/8"—8"	
9132	Square Shank Screwdriver, 1/4"—4"	
9134	Square Shank Screwdriver, 5/16"—6"	
9136	Square Shank Screwdriver, 3/8"—10"	
9181	Two-in-One Flip Screwdriver w/Pocket Clip #1 Phillips and 5/32" Slotted Blades. OAL 4-3/4"	
9184	Offset Screwdriver, 5/16"	
9M42007	Gasket Scraper, 1-1/2"	
9523	Hacksaw	
9536	Center Punch, 1/4"	
9556	Starter Punch, 3/16" x 5"	
9576	Punch Bar, 5/8" x 18"	
9594	Pin Punch, 3/16" x 5-1/4"	
9602	Cold Chisel, 3/8" x 5-1/2"	
9604	Cold Chisel, 5/8" x 6-1/2"	
9685	Punch & Chisel Holder	
9702	Rectangular Inspection Mirror, 2-1/8" x 3-1/2",	
9AC10	Adjustable Wrench, Chrome, 10"	
9C326	Long Nose Pliers w/Side Cutter, 6"	
9C430	Tongue and Groove Pliers, (Channellock #430G), 10"	
9C437	Pliers, Box Joint (Channellock #326G), (6"
9C526	Slip Joint Pliers Wire Cutting Shear, (Channellock #526G), 6"	
9E10113	Hex Key Set, Short Arm—13 Pieces .050	0"-3/8" Long







MASTER SETS

MASTER MAINTENANCE SET 1/4", 3/8" & 1/2" DRIVES

SET NUMBER 122

WRIGHTTOOL.COM

368 Pieces. See Page 17 for photograph.

PART NUMBER	DESCRIPTION	SIZE
FLAT WRE	NCHES	
1012	3/8" Drive Crowfoot Wrench	3/8"
E1014	3/8" Drive Crowfoot Wrench	7/16"
1016	3/8" Drive Crowfoot Wrench	1/2"
E1018	3/8" Drive Crowfoot Wrench	9/16"
1020	3/8" Drive Crowfoot Wrench	5/8"
1022	3/8" Drive Crowfoot Wrench	11/16"
E1024	3/8" Drive Crowfoot Wrench	3/4"
1026	3/8" Drive Crowfoot Wrench	13/16"
1028	3/8" Drive Crowfoot Wrench	7/8"
1040	Combination Open End Flare Nut Wrench	3/8"
1042	Combination Open End Flare Nut Wrench	7/16"
1044	Combination Open End Flare Nut Wrench	1/2"
1046	Combination Open End Flare Nut Wrench	9/16"
1048	Combination Open End Flare Nut Wrench	5/8"
1050	Combination Open End Flare Nut Wrench	11/16"
1052	Combination Open End Flare Nut Wrench	3/4"
1110	Combination Wrench, 12 Pt.	5/16"
1112	Combination Wrench, 12 Pt.	3/8"
1114	Combination Wrench, 12 Pt.	7/16"
1116	Combination Wrench, 12 Pt.	1/2"
1118	Combination Wrench, 12 Pt.	9/16"
1120	Combination Wrench, 12 Pt.	5/8"
1122	Combination Wrench, 12 Pt.	11/16"
1124	Combination Wrench, 12 Pt.	3/4"
1126	Combination Wrench, 12 Pt.	13/16"
1128	Combination Wrench, 12 Pt.	7/8"
1130	Combination Wrench, 12 Pt.	15/16"
1132	Combination Wrench, 12 Pt.	1"
1134	Combination Wrench, 12 Pt.	1-1/16"
1136	Combination Wrench, 12 Pt.	1-1/8"
1140	Combination Wrench, 12 Pt.	1-1/4"
1310	Open End Wrench	1/4" x 5/16"
1312	Open End Wrench	5/16" x 3/8"
1316	Open End Wrench	7/16" x 1/2"
1318	Open End Wrench	1/2" x 9/16"
1320	Open End Wrench	9/16" × 5/8"
1324	Open End Wrench	5/8" x 3/4"
1325	Open End Wrench	11/16" x 3/4"
1329	Open End Wrench	13/16" x 7/8"
1332	Open End Wrench	15/16" x 1"
1336	Open End Wrench	1-1/16" ×1-1/8"
1642	Ratcheting Flare Nut Wrench	3/8"
1644	Ratcheting Flare Nut Wrench	7/16"
1646	Ratcheting Flare Nut Wrench	1/2"
1648	Ratcheting Flare Nut Wrench	9/16"
1650	Ratcheting Flare Nut Wrench	5/8"
2000		-,0

PART NUMBER	DESCRIPTION	SIZE
1652	Ratcheting Flare Nut Wrench	11/16"
1654	Ratcheting Flare Nut Wrench	3/4"
51012	12 Pt. Box Wrench—Modified Offset	5/16" x 3/8"
51214	12 Pt. Box Wrench—Modified Offset	3/8" x 7/16"
51416	12 Pt. Box Wrench—Modified Offset	7/16" × 1/2"
51618	12 Pt. Box Wrench—Modified Offset	1/2"×9/16"
51820	12 Pt. Box Wrench—Modified Offset	9/16" x 5/8"
52024	12 Pt. Box Wrench—Modified Offset	5/8" x 3/4"
52224	12 Pt. Box Wrench—Modified Offset	11/16" x 3/4"
52628	12 Pt. Box Wrench—Modified Offset	13/16" x 7/8"
53032	12 Pt. Box Wrench—Modified Offset	15/16" x 1"
53436	12 Pt. Box Wrench—Modified Offset	1-1/16"
1/4" 001/0	SOCKETS & ATTACHMENTS	×1-1/8"
2006	6 Pt. Standard Socket	3/16"
2007	6 Pt. Standard Socket	7/32"
2008	6 Pt. Standard Socket	1/4"
2009	6 Pt. Standard Socket	9/32"
2010	6 Pt. Standard Socket	5/16"
2011	6 Pt. Standard Socket	11/32"
2012	6 Pt. Standard Socket	3/8"
2014	6 Pt. Standard Socket	7/16"
2016	6 Pt. Standard Socket	1/2"
2118	12 Pt. Standard Socket	9/16"
2202	Hex Bit Socket	1/16"
2203	Hex Bit Socket	5/64"
2204	Hex Bit Socket	3/32"
2205	Hex Bit Socket	7/64"
2206	Hex Bit Socket	1/8"
2207	Hex Bit Socket	9/64"
2208	Hex Bit Socket	5/32"
2210	Hex Bit Socket	3/16"
2212	Hex Bit Socket	7/32"
2214	Hex Bit Socket	1/4"
2218	Hex Bit Socket	5/16"
2260	Standard Screwdriver Socket with Bit (9204)	3/16"
2261	Standard Screwdriver Socket	1/4"
2263	with Bit (9205) Standard Screwdriver Socket with Bit	3/8"
2263	Phillips Screwdriver Socket	3/8 #1
2267	with Bit. (9200) Long Phillips Screwdriver Socket	#1
	with Bit (9202)	
2308	8 Pt. Standard Socket	1/4"
2310	8 Pt. Standard Socket	5/16"
2312	8 Pt. Standard Socket	3/8"
2402	2" Extension	
2404	4" Extension	
2406	6" Extension	
2492	Ratchet	
2435	Flex Handle	
2442	Spinner w/female end	
2445L	Speed Handle	
2475	Universal Joint	
2506	6 Pt. Deep Socket	3/16"
2507	6 Pt. Deep Socket	7/32"
2508	6 Pt. Deep Socket	1/4"

ART	DESCRIPTION	SIZE
10	6 Pt. Deep Socket	5/16"
511	6 Pt. Deep Socket	11/32'
12	6 Pt. Deep Socket	3/8"
514	6 Pt. Deep Socket	7/16"
516	6 Pt. Deep Socket	1/2"
618	12 Pt. Deep Socket	9/16"
708	12 Pt. Standard Universal Socket	1/4"
710	12 Pt. Standard Universal Socket	5/16"
712	12 Pt. Standard Universal Socket	3/8"
714	12 Pt. Standard Universal Socket	7/16"
/8" DRIV	E SOCKETS & ATTACHMENTS	
108	12 Pt. Standard Socket	1/4"
110	12 Pt. Standard Socket	5/16"
112	12 Pt. Standard Socket	3/8"
114	12 Pt. Standard Socket	7/16"
116	12 Pt. Standard Socket	1/2"
118	12 Pt. Standard Socket	9/16"
120	12 Pt. Standard Socket	5/8"
122	12 Pt. Standard Socket	11/16
124	12 Pt. Standard Socket	3/4"
126	12 Pt. Standard Socket	13/16
128	12 Pt. Standard Socket	7/8"
130	12 Pt. Standard Socket	15/16
132	12 Pt. Standard Socket	13/10
204	Hex Bit Socket	1/8"
205	Hex Bit Socket	5/32"
206	Hex Bit Socket	3/16"
207	Hex Bit Socket	7/32"
208	Hex Bit Socket	1/4"
210	Hex Bit Socket	5/16"
212	Hex Bit Socket	3/8"
260	Standard Screwdriver Socket with Bit	1/4"
266	Phillips Screwdriver Socket with Bit	#2
267	Phillips Screwdriver Socket with Bit	#3
268	Phillips Screwdriver Socket with Bit	#4
308	8 Pt. Standard Socket	1/4"
310	8 Pt. Standard Socket	5/16"
312	8 Pt. Standard Socket	3/8"
314	8 Pt. Standard Socket	7/16"
316	8 Pt. Standard Socket	1/2"
403	3" Extension	
405	5" Extension	
408	8" Extension	
410	3" Wobble Extension	
411	6" Wobble Extension	
412	12" Extension	
426	Ratchet, 7" Contour Grip	
427	Flex Head Ratchet, 9-11/16" Knurled St	eel Grip
435	Flex Handle	
443	Sliding T	
445L	Speeder, 14-1/2"	
475	Universal	
508	6 Pt. Deep Socket	1/4"
510	6 Pt. Deep Socket	5/16"
612	12 Pt. Deep Socket	3/8"
614	12 Pt. Deep Socket	7/16"
		.,











MASTER MAINTENANCE SET-1/4", 3/8" & 1/2" DRIVES **SET NUMBER 122 CONTINUED**



UMBER	DESCRIPTION	SIZE
618	12 Pt. Deep Socket	9/16"
620	12 Pt. Deep Socket	5/8"
622	12 Pt. Deep Socket	11/16"
624	12 Pt. Deep Socket	3/4"
626	12 Pt. Deep Socket	13/16"
628	12 Pt. Deep Socket	7/8"
630	12 Pt. Deep Socket	15/16"
632	12 Pt. Deep Socket	1"
712	12 Pt. Flex Socket	3/8"
714	12 Pt. Flex Socket	7/16"
716	12 Pt. Flex Socket	1/2"
718	12 Pt. Flex Socket	9/16"
720	12 Pt. Flex Socket	5/8"
722	12 Pt. Flex Socket	
724		11/16"
	12 Pt. Flex Socket	3/4"
112		3/8"
112	12 Pt. Standard Socket 12 Pt. Standard Socket	
114 116		7/16"
	12 Pt. Standard Socket	1/2"
118	12 Pt. Standard Socket	9/16"
119	12 Pt. Standard Socket	19/32"
120	12 Pt. Standard Socket	5/8"
122	12 Pt. Standard Socket	11/16"
124	12 Pt. Standard Socket	3/4"
125	12 Pt. Standard Socket	25/32"
126	12 Pt. Standard Socket	13/16"
128	12 Pt. Standard Socket	7/8"
129	12 Pt. Standard Socket	29/32"
130	12 Pt. Standard Socket	15/16"
132	12 Pt. Standard Socket	1"
134	12 Pt. Standard Socket	1-1/16"
136	12 Pt. Standard Socket	1-1/8"
138	12 Pt. Standard Socket	1-3/16
140	12 Pt. Standard Socket	1-1/4"
142	12 Pt. Standard Socket	1-5/16
144	12 Pt. Standard Socket	1-3/8"
146	12 Pt. Standard Socket	1-7/16"
148	12 Pt. Standard Socket	1-1/2"
208	Hex Bit Socket	1/4"
200	Hex Bit Socket	
210	Hex Bit Socket	5/16"
		3/8"
214	Hex Bit Socket	7/16"
216	Hex Bit Socket	1/2"
218	Hex Bit Socket	9/16"
220	Hex Bit Socket	5/8"
312	8 Pt. Standard Socket	3/8"
314	8 Pt. Standard Socket	7/16"
316	8 Pt. Standard Socket	1/2"
318	8 Pt. Standard Socket	9/16"
320	8 Pt. Standard Socket	5/8"
322	8 Pt. Standard Socket	11/16"
324	8 Pt. Standard Socket	3/4"
326	8 Pt. Standard Socket	13/16"
328	8 Pt. Standard Socket	7/8"
332	8 Pt. Standard Socket	1"

WRIGHTTOOL.COM

NUMBER	DESCRIPTION	SIZE	
4410	10" Extension		
4425	Ratchet—Long Handle		
4426	Ratchet		
4427	Flex Head Ratchet		
4435	Flex Handle		
4443	Sliding T		
4445L	Speeder		
4475	Universal		
4477	Micro-Adjustable Metal Handle Tor	rque Wrench	
4616	12 Pt. Deep Socket	1/2"	
4618	12 Pt. Deep Socket	9/16"	
4620	12 Pt. Deep Socket	5/8"	
4622	12 Pt. Deep Socket	11/16"	
4624	12 Pt. Deep Socket	3/4"	
4626	12 Pt. Deep Socket	13/16"	
4628	12 Pt. Deep Socket	7/8"	
4630	12 Pt. Deep Socket	15/16"	
4632	12 Pt. Deep Socket	1"	
4634	12 Pt. Deep Socket	1-1/16"	
4636	12 Pt. Deep Socket	1-1/8"	
4640	12 Pt. Deep Socket	1-1/6	
SERVICE 1		T.T.H	
E787	Miniature Combination Wrench Se	t, 10 Pieces	
E798	Miniature Open End Wrench Set, 9		
9022	Rubber Mallet, 2-5/8" Head Dia. x 1		
9023	Dead Blow Hammer with Super Gri		
9040	Ball Peen Hammer, Fiberglass Han		
9040	-		
9042 9045	Ball Peen Hammer, Fiberglass Handle, 16 Oz.		
	Ball Peen Hammer, Fiberglass Han		
	Deep Throat Forged Steel C-Clamp, Black Oxide, 4"		
9101	Phillips Screwdriver #2-1-1/2"		
9103	Phillips Screwdriver #0-1-1/2"		
9104	Phillips Screwdriver #1-3"		
9105	Phillips Screwdriver #2-4"		
9106	Phillips Screwdriver #3-6"		
9107	Phillips Screwdriver #1-6"		
9108	Phillips Screwdriver #2-6"		
9109	Phillips Screwdriver #4-8"		
9112	Cabinet Tip Screwdriver, 1/8"—3"		
9113	Cabinet Tip Screwdriver, 1/8"—5"		
9162	Cabinet Tip Screwdriver, 3/16"—3'		
9115	Cabinet Tip Screwdriver, 3/16"—4		
9117	Cabinet Tip Screwdriver, 3/16"—8		
9122	Round Shank Screwdriver, 1/4"—1	-1/2"	
9132	Square Shank Screwdriver, 1/4"—	4"	
9134	Square Shank Screwdriver, 5/16"-	-6"	
9135	Square Shank Standard Tip, 3/8"—	-8"	
9137	Square Standard Tip 3/8"—12"		
9181	Two-in-One Flip Screwdriver w/Po and 5/32" Slotted Blades. OAL 4-3		
9220	Hollow Shaft Nut Driver, 3/16"		
9221	Hollow Shaft Nut Driver, 7/32"		
9222	Hollow Shaft Nut Driver, 1/4"		
9223	Hollow Shaft Nut Driver, 9/32"		
9224	Hollow Shaft Nut Driver, 5/16"		
9225	Hollow Shaft Nut Driver, 11/32"		
	Hollow Shaft Nut Driver, 3/8"		

UMBER	DESCRIPTION SIZE
227	Hollow Shaft Nut Driver, 7/16"
228	Hollow Shaft Nut Driver, 1/2"
229	Hollow Shaft Nut Driver, 9/16"
381	Ratcheting Box Wrench, 6 Pt., 1/4" x 5/16"
382	Ratcheting Box Wrench, 6 Pt., 3/8" x 7/16"
383	Ratcheting Box Wrench, 6 Pt., 1/2" x 9/16"
384	Ratcheting Box Wrench, 12 Pt., 5/8" x 11/16"
386	Ratcheting Box Wrench, 12 Pt., 3/4" x 7/16"
R31005	RIDGID Pipe Wrench, 8"
R31010	RIDGID Pipe Wrench, 10"
R31020	RIDGID Pipe Wrench, 14"
471	Stripper/Crimper/Cutter, 10-20 AWG
488	Flexible Scraper Blade, 1-1/4"
507	Tape Measure, 3/4" x 16'
523	Hacksaw
526	Utility Knife
535	Magnetic Pick-up Tool
537	Center Punch, 1/4" x 3-1/2"
538	Center Punch, 3/8" x 5"
539	Center Punch, 1/2" x 6"
557	Starter Punch, 1/4" x 5"
563	Prick Punch, 5/16" x 4-1/4"
576	Punch Bar, 5/8" x 18"
581	Line-Up Punch, 1/8" x 8"
583	Line-Up Punch, 3/16" x 10"
584	Line-Up Punch, 1/4" x 12"
592	Pin Punch, 1/8" x 4-3/4"
593	Pin Punch, 5/32" x 5"
594	Pin Punch, 3/16" x 5-1/4"
595	Pin Punch, 7/32" x 5-1/2"
596	Pin Punch, 1/4" x 5-3/4"
500	Cold Chisel, 1/4" x 5"
601	Cold Chisel, 5/16" x 5"
603	Cold Chisel, 1/2" x 6"
504	Cold Chisel, 5/8" x 6-1/2"
605	Cold Chisel, 3/4" x 7"
606	Cold Chisel, 7/8" x 7-1/2"
607	Cold Chisel, 1" x 8"
685	Punch & Chisel Holder
702	Rectangular Inspection Mirror, 2-1/8" x 3-1/2"
AC06	Adjustable Wrench, 6"
4008	Adjustable Wrench, 8"
AC10	Adjustable Wrench, 10"
AC12	Adjustable Wrench, 12"
0317	Long Nose Pliers w/Side Cutter, 7-1/2"
0337	Pliers, Lap Joint
C369	Linesmen's Round Nose Pliers, 9-1/2"
357	Pliers, End Cutting
388	Bent Long Nose Plier w/Cutter, 8"
C420	Tongue and Groove Pliers, 9-1/2"
2424	Tongue and Groove Pliers, 4-1/2"
2426	Tongue and Groove Pliers, 6-1/2"
2436	Pliers, Box Joint
C537	Slip Joint Pliers, 16"
	Duck Bill Needle Nose, 7"







MASTER MAINTENANCE SET-1/4", 3/8" & 1/2" DRIVES **SET NUMBER 122 CONTINUED**



PART NUMBER	DESCRIPTION SIZ
9G85101	Screw Extractor, #1
9685102	Screw Extractor, #2
G85103	Screw Extractor, #3
G85104	Screw Extractor, #4
G85105	Screw Extractor, #5
H1221S	Retaining Ring Plier w/Adjustable Stop
H1234	Retaining Ring Plier w/Replaceable Tips
M472	Pinch Bar, 3/4" x 24"
M482	Rolling Head Pry Bar, 1/2" × 16"
M483	Rolling Head Pry Bar, 5/8" x 18"
P6716S	Aviation Snips, Cuts Straight, Yellow, 10"
V10CR	Curved Jaw Locking Pliers, 10"
V6LN	Long Nose Locking Pliers, w/Wire Cutter, 6"
V7R	Straight Jaw Locking Pliers
P127S	Metal Cutting Snips, Straight—10"









INTERMEDIATE SET

INTERMEDIATE SET-1/4", 3/8", 1/2" & 3/4" DRIVES

SET NUMBER 126

WRIGHTTOOL.COM

255 Pieces. See Page 18 for photograph.

DESCRIPTION	SIZE
NCHES	
Combination Open End Flare Nut Wrench	3/8"
Combination Open End Flare Nut Wrench	7/16"
Combination Open End Flare Nut Wrench	1/2"
Combination Open End Flare Nut Wrench	9/16"
Combination Open End Flare Nut Wrench	5/8"
Combination Open End Flare Nut Wrench	11/16"
Combination Open End Flare Nut Wrench	3/4"
Combination Wrench, 12 Pt.	5/16"
Combination Wrench, 12 Pt.	3/8"
Combination Wrench, 12 Pt.	7/16"
Combination Wrench, 12 Pt.	1/2"
Combination Wrench, 12 Pt.	9/16"
Combination Wrench, 12 Pt.	5/8"
Combination Wrench, 12 Pt.	11/16"
Combination Wrench, 12 Pt.	3/4"
Combination Wrench, 12 Pt.	13/16"
	7/8"
	15/16"
	1"
	1-1/16"
	1-1/8"
	1-1/4"
	1-5/16"
	1-3/8"
	1-5/0
	1-1/2"
	1/4" x 5/16"
•	3/8" x 5/16"
•	
	7/8" x 1/2"
	1/2"×9/16"
	9/16" x 5/8"
	5/8" x 3/4"
•	11/16" x 3/4
	13/16" × 7/8
Open End Wrench	15/16" x 1"
Open End Wrench	1-1/16" ×1-1/8"
12 Pt. Box Wrench—Modified Offset	3/8" x 7/16"
12 Pt. Box Wrench—Modified Offset	1/2"×9/16"
12 Pt. Box Wrench—Modified Offset	5/8"×11/16
12 Pt. Box Wrench—Modified Offset	3/4" x 13/16
E SOCKETS & ATTACHMENTS	
6 Pt. Standard Socket	3/16"
6 Pt. Standard Socket	7/32"
6 Pt. Standard Socket	1/4"
	NCHES Combination Open End Flare Nut Wrench Combination Wrench, 12 Pt. Combinat

UMBER	DESCRIPTION	SIZE
10	6 Pt. Standard Socket	5/16"
11	6 Pt. Standard Socket	11/32'
12	6 Pt. Standard Socket	3/8"
)14	6 Pt. Standard Socket	7/16"
)16	6 Pt. Standard Socket	1/2"
L18	12 Pt. Standard Socket	9/16"
102	2" Extension	
406	6" Extension	
435	Flex Handle	
442	Spinner w/female end	
475	Universal Joint	
492	Ratchet, 5-1/4"	
506	6 Pt. Deep Socket	3/16"
507	6 Pt. Deep Socket	7/32"
508	6 Pt. Deep Socket	1/4"
509	6 Pt. Deep Socket	9/32"
510	6 Pt. Deep Socket	5/16"
511	6 Pt. Deep Socket	11/32'
512	6 Pt. Deep Socket	3/8"
514	6 Pt. Deep Socket	7/16"
516	6 Pt. Deep Socket	1/2"
618	12 Pt. Deep Socket	9/16"
/8" DRIV	E SOCKETS & ATTACHMENTS	
112	12 Pt. Standard Socket	3/8"
.14	12 Pt. Standard Socket	7/16"
.16	12 Pt. Standard Socket	1/2"
118	12 Pt. Standard Socket	9/16"
120	12 Pt. Standard Socket	5/8"
L22	12 Pt. Standard Socket	11/16
L24	12 Pt. Standard Socket	3/4"
126	12 Pt. Standard Socket	13/16
L28	12 Pt. Standard Socket	7/8"
204	Hex Bit Socket	1/8"
205	Hex Bit Socket	5/32"
206	Hex Bit Socket	3/16"
207	Hex Bit Socket	7/32"
208	Hex Bit Socket	1/4"
210	Hex Bit Socket	5/16"
212	Hex Bit Socket	3/8"
308	8 Pt. Standard Socket	1/4"
310	8 Pt. Standard Socket	5/16"
312	8 Pt. Standard Socket	3/8"
103	3" Extension	
105	5" Extension	
412	12" Extension	
126	Ratchet, 7" Knurled Grip	
135	Flex Handle	
445L	Speeder, 14-1/2"	
175	Universal	
512 512	12 Pt. Deep Socket	3/8"
514	12 Pt. Deep Socket	7/16"
514 516	12 Pt. Deep Socket	1/2"
518	12 Pt. Deep Socket	
520	12 Pt. Deep Socket	9/16" 5/8"
520		-
	12 Pt. Deep Socket	11/16"
24	12 Pt. Deep Socket	3/4"

PART NUMBER	DESCRIPTION	SIZE
3626	12 Pt. Deep Socket	13/16"
3628	12 Pt. Deep Socket	7/8"
3714	12 Pt. Flex Socket	
	12 Pt. Flex Socket	7/16"
3716		1/2"
3718	12 Pt. Flex Socket	9/16"
3720	12 Pt. Flex Socket	5/8"
3722	12 6 Pt. Flex Socket	11/16"
3724	12 Pt. Flex Socket	3/4"
	E SOCKETS & ATTACHMENTS	0.40%
4112	12 Pt. Standard Socket	3/8"
4114	12 Pt. Standard Socket	7/16"
4116	12 Pt. Standard Socket	1/2"
4118	12 Pt. Standard Socket	9/16"
4120	12 Pt. Standard Socket	5/8"
4122	12 Pt. Standard Socket	11/16"
4124	12 Pt. Standard Socket	3/4"
4126	12 Pt. Standard Socket	13/16"
4128	12 Pt. Standard Socket	7/8"
4130	12 Pt. Standard Socket	15/16"
4132	12 Pt. Standard Socket	1"
4134	12 Pt. Standard Socket	1-1/16"
4136	12 Pt. Standard Socket	1-1/8"
4140	12 Pt. Standard Socket	1-1/4"
4216	Hex Bit Socket	1/2"
4218	Hex Bit Socket	9/16"
4220	Hex Bit Socket	5/8"
4402	2" Extension	
4405	5" Extension	
4410	10" Extension	
4426	Ratchet, 10-1/2" Series 400, Knurled (Grip
4435	Flex Handle	
4445L	Speeder	
4475	Universal	
4478	Micro-Adjustable Torque Wrench, 30-3	250 Ft. Lbs.
4616	12 Pt. Deep Socket	1/2"
4618	12 Pt. Deep Socket	9/16"
4620	12 Pt. Deep Socket	5/8"
4622	12 Pt. Deep Socket	11/16"
4624	12 Pt. Deep Socket	3/4"
4626	12 Pt. Deep Socket	13/16"
4628	12 Pt. Deep Socket	7/8"
	•	
4630	12 Pt. Deep Socket	15/16"
4632	12 Pt. Deep Socket	1"
4634	12 Pt. Deep Socket	1-1/16"
4636	12 Pt. Deep Socket	1-1/8"
4640	12 Pt. Deep Socket	1-1/4"
	E SOCKETS & ATTACHMENTS	
6128	12 Pt. Standard Socket	7/8"
6130	12 Pt. Standard Socket	15/16"
6132	12 Pt. Standard Socket	1"
6134	12 Pt. Standard Socket	1-1/16"
6136	12 Pt. Standard Socket	1-1/8"
	12 Pt. Standard Socket	1-1/4"
6140		1 5 (1 0)
	12 Pt. Standard Socket	1-5/16'
6142	12 Pt. Standard Socket 12 Pt. Standard Socket	1-5/16
6140 6142 6144 6146		









INTERMEDIATE SET-1/4", 3/8", 1/2" & 3/4" DRIVES SET NUMBER 126 CONTINUED

* *	* *	*
MADE	IN	USA
V	Û	

PART NUMBER	DESCRIPTION	SIZE	NUMBER	DESCR
6152	12 Pt. Standard Socket	1-5/8"	9592	Pin Pur
6156	12 Pt. Standard Socket	1-3/4"	9594	Pin Pun
6158	12 Pt. Standard Socket	1-13/16"	9600	Cold Ch
6160	12 Pt. Standard Socket	1-7/8"	9602	Cold Ch
6164	12 Pt. Standard Socket	2"	9603	Cold Ch
6400	Ratchet		9613	Cold Ch
6408	8" Extension		9623	Round
6416	16" Extension		9685	Punch
6435	Flex Handle		9AC06	Adjusta
6443	Sliding T		9AC08	Adjusta
SERVICE 1			9AC10	Adjusta
9023	Dead Blow Hammer with Super Grip	, 1 L b.	9AC12	Adjusta
9029	Brass Hammer with Super Grip, 2.5	Lbs.	9C317	Long N
90404B	Deep Throat Forged Steel Body Clar	nps, 4", 2 each	9C326	Long N
9042	Ball Peen Hammer, Fiberglass Hand	lle, 16 Oz.	9C337	Pliers, L
9045	Ball Peen Hammer, Fiberglass Hand	lle, 32 Oz.	9C367	Linesm
9101	Phillips Screwdriver #2–1-1/2"		9C357	Pliers, E
9103	Phillips Screwdriver #0-3"		9C388	Bent Lo
9104	Phillips Screwdriver #1—3"		90430	Tonque
9105	Phillips Screwdriver #2-4"		9C436	Pliers, I
9108	Phillips Screwdriver #2-6"		9C460	Tonque
9109	Phillips Screwdriver #4-8"		90537	Slip Joi
9122	Round Shank Screwdriver, 1/4"—1-	1/2"	90718	Duck Bi
9132	Square Shank Screwdriver, 1/4"—4		9695202	Screw B
9133	Square Shank Screwdriver, 1/4"—6		9H1234	Retaini
9134	Square Shank Screwdriver, 5/16"—	6"	9M482	Rolling
9135	Square Shank Standard Tip, 3/8"—8	3"	9P6716L	Aviatio
9137	Square Standard Tip 3/8"—12"		9V10CR	Curved
9181	Two-in-One Flip Screwdriver w/Poc and 5/32" Slotted Blades. OAL 4-3/4		9V20R	Locking
9184	Offset Screwdriver, 5/16"		9V7R	Straigh
9220	Hollow Shaft Nut Driver, 3/16"		9E69211	Fractio
9221	Hollow Shaft Nut Driver, 7/32"		9M42007	Domina
9222	Hollow Shaft Nut Driver, 1/4"			
9223	Hollow Shaft Nut Driver, 9/32"			
9224	Hollow Shaft Nut Driver, 5/16"			
9225	Hollow Shaft Nut Driver, 11/32"			
9226	Hollow Shaft Nut Driver, 3/8"			
9381	Ratcheting Box Wrench, 6 Pt., 1/4":	x 5/16"		
9381	Ratcheting Box Wrench, 6 Pt., 1/4 3			
9383	Ratcheting Box Wrench, 6 Pt., 1/2":			
9384	Ratcheting Box Wrench, 12 Pt., 5/8			
9386	Ratcheting Box Wrench, 12 Pt., 3/4	x //8		
9R31010	RIDGID Pipe Wrench, 10"			
9R31020	RIDGID Pipe Wrench, 14"			
9R31025	RIDGID Pipe Wrench, 18"			
9471	Stripper/Crimper/Cutter, 10-20 AW	G		
9507	Tape Measure, 3/4" x 16'			
9523	Hacksaw			
9526	Utility Knife			
9538	Center Punch, 3/8" x 5"			
9556	Starter Punch, 3/16" x 5"			
9557	Starter Punch, 1/4" x 5"			
9558	Starter Punch, 5/16" x 4-1/4"			
3330				
9576	Punch Bar, 5/8" x 18"			

ART UMBER	DESCRIPTION SIZE
592	Pin Punch, 1/8" x 4-3/4"
594	Pin Punch, 3/16" x 5-1/4"
600	Cold Chisel, 1/4" × 5"
602	Cold Chisel, 3/8" × 5-1/2"
603	Cold Chisel, 1/2" × 6"
613	Cold Chisel, 5/16"
623	Round Nose Chisel, 5/16" x 6-1/4"
685	Punch & Chisel Holder
AC06	Adjustable Wrench, 6"
AC08	Adjustable Wrench, 8"
AC10	Adjustable Wrench, 10"
AC12	Adjustable Wrench, 12"
C317	Long Nose Pliers w/Side Cutter, 7-1/2"
C326	Long Nose Pliers w/Side Cutter, 6"
C337	Pliers, Lap Joint
C367	Linesman's Round Nose Pliers, 7-1/2"
C357	Pliers, End Cutting, 7"
C388	Bent Long Nose Pliers w/Cutter, 8"
C430	Tongue and Groove Pliers, 10"
C436	Pliers, Box Joint, 6"
C460	Tongue and Groove Pliers, 16"
C537	Slip Joint Pliers, 7"
C718	Duck Bill Needle Nose, 7"
G95202	Screw Extractor Set—5 Pieces
H1234	Retaining Ring Pliers w/Replaceable Tips
M482	Rolling Head Pry Bar, 1/2" x 16"
P6716L	Aviation Snips, Cuts Left, Red, 10"
V10CR	Curved Jaw Locking Pliers, 10"
V2OR	Locking Chain Clamp RIDGID Pipe Wrench, 11"
V7R	Straight Jaw Locking Pliers, 7"
E69211	Fractional L-Key Set, Short Arm in Pouch—11 Pieces
M42007	Dominator Carbon Scraper, 1-1/2"







INTERMEDIATE SET

INTERMEDIATE SET-1/4", 3/8" & **I/2" DRIVES**

SET NUMBER 131

WRIGHTTOOL.COM

218 Pieces. See Page 19 for photograph.

PART NUMBER	DESCRIPTION	SIZE
FLAT WRE	NCHES	
1040	Combination Open End Flare Nut Wrench	3/8"
1042	Combination Open End Flare Nut Wrench	7/16"
1044	Combination Open End Flare Nut Wrench	1/2"
1046	Combination Open End Flare Nut Wrench	9/16"
1048	Combination Open End Flare Nut Wrench	5/8"
1050	Combination Open End Flare Nut Wrench	11/16"
1052	Combination Open End Flare Nut Wrench	3/4"
1110	Combination Wrench, 12 Pt.	5/16"
1112	Combination Wrench, 12 Pt.	3/8"
1114	Combination Wrench, 12 Pt.	7/16"
1116	Combination Wrench, 12 Pt.	1/2"
1118	Combination Wrench, 12 Pt.	9/16"
1120	Combination Wrench, 12 Pt.	5/8"
1122	Combination Wrench, 12 Pt.	11/16"
1124	Combination Wrench, 12 Pt.	3/4"
1126	Combination Wrench, 12 Pt.	13/16"
1128	Combination Wrench, 12 Pt.	7/8"
1130	Combination Wrench, 12 Pt.	15/16"
1132	Combination Wrench, 12 Pt.	1"
1134	Combination Wrench, 12 Pt.	1-1/16"
1136	Combination Wrench, 12 Pt.	1-1/8"
1140	Combination Wrench, 12 Pt.	1-1/4"
1310	Open End Wrench	1/4" x 5/16"
1312	Open End Wrench	3/8" x 5/16"
1316	Open End Wrench	7/8"×1/2"
1318	Open End Wrench	1/2" x 9/16"
1320	Open End Wrench	9/16" x 5/8"
1324	Open End Wrench	5/8" x 3/4"
1325	Open End Wrench	11/16" x 3/4"
1329	Open End Wrench	13/16" x 7/8"
1332	Open End Wrench	15/16" x 1"
1336	Open End Wrench	1-1/16" ×1-1/8"
1/4" DRIVE	SOCKETS & ATTACHMENTS	×1 1/0
2006	6 Pt. Standard Socket	3/16"
2007	6 Pt. Standard Socket	7/32"
2008	6 Pt. Standard Socket	1/4"
2009	6 Pt. Standard Socket	9/32"
2010	6 Pt. Standard Socket	5/16"
2011	6 Pt. Standard Socket	11/32"
2012	6 Pt. Standard Socket	3/8"
2014	6 Pt. Standard Socket	7/16"
2016	6 Pt. Standard Socket	1/2"
2118	12 Pt. Standard Socket	9/16"
2402	2" Extension	-,_0
2406	6" Extension	
2435	Flex Handle	
L-133		

UMBER	DESCRIPTION	SIZE
142	Spinner w/female end	
175	Universal Joint	
192	Ratchet, 5-1/4"	
506	6 Pt. Deep Socket	3/16"
507	6 Pt. Deep Socket	7/32"
508	6 Pt. Deep Socket	1/4"
09	6 Pt. Deep Socket	9/32"
510	6 Pt. Deep Socket	5/16"
511	6 Pt. Deep Socket	11/32"
512	6 Pt. Deep Socket	3/8"
514	6 Pt. Deep Socket	7/16"
516	6 Pt. Deep Socket	1/2"
518	12 Pt. Deep Socket	9/16"
	E SOCKETS & ATTACHMENTS	
12	12 Pt. Standard Socket	3/8"
.14	12 Pt. Standard Socket	7/16"
.16	12 Pt. Standard Socket	1/2"
.18	12 Pt. Standard Socket	9/16"
.20	12 Pt. Standard Socket	5/8"
.22	12 Pt. Standard Socket	11/16"
.24	12 Pt. Standard Socket	3/4"
.26	12 Pt. Standard Socket	13/16
28	12 Pt. Standard Socket	7/8"
04	Hex Bit Socket	1/8"
05	Hex Bit Socket	5/32"
06	Hex Bit Socket	3/16"
207	Hex Bit Socket	7/32"
208	Hex Bit Socket	1/4"
210	Hex Bit Socket	5/16"
212	Hex Bit Socket	3/8"
08	8 Pt. Standard Socket	1/4"
10	8 Pt. Standard Socket	5/16"
12	8 Pt. Standard Socket	3/8"
03	3" Extension	
05	5" Extension	
12	12" Extension	
26	Ratchet, 7" Knurled Grip	
35	Flex Handle	
45L	Speeder, 14-1/2"	
175	Universal	
12	12 Pt. Deep Socket	3/8"
14	12 Pt. Deep Socket	7/16"
	12 Pt. Deep Socket	
16		1/2"
18	12 Pt. Deep Socket	9/16"
20	12 Pt. Deep Socket	5/8"
22	12 Pt. Deep Socket	11/16
24	12 Pt. Deep Socket	3/4"
26	12 Pt. Deep Socket	13/16"
28	12 Pt. Deep Socket	7/8"
L4	12 Pt. Flex Socket	7/16"
16	12 Pt. Flex Socket	1/2"
'18	12 Pt. Flex Socket	9/16"
20	12 Pt. Flex Socket	5/8"
24	12 Pt. Flex Socket	3/4"
2" DRIV	E SOCKETS & ATTACHMENTS	
12	12 Pt. Standard Socket	3/8"
14	12 Pt. Standard Socket	7/16"

PART NUMBER	DESCRIPTION	SIZE
4116	12 Pt. Standard Socket	1/2"
4118	12 Pt. Standard Socket	9/16"
4120	12 Pt. Standard Socket	5/8"
4122	12 Pt. Standard Socket	11/16"
4124	12 Pt. Standard Socket	3/4"
4126	12 Pt. Standard Socket	13/16"
4128	12 Pt. Standard Socket	7/8"
4130	12 Pt. Standard Socket	15/16"
4132	12 Pt. Standard Socket	1"
4134	12 Pt. Standard Socket	1-1/16"
4136	12 Pt. Standard Socket	1-1/8"
4140	12 Pt. Standard Socket	1-1/4"
4216	Hex Bit Socket	1/2"
4218	Hex Bit Socket	9/16"
4220	Hex Bit Socket	5/8"
4402	2" Extension	-,-
4405	5" Extension	
4410	10" Extension	
4410	Ratchet, 10-1/2" Series 400, Knurle	d Grin
4426	Flex Handle	a onp
4435 4445L		
	Speeder	
4475	Universal	1/0"
4616	12 Pt. Deep Socket	1/2"
4618	12 Pt. Deep Socket	9/16"
4620	12 Pt. Deep Socket	5/8"
4622	12 Pt. Deep Socket	11/16"
4624	12 Pt. Deep Socket	3/4"
4626	12 Pt. Deep Socket	13/16"
4628	12 Pt. Deep Socket	7/8"
4630	12 Pt. Deep Socket	15/16"
4632	12 Pt. Deep Socket	1"
4634	12 Pt. Deep Socket	1-1/16"
4636	12 Pt. Deep Socket	1-1/8"
4640	12 Pt. Deep Socket	1-1/4"
SERVICE	TOOLS	
9023	Dead Blow Hammer with Super Grip,	, 1 Lb.
90404B	Deep Throat Forged Steel Body Clan	nps, 2 each
9042	Ball Peen Hammer, Fiberglass Hand	le, 16 Oz.
9045	Ball Peen Hammer, Fiberglass Hand	le, 32 Oz.
9101	Phillips Screwdriver #2–1-1/2"	
9103	Phillips Screwdriver #0—3"	
9104	Phillips Screwdriver #1—3"	
9105	Phillips Screwdriver #2-4"	
9106	Phillips Screwdriver #3-6"	
9109	Phillips Screwdriver #4-8"	
9122	Round Shank Screwdriver, 1/4"—1-3	./2"
9132	Square Shank Screwdriver, 1/4"—4"	
9134	Square Shank Screwdriver, 5/16"—6	6"
9135	Square Shank Standard Tip, 3/8"—8	
9137	Square Standard Tip 3/8"—12"	
	Two-in-One Flip Screwdriver w/Poc and 5/32" Slotted Blades. OAL 4-3/4	
9181		
	Offset Screwdriver, 5/16"	
9184		
9184 9220	Offset Screwdriver, 5/16"	
9184 9220 9221	Offset Screwdriver, 5/16" Hollow Shaft Nut Driver, 3/16"	
9181 9184 9220 9221 9222 9223	Offset Screwdriver, 5/16" Hollow Shaft Nut Driver, 3/16" Hollow Shaft Nut Driver, 7/32"	









INTERMEDIATE SET-1/4", 3/8" & 1/2" DRIVES SET NUMBER 131 CONTINUED

* * * * *	
MADE IN USA	

PART NUMBER	DESCRIPTION SIZE
9225	Hollow Shaft Nut Driver, 11/32"
9226	Hollow Shaft Nut Driver, 3/8"
9381	Ratcheting Box Wrench, 6 Pt., 1/4" x 5/16"
9382	Ratcheting Box Wrench, 6 Pt., 3/8" x 7/16"
9383	Ratcheting Box Wrench, 6 Pt., 1/2" x 9/16"
9384	Ratcheting Box Wrench, 12 Pt., 5/8" x 11/16"
9386	Ratcheting Box Wrench, 12 Pt., 3/4" x 7/8"
9R31010	RIDGID Pipe Wrench, 10"
9471	Stripper/Crimper/Cutter, 10-20 AWG
9507	Tape Measure, 3/4" × 16'
9523	Hacksaw
9526	Utility Knife
9538	Center Punch, 3/8" x 5"
9556	Starter Punch, 3/16" x 5"
9557	Starter Punch, 1/4" x 5"
9558	Starter Punch, 5/16" x 4-1/4"
9576	Punch Bar, 5/8" x 18"
9591	Pin Punch, 3/32" x 4-1/2"
9592	Pin Punch, 1/8" x 4-3/4"
9594	Pin Punch, 3/16" x 5-1/4"
9600	Cold Chisel, 1/4" x 5"
9602	Cold Chisel, 3/8" x 5-1/2"
9603	Cold Chisel, 1/2" x 6"
9613	Cape Chisel, 5/16"
9623	Round Nose Chisel, 5/16"
9685	Punch & Chisel Holder
9AC06	Adjustable Wrench, 6"
9AC08	Adjustable Wrench, 8"
9AC10	Adjustable Wrench, 10"
9C326	Long Nose Pliers w/Side Cutter, 6"
9C337	Pliers, Lap Joint
9C369	Linesman's Round Nose Pliers, 9-1/2"
9C357	Pliers, End Cutting
9C388	Bent Long Nose Pliers w/Cutter, 8"
9C430	Tongue and Groove Pliers, 10"
9C436	Pliers, Box Joint
9C537	Slip Joint Pliers, 16"
9C718	Duck Bill Needle Nose, 7"
9H1221S	Retaining Ring Pliers w/Adj. Stop & Replaceable tips
9H1234	Retaining Ring Plier w/Replaceable Tips
9V7R	Straight Jaw Locking Pliers, 7"
9V10CR	Curved Jaw Locking Pliers, 10"
9695202	Screw Extractor Set—5 Pieces
9M482	Rolling Head Pry Bar, 1/2" x 16"
9E969211	Fractional L-Key Set, Short Arm in Pouch—11 Pieces
9M42007	Dominator Carbon Scraper, 1-1/2"
9P6716L	Aviation Snips, Cuts Left, Red, 10"









GENERAL MAINTENANCE SET



SET NUMBER 136

WRIGHTTOOL.COM

134 Pieces. See Page 20 for photograph.

PART NUMBER	DESCRIPTION	SIZE
FLAT WRE	ENCHES	
1112	Combination Wrench, 12 Pt.	3/8"
1114	Combination Wrench, 12 Pt.	7/16"
1116	Combination Wrench, 12 Pt.	1/2"
1118	Combination Wrench, 12 Pt.	9/16"
1120	Combination Wrench, 12 Pt.	5/8"
1122	Combination Wrench, 12 Pt.	11/16"
1124	Combination Wrench, 12 Pt.	3/4"
1126	Combination Wrench, 12 Pt.	13/16"
1128	Combination Wrench, 12 Pt.	7/8"
1130	Combination Wrench, 12 Pt.	15/16"
1132	Combination Wrench, 12 Pt.	1"
1134	Combination Wrench, 12 Pt.	1-1/16"
1136	Combination Wrench, 12 Pt.	1-1/8"
1140	Combination Wrench, 12 Pt.	1-1/4"
1310	Open End Wrench	1/4" × 5/16"
1314	Open End Wrench	3/8" x 7/16"
1318	Open End Wrench	1/2"×9/16"
1322	Open End Wrench	5/8"×11/16"
1326	Open End Wrench	3/4" x 13/16"
1330	Open End Wrench	7/8" x 15/16"
1340	Open End Wrench	1-1/8" ×1-1/4"
51214	12 Pt. Box Wrench—Modified Offset	3/8" × 7/16"
51618	12 Pt. Box Wrench—Modified Offset	1/2"×9/16"
52022	12 Pt. Box Wrench—Modified Offset	5/8"×11/16"
52428	12 Pt. Box Wrench—Modified Offset	3/4" x 7/8"
52830	12 Pt. Box Wrench—Modified Offset	7/8" x 15/16"
	E SOCKETS & ATTACHMENTS	
2006	6 Pt. Standard Socket	3/16"
2007	6 Pt. Standard Socket	7/32"
2008	6 Pt. Standard Socket	1/4"
2009	6 Pt. Standard Socket	9/32"
2010	6 Pt. Standard Socket	5/16"
2011	6 Pt. Standard Socket	11/32"
2012	6 Pt. Standard Socket	3/8"
2014	6 Pt. Standard Socket	7/16"
2016	6 Pt. Standard Socket	1/2"
2492	Ratchet, 5-1/4"	
2441	Spinner	
	E SOCKETS & ATTACHMENTS	
3108	12 Pt. Standard Socket	1/4"
3110	12 Pt. Standard Socket	5/16"
3112	12 Pt. Standard Socket	3/8"
3114	12 Pt. Standard Socket	7/16"
3116	12 Pt. Standard Socket	1/2"
3118	12 Pt. Standard Socket	9/16"

ART IUMBER	DESCRIPTION	SIZE
120	12 Pt. Standard Socket	5/8"
122	12 Pt. Standard Socket	11/16"
3124	12 Pt. Standard Socket	3/4"
126	12 Pt. Standard Socket	13/16"
8128	12 Pt. Standard Socket	7/8"
8403	3" Extension	
8408	8" Extension	
8412	12" Extension	
8426	Ratchet, 7" Knurled Grip	
8435	Flex Handle	
3443	Sliding T	
8445L	Speeder, 14-1/2"	
475	Universal	
3512	6 Pt. Deep Socket	3/8"
8514	6 Pt. Deep Socket	7/16"
1516	6 Pt. Deep Socket	1/2"
8518	6 Pt. Deep Socket	9/16"
1520		5/8"
	6 Pt. Deep Socket	
1522	6 Pt. Deep Socket 6 Pt. Deep Socket	11/16"
1524	6 Pt. Deep Socket	3/4"
		13/16"
3528	6 Pt. Deep Socket E SOCKETS & ATTACHMENTS	7/8"
1112	12 Pt. Standard Socket	3/8"
114	12 Pt. Standard Socket 12 Pt. Standard Socket	7/16"
1116		1/2"
1118	12 Pt. Standard Socket	9/16"
1120	12 Pt. Standard Socket	5/8"
122	12 Pt. Standard Socket	11/16"
124	12 Pt. Standard Socket	3/4"
126	12 Pt. Standard Socket	13/16"
128	12 Pt. Standard Socket	7/8"
130	12 Pt. Standard Socket	15/16"
132	12 Pt. Standard Socket	1"
134	12 Pt. Standard Socket	1-1/16
136	12 Pt. Standard Socket	1-1/8"
138	12 Pt. Standard Socket	1-3/16
140	12 Pt. Standard Socket	1-1/4"
1402	2" Extension	
405	5" Extension	
1426	Ratchet, 10-1/2" Series 400, Knur	rled Grip
1435	Flex Handle	
1475	Universal	
1516	6 Pt. Deep Socket	1/2"
1518	6 Pt. Deep Socket	9/16"
1520	6 Pt. Deep Socket	5/8"
1522	6 Pt. Deep Socket	11/16"
1524	6 Pt. Deep Socket	3/4"
ERVICE		
798	Miniature Combination Wrench Se	et, 8 Pieces
032	Soft Face Hammer	
040	Ball Peen Hammer, Fiberglass Har	ıdle, 8 Oz.
041	Ball Peen Hammer, Fiberglass Har	
042	Ball Peen Hammer, Fiberglass Har	
104	Phillips Screwdriver #1-3"	
TO-1	i imiha on ewaitikei #T3	

(U)

L	*	*	*	* :	*	L
М	AD	E	1	11	JS	Ā
	Y	ĺ	L	V	7	TM

PART NUMBER	DESCRIPTION	SIZE
9132	Square Shank Screwdriver, 1/4"—4"	
9134	Square Shank Screwdriver, 5/16"—6"	
9135	Square Shank Standard Tip, 3/8"—8"	
9552	Starter Punch, 3/32"	
9553	Starter Punch, 1/8"	
9556	Starter Punch, 3/16" x 5"	
9591	Pin Punch, 3/32" x 4-1/2"	
9593	Pin Punch, 5/32"	
9594	Pin Punch, 3/16" x 5-1/4"	
9602	Cold Chisel, 3/8" x 5-1/2"	
9603	Cold Chisel, 1/2" x 6"	
9604	Cold Chisel, 5/8"	
9C317	Long Nose Pliers w/Side Cutter, 7-1/2"	
9C430	Tongue and Groove Pliers, 10"	
9C447	Cutting Pliers, Curved Diagonal, Box Join	t, 7-3/4"
9C526	Slip Joint Pliers Wire Cutting Shear, 6"	
9M482	Rolling Head Pry Bar, 1/2" x 16"	
9E10113	Fractional L-Key Set, Short Arm in Tool He —13 Pieces	older







MECHANICS SET

MECHANICS SET-1/4", 3/8" & **I/2" DRIVES**

SET NUMBER 141

WRIGHTTOOL.COM

135 Pieces. See Page 21 for photograph.

NUMBER	DESCRIPTION	SIZE
FLAT WRI	ENCHES	
1112	Combination Wrench, 12 Pt.	3/8"
1114	Combination Wrench, 12 Pt.	7/16"
1116	Combination Wrench, 12 Pt.	1/2"
1118	Combination Wrench, 12 Pt.	9/16"
1120	Combination Wrench, 12 Pt.	5/8"
1122	Combination Wrench, 12 Pt.	11/16"
1124	Combination Wrench, 12 Pt.	3/4"
1126	Combination Wrench, 12 Pt.	13/16"
1128	Combination Wrench, 12 Pt.	7/8"
1130	Combination Wrench, 12 Pt.	15/16"
1314	Open End Wrench	3/8" x 7/16"
1318	Open End Wrench	1/2" x 9/16"
1322	Open End Wrench	5/8" x 11/16
1326	Open End Wrench	3/4" x 13/16
1330	Open End Wrench	7/8" x 15/16'
1/4" DRIV	E SOCKETS & ATTACHMENTS	
2006	6 Pt. Standard Socket	3/16"
2007	6 Pt. Standard Socket	7/32"
2008	6 Pt. Standard Socket	1/4"
2009	6 Pt. Standard Socket	9/32"
2010	6 Pt. Standard Socket	5/16"
2011	6 Pt. Standard Socket	11/32"
2012	6 Pt. Standard Socket	3/8"
2014	6 Pt. Standard Socket	7/16"
2016	6 Pt. Standard Socket	1/2"
2308	8 Pt. Standard Socket	1/4"
2310	8 Pt. Standard Socket	5/16"
2312	8 Pt. Standard Socket	3/8"
2406	6" Extension	
2435	Flex Handle	
2492	Ratchet, 5-1/4"	
3/8" DRIV	E SOCKETS & ATTACHMENTS	
3008	6 Pt. Standard Socket	1/4"
3010	6 Pt. Standard Socket	5/16"
3012	6 Pt. Standard Socket	3/8"
3014	6 Pt. Standard Socket	7/16"
3016	6 Pt. Standard Socket	1/2"
3018	6 Pt. Standard Socket	9/16"
3020	6 Pt. Standard Socket	5/8"
3022	6 Pt. Standard Socket	11/16"
3024	6 Pt. Standard Socket	3/4"
3026	6 Pt. Standard Socket	13/16"
3028	6 Pt. Standard Socket	7/8"
3030	6 Pt. Standard Socket	15/16"
		1"

UMBER	DESCRIPTION	SIZE
405	5" Extension	
408	8" Extension	
426	Ratchet, 7" Knurled Grip	
435	Flex Handle, 8-1/2 Knurled Stee	l Grip
475	Universal	
508	6 Pt. Deep Socket	1/4"
510	6 Pt. Deep Socket	5/16"
512	6 Pt. Deep Socket	3/8"
514	6 Pt. Deep Socket	7/16"
516	6 Pt. Deep Socket	1/2"
518	6 Pt. Deep Socket	9/16"
520	6 Pt. Deep Socket	5/8"
522	6 Pt. Deep Socket	11/16"
524	6 Pt. Deep Socket	3/4"
526	6 Pt. Deep Socket	13/16
528	6 Pt. Deep Socket	7/8"
530	6 Pt. Deep Socket	15/16'
532	6 Pt. Deep Socket	1"
	E SOCKETS & ATTACHMENTS	
012	6 Pt. Standard Socket	3/8"
014	6 Pt. Standard Socket	7/16"
016	6 Pt. Standard Socket	1/2"
018	6 Pt. Standard Socket	9/16"
020	6 Pt. Standard Socket	5/8"
022	6 Pt. Standard Socket	11/16
024	6 Pt. Standard Socket	3/4"
1026	6 Pt. Standard Socket	13/16
1028	6 Pt. Standard Socket	7/8"
030	6 Pt. Standard Socket	15/16"
032	6 Pt. Standard Socket	1"
034	6 Pt. Standard Socket	1-1/16
036	6 Pt. Standard Socket	1-1/8"
040	6 Pt. Standard Socket	1-1/4"
405	5" Extension	
410	10" Extension	
426	Ratchet, 10-1/2" Series 400, Kn	
435	Flex Handle, 18" Knurled Steel G	rip
445L	Speeder	
475	Universal	
512	6 Pt. Deep Socket	3/8"
514	6 Pt. Deep Socket	7/16"
516	6 Pt. Deep Socket	1/2"
518	6 Pt. Deep Socket	9/16"
520	6 Pt. Deep Socket	5/8"
522	6 Pt. Deep Socket	11/16
524	6 Pt. Deep Socket	3/4"
526	6 Pt. Deep Socket	13/16
528	6 Pt. Deep Socket	7/8"
530	6 Pt. Deep Socket	15/16'
532	6 Pt. Deep Socket	1"
534	6 Pt. Deep Socket	1-1/16
536	6 Pt. Deep Socket	1-1/8"
540	6 Pt. Deep Socket	1-1/4"
ERVICE		
787	Miniature Combination Wrench	
042	Ball Peen Hammer, Fiberglass H	andle, 16 Oz.
7	Miniature Combination Wrench	



PART NUMBER	DESCRIPTION SIZE
9123	Round Shank Screwdriver, 1/4"—4"
9125	Round Shank Screwdriver, 5/16"—6"
9126	Round Shank Screwdriver, 3/8"—8"
9523	Hacksaw
9536	Center Punch, 1/4"
9556	Starter Punch, 3/16" x 5"
9576	Line-Up Pry Bar, 5/8" x 18"
9594	Pin Punch, 3/16" x 5-1/4"
9602	Cold Chisel, 3/8" x 5-1/2"
9604	Cold Chisel, 5/8"
AC10	Adjustable Wrench, 10"
9C326	Long Nose Pliers, 6"
9C430	Tongue and Groove Pliers, 10"
C437	Cutting Pliers, Box Joint, 7"
9E10113	Fractional L-Key Set, Short Arm in Tool Holder —13 pieces









GENERAL SERVICE SET

GENERAL SERVICE SET 1/4", 3/8" & 1/2" DRIVES

SET NUMBER 152

WRIGHTTOOL.COM

119 Pieces. See Page 22 for photograph.

3/8" 7/16" 1/2" 9/16" 5/8" 11/16" 3/4" 3/16" 7/32" 1/4" 9/32" 5/16" 11/32" 3/8" 7/16" 1/2" 1/4" 5/16" 3/8"
7/16" 1/2" 9/16" 5/8" 11/16" 3/4" 3/16" 7/32" 1/4" 9/32" 5/16" 11/32" 3/8" 7/16" 1/2" 1/2" 1/4" 5/16"
1/2" 9/16" 5/8" 11/16" 3/4" 3/16" 7/32" 1/4" 9/32" 5/16" 11/32" 3/8" 7/16" 1/2" 1/4" 5/16"
9/16" 5/8" 11/16" 3/4" 7/32" 1/4" 9/32" 5/16" 11/32" 3/8" 7/16" 1/2" 1/4" 5/16"
5/8" 11/16" 3/4" 7/32" 1/4" 9/32" 5/16" 11/32" 3/8" 7/16" 1/2" 1/4" 5/16"
11/16" 3/4" 3/16" 7/32" 1/4" 9/32" 5/16" 11/32" 3/8" 7/16" 1/2" 1/4" 5/16"
3/4" 3/16" 7/32" 1/4" 9/32" 5/16" 11/32" 3/8" 7/16" 1/2" 1/2" 1/4" 5/16"
3/16" 7/32" 1/4" 9/32" 5/16" 11/32" 3/8" 7/16" 1/2" 1/4" 5/16"
7/32" 1/4" 9/32" 5/16" 11/32" 3/8" 7/16" 1/2" 1/4" 5/16"
7/32" 1/4" 9/32" 5/16" 11/32" 3/8" 7/16" 1/2" 1/4" 5/16"
1/4" 9/32" 5/16" 11/32" 3/8" 7/16" 1/2" 1/4" 5/16"
9/32" 5/16" 11/32" 3/8" 7/16" 1/2" 1/2" 1/4" 5/16"
5/16" 11/32" 3/8" 7/16" 1/2" 1/4" 5/16"
11/32" 3/8" 7/16" 1/2" 1/4" 5/16"
3/8" 7/16" 1/2" 1/4" 5/16"
7/16" 1/2" 1/4" 5/16"
1/2" 1/4" 5/16"
1/4" 5/16"
5/16"
3/8"
3/8"
7/16"
1/2"
9/16"
5/8"
11/16"
3/4"
13/16"
7/8"
3/8"
7/16"
1/2"
9/16"
5/8"
5/8
3/4"
13/16"
10/10
7/16"

PART NUMBER	DESCRIPTION	SIZE
4118	12 Pt. Standard Socket	9/16"
4120	12 Pt. Standard Socket	5/8"
4122	12 Pt. Standard Socket	11/16"
4124	12 Pt. Standard Socket	3/4"
4126	12 Pt. Standard Socket	13/16"
4128	12 Pt. Standard Socket	7/8"
4130	12 Pt. Standard Socket	15/16"
4132	12 Pt. Standard Socket	1"
4134	12 Pt. Standard Socket	1-1/16
4136	12 Pt. Standard Socket	1-1/8"
4140	12 Pt. Standard Socket	1-1/4"
4405	5" Extension	
4426	Ratchet, 10-1/2" Series 400, Knurl	ed Grip
4435	Flex Handle, 18" Knurled Steel Grip	
4616	12 Pt. Deep Socket	1/2"
4618	12 Pt. Deep Socket	9/16"
4620	12 Pt. Deep Socket	5/8"
4622	12 Pt. Deep Socket	11/16"
4624	12 Pt. Deep Socket	3/4"
4626	12 Pt. Deep Socket	13/16"
4628	12 Pt. Deep Socket	7/8"
4630	12 Pt. Deep Socket	15/16"
SERVICE 1		10/10
E798	Miniature Combination Wrench Se	t, 8 Pieces
3042	Ball Peen Hammer, Fiberglass Han	
9105	Phillips Screwdriver #2-4"	,
9115	Cabinet Tip Screwdriver 3/16"—4"	
9123	Round Shank Screwdriver, 1/4"-4	
9125	Round Shank Screwdriver, 5/16"-	
9126	Round Shank Screwdriver, 3/8"—8	
9381	Ratcheting Box Wrench, 6 Pt., 1/4"	
9382	Ratcheting Box Wrench, 6 Pt., 3/8	
9383	Ratcheting Box Wrench, 6 Pt., 3/8	
9491	Scraper, Stiff Blade, 1-1/4"	× 3/ ±0
9491 9507	Scraper, Stiff Blade, 1-1/4" Tape Measure, 3/4" x 16'	
	Hacksaw	
9523		
9521	Carbon Steel Blades, 10 Pieces	
9535	Magnetic Pick-up Tool	
9536	Center Punch, 1/4"	
9556	Starter Punch, 3/16" x 5"	
9575	Pinch Bar, 1/2" x 4"	
9594	Pin Punch, 3/16" x 5-1/4"	
9602	Cold Chisel, 3/8" x 5-1/2"	
9604	Cold Chisel, 5/8" x 6-1/2"	
9606	Cold Chisel, 7/8" x 7-1/2"	
9AC10	Adjustable Wrench, 10"	
9C326	Long Nose Pliers, 6"	
9C430	Tongue and Groove Pliers, 10"	
9C437	Cutting Pliers, Box Joint, 7"	
9C526	Slip Joint Pliers Wire Cutting Shear	,6"
9695202	Screw Extractor Set—5 Pieces	
9V6LN	Long Nose Locking Pliers w/Wire C	utter, 6"
	Fractional L-Key Set, Short Arm in	







WARNING: COMFORT OR PLASTIC GRIPS DO NOT PROTECT AGAINST ELECTRIC SHOCK



BASIC SERVICE SET

BASIC SERVICE SET-1/4", 3/8" & **I/2" DRIVES**

SET NUMBER 161

WRIGHTTOOL.COM

97 Pieces. See Page 23 for photograph.

PART NUMBER	DESCRIPTION	SIZE
FLAT WRE		
1112	Combination Wrench, 12 Pt.	3/8"
1114	Combination Wrench, 12 Pt.	7/16"
1116	Combination Wrench, 12 Pt.	1/2"
1118	Combination Wrench, 12 Pt.	9/16"
1120	Combination Wrench, 12 Pt.	5/8"
1122	Combination Wrench, 12 Pt.	11/16"
1124	Combination Wrench, 12 Pt.	3/4"
1314	Open End Wrench	3/8" x 7/16"
1318	Open End Wrench	1/2"×9/16"
1322	Open End Wrench	5/8"×11/16"
1326	Open End Wrench	3/4" × 9/16"
1020	E SOCKETS & ATTACHMENTS	3/4 × 3/10
2006	6 Pt. Standard Socket	3/16"
2000	6 Pt. Standard Socket	7/32"
2008	6 Pt. Standard Socket	1/4"
2009	6 Pt. Standard Socket	9/32"
2010	6 Pt. Standard Socket	5/16"
2011	6 Pt. Standard Socket	11/32"
2012	6 Pt. Standard Socket	3/8"
2014	6 Pt. Standard Socket	7/16"
2016	6 Pt. Standard Socket	1/2"
2308	8 Pt. Standard Socket	1/4"
2310	8 Pt. Standard Socket	5/16"
2310	8 Pt. Standard Socket	3/8"
2312	Flex Handle	3/0
	E SOCKETS & ATTACHMENTS	
3012	6 Pt. Standard Socket	3/8"
3014	6 Pt. Standard Socket	7/16"
3016	6 Pt. Standard Socket	1/2"
3018	6 Pt. Standard Socket	9/16"
3120	12 Pt. Standard Socket	5/8"
3122	12 Pt. Standard Socket	11/16"
3124	12 Pt. Standard Socket	3/4"
3126	12 Pt. Standard Socket	13/16"
3128	12 Pt. Standard Socket	7/8"
3405	5" Extension	//0
3405	o Extendion	
3435	Ratchet, 7" Knurled Grip Flex Handle	
3435		
3452	Adaptor, 3/8" F x 1/4" M Universal	
		2.07
3512	6 Pt. Deep Socket	3/8"
3514	6 Pt. Deep Socket	7/16"
3516	6 Pt. Deep Socket	1/2"
3518	6 Pt. Deep Socket	9/16"
3520	6 Pt. Deep Socket	5/8"
3522	6 Pt. Deep Socket	11/16"
3524	6 Pt. Deep Socket	3/4"

NUMBER	DESCRIPTION	SIZE		
3526	6 Pt. Deep Socket	13/16"		
/2" DRIV	E SOCKETS & ATTACHMENTS			
4114	12 Pt. Standard Socket	7/16"		
116	12 Pt. Standard Socket	1/2"		
4118	12 Pt. Standard Socket	9/16"		
4120	12 Pt. Standard Socket	5/8"		
1122	12 Pt. Standard Socket	11/16"		
4124	12 Pt. Standard Socket	3/4"		
1126	12 Pt. Standard Socket	13/16"		
128	12 Pt. Standard Socket	7/8"		
4130	12 Pt. Standard Socket	15/16"		
4132	12 Pt. Standard Socket	1"		
4134	12 Pt. Standard Socket	1-1/16		
136	12 Pt. Standard Socket	1-1/8"		
1140	12 Pt. Standard Socket	1-1/4"		
1405	5" Extension			
1426	Ratchet, 10-1/2" Series 400, Knurl	ed Grip		
435	Flex Handle, 18" Knurled Steel Grip			
1475	Universal Joint			
ERVICE	rools			
787	Miniature Combination Wrench Set	t, 10 Pieces		
042	Ball Peen Hammer, Fiberglass Handle, 16 Oz.			
105	Phillips Screwdriver #2-4"			
123	Round Shank Screwdriver, 1/4"—4"			
125	Round Shank Screwdriver, 5/16"—	Round Shank Screwdriver, 5/16"—6"		
9126	Round Shank Screwdriver, 3/8"—8			
1536	Center Punch, 1/4"			
9556	Starter Punch, 3/16" x 5"			
9594	Pin Punch, 3/16" x 5-1/4"			
602	Cold Chisel, 3/8" x 5-1/2"			
9604	Cold Chisel, 5/8" x 6-1/2"			
9C430	Tongue and Groove Pliers, 10"			
E10113	Fractional L-Key Set, Short Arm in	Fool Holder—13 F		











STARTER SET

STARTER SET-3/8" & I/2" DRIVES

SET NUMBER 166

WRIGHTTOOL.COM

96 Pieces. See Page 24 for photograph.

NUMBER	DESCRIPTION	SIZE
FLAT WR	ENCHES	
1110	Combination Wrench, 12 Pt.	5/16"
1112	Combination Wrench, 12 Pt.	3/8"
1114	Combination Wrench, 12 Pt.	7/16"
1116	Combination Wrench, 12 Pt.	1/2"
1118	Combination Wrench, 12 Pt.	9/16"
1120	Combination Wrench, 12 Pt.	5/8"
1122	Combination Wrench, 12 Pt.	11/16"
1124	Combination Wrench, 12 Pt.	3/4"
1126	Combination Wrench, 12 Pt.	13/16"
1128	Combination Wrench, 12 Pt.	7/8"
1130	Combination Wrench, 12 Pt.	15/16"
1132	Combination Wrench, 12 Pt.	1"
1134	Combination Wrench, 12 Pt.	1-1/16"
1136	Combination Wrench, 12 Pt.	1-3/16"
1140	Combination Wrench, 12 Pt.	1-1/4"
3/8" DRIV	VE SOCKETS & ATTACHMENTS	
3112	12 Pt. Standard Socket	3/8"
3114	12 Pt. Standard Socket	7/16"
3116	12 Pt. Standard Socket	1/2"
3118	12 Pt. Standard Socket	9/16"
3120	12 Pt. Standard Socket	5/8"
3122	12 Pt. Standard Socket	11/16"
3124	12 Pt. Standard Socket	3/4"
3126	12 Pt. Standard Socket	13/16"
3128	12 Pt. Standard Socket	7/8"
3403	3" Extension	110
3412	12" Extension	
3426	Ratchet, 7" Knurled Grip	
3435	Flex Handle, 8-1/2" Knurled Steel Grip	
3435 3445L	Speeder	
3475	Universal	
	VE SOCKETS & ATTACHMENTS	
4112	12 Pt. Standard Socket	3/8"
4114	12 Pt. Standard Socket	7/16"
4116	12 Pt. Standard Socket	1/2"
4118	12 Pt. Standard Socket	9/16"
4119	12 Pt. Standard Socket	19/32"
4120	12 Pt. Standard Socket	5/8"
4121	12 Pt. Standard Socket	21/32"
4122	12 Pt. Standard Socket	11/16"
4124	12 Pt. Standard Socket	3/4"
4125	12 Pt. Standard Socket	25/32"
4126	12 Pt. Standard Socket	13/16"
4128	12 Pt. Standard Socket	7/8"
4130	12 Pt. Standard Socket	15/16"
4131	12 Pt. Standard Socket	31/32"
4132	12 Pt. Standard Socket	1"
4134	12 Pt. Standard Socket	1-1/16"

PART NUMBER	DESCRIPTION	SIZE
4136	12 Pt. Standard Socket	1-1/8"
4138	12 Pt. Standard Socket	1-3/16
4140	12 Pt. Standard Socket	1-1/4"
4402	2" Extension	
4405	5" Extension	
4410	10" Extension	
4426	Ratchet, 10-1/2" Series 400, Knurled Grip	
4435	Flex Handle, 18" Knurled Steel Grip	
4445L	Speeder	
4475	Universal	
SERVICE 1	TOOLS	
9023	Dead Blow Hammer with Super Grip, 1 Lb.	
9042	Ball Peen Hammer, Fiberglass Handle, 16 Oz.	
9104	Phillips Screwdriver, #1-3"	
9105	Phillips Screwdriver #2-4"	
9106	Phillips Screwdriver #3—6"	
9162	Cabinet Tip Screwdriver, 3/16"—3"	
9122	Round Shank Screwdriver, 1/4"—1-1/2"	
9132	Square Shank Screwdriver, 1/4"—4"	
9134	Square Shank Screwdriver, 5/16"—6"	
9135	Square Shank Screwdriver, 3/8"—8"	
9M42007	Dominator Carbon Scraper, 1-1/2"	
9523	Hacksaw	
9538	Center Punch, 3/8"	
9556	Starter Punch, 3/16" x 5"	
9557	Starter Punch, 1/4"	
9558	Starter Punch, 5/16"	
9591	Pin Punch, 3/32"	
9592	Pin Punch, 1/8"	
9594	Pin Punch, 3/16"	
9600	Cold Chisel, 1/4"	
9602	Cold Chisel, 3/8"	
9603	Cold Chisel, 1/2"	
9613	Cape Chisel, 5/16"	
9623	Round Nose Chisel, 5/16"	
9685	Punch & Chisel Holder w/3-Flute Handle	
9AC06	Adjustable Wrench, Chrome, 6"	
9AC10	Adjustable Wrench, Chrome, 10"	
9C326	Long Nose Pliers w/Side Cutter, 6"	
9C337	Lap Joint Pliers, 7"	
9C430	Tongue and Groove Pliers, 10"	
9C537	Slip Joint Pliers, 7"	
9V7R	Straight Jaw Locking Pliers, 7"	
9P6716L	Aviation Snips, Cuts Left, Red, 10"	

(U)











APPRENTICE SET

APPRENTICE SET-3/8" DRIVE

SET NUMBER 171

WRIGHTTOOL.COM

53 Pieces. See Page 25 for photograph.

NUMBER	DESCRIPTION	SIZE
FLAT WRE	NCHES	
1112	Combination Wrench, 12 Pt.	3/8"
1114	Combination Wrench, 12 Pt.	7/16"
1116	Combination Wrench, 12 Pt.	1/2"
1118	Combination Wrench, 12 Pt.	9/16"
1120	Combination Wrench, 12 Pt.	5/8"
1122	Combination Wrench, 12 Pt.	11/16"
1124	Combination Wrench, 12 Pt.	3/4"
126	Combination Wrench, 12 Pt.	13/16"
1128	Combination Wrench, 12 Pt.	7/8"
130	Combination Wrench, 12 Pt.	15/16"
3/8" DRIV	E SOCKETS & ATTACHMENTS	
3012	6 Pt. Standard Socket	3/8"
3014	6 Pt. Standard Socket	7/16"
3016	6 Pt. Standard Socket	1/2"
3018	6 Pt. Standard Socket	9/16"
3120	12 Pt. Standard Socket	5/8"
3122	12 Pt. Standard Socket	11/16"
3124	12 Pt. Standard Socket	3/4"
3126	12 Pt. Standard Socket	13/16"
3128	12 Pt. Standard Socket	7/8"
3403	3" Extension	110
3405	5" Extension	
3412	12" Extension	
8426	Ratchet, 7" Knurled Grip	
8435	Flex Handle	
3475	Universal	
		0.401
3512	6 Pt. Deep Socket	3/8"
3514	6 Pt. Deep Socket	7/16"
3516	6 Pt. Deep Socket	1/2"
3518	6 Pt. Deep Socket	9/16"
3520	6 Pt. Deep Socket	5/8"
3522	6 Pt. Deep Socket	11/16"
3524	6 Pt. Deep Socket	3/4"
3526	6 Pt. Deep Socket	13/16"
3712	12 Pt. Flex Socket	3/8"
3714	12 Pt. Flex Socket	7/16"
3716	12 Pt. Flex Socket	1/2"
3718	12 Pt. Flex Socket	9/16"
3724	12 Pt. Flex Socket	3/4"
SERVICE 1	OOLS	
9030	Soft Face Hammer, 12 Oz., 1.25"	
9042	Ball Peen Hammer, Fiberglass Handle, 16 Oz.	
9105	Phillips Screwdriver #2—4"	
9123	Round Shank Screwdriver, 1/4"—4"	
9125	Round Shank Screwdriver, 5/16"—6"	
9126	Round Shank Screwdriver, 3/8"—8"	
9536	Center Punch, 1/4"	
1556	Starter Punch, 3/16" x 5"	

DESCRIPTION	SIZE
Pin Punch, 3/16" x 5-1/4"	
Cold Chisel, 3/8" x 5-1/2"	
Cold Chisel, 5/8" x 6-1/2"	
Adjustable Wrench, 10"	
Long Nose Pliers w/Side Cutter, 6"	
Cutting Pliers, Box Joint, 7"	
	Pin Punch, 3/16" x 5-1/4" Cold Chisel, 3/8" x 5-1/2" Cold Chisel, 5/8" x 6-1/2" Adjustable Wrench, 10" Long Nose Pliers w/Side Cutter, 6"

(U)

90526 Slip Joint Pliers Wire Cutting Shears, 6"













INDUSTRIAL MAINTENANCE SET

INDUSTRIAL MAINTENANCE SET 1/4", 3/8" & 1/2" DRIVES

SET NUMBER 181

WRIGHTTOOL.COM

104 Pieces. See Page 26 for photograph.

PART NUMBER	DESCRIPTION	SIZE
FLAT WRI	ENCHES	
1108	Combination Wrench, 12 Pt.	1/4"
1110	Combination Wrench, 12 Pt.	5/16"
1112	Combination Wrench, 12 Pt.	3/8"
1114	Combination Wrench, 12 Pt.	7/16"
1116	Combination Wrench, 12 Pt.	1/2"
1118	Combination Wrench, 12 Pt.	9/16"
1120	Combination Wrench, 12 Pt.	5/8"
1122	Combination Wrench, 12 Pt.	11/16"
1124	Combination Wrench, 12 Pt.	3/4"
1126	Combination Wrench, 12 Pt.	13/16"
1128	Combination Wrench, 12 Pt.	7/8"
1130	Combination Wrench, 12 Pt.	15/16"
1132	Combination Wrench, 12 Pt.	1"
1134	Combination Wrench, 12 Pt.	1-1/16"
1136	Combination Wrench, 12 Pt.	1-1/8"
1140	Combination Wrench, 12 Pt.	1-1/4"
1310	Open End Wrench	1/4" × 5/16"
1314	Open End Wrench	3/8" x 7/16"
1318	Open End Wrench	1/2" x 9/16"
1322	Open End Wrench	5/8" x 11/16"
1326	Open End Wrench	3/4" x 13/16"
1330	Open End Wrench	7/8"×15/16"
1340	Open End Wrench	1-1/8"×1-1/4"
1614	Flare Nut Wrench	3/8" x 7/16"
1618	Flare Nut Wrench	1/2"×9/16"
1622	Flare Nut Wrench	5/8"×11/16"
1/4" DRIV	E SOCKETS & ATTACHMENTS	
2006	6 Pt. Standard Socket	3/16"
2007	6 Pt. Standard Socket	7/32"
2008	6 Pt. Standard Socket	1/4"
2009	6 Pt. Standard Socket	9/32"
2010	6 Pt. Standard Socket	5/16"
2011	6 Pt. Standard Socket	11/32"
2012	6 Pt. Standard Socket	3/8"
2014	6 Pt. Standard Socket	7/16"
2016	6 Pt. Standard Socket	1/2"
2402	2" Extension	
2406	6" Extension	
2435	Flex Handle	
2441	Spinner	
2475	Universal Joint	
2492	Ratchet, 5-1/4"	
3/8" DRIV	E SOCKETS & ATTACHMENTS	
3112	12 Pt. Standard Socket	3/8"
3114	12 Pt. Standard Socket	7/16"
3116	12 Pt. Standard Socket	1/2"
3118	12 Pt. Standard Socket	9/16"

IUMBER	DESCRIPTION	SIZE
120	12 Pt. Standard Socket	5/8"
122	12 Pt. Standard Socket	11/16"
124	12 Pt. Standard Socket	3/4"
403	3" Extension	
408	8" Extension	
412	12" Extension	
426	Ratchet, 7" Knurled Grip	
435	Flex Handle, 8-1/2" Knurled Stee	l Grip
475	Universal	
/2" DRIV	E SOCKETS & ATTACHMENTS	
114	12 Pt. Standard Socket	7/16"
116	12 Pt. Standard Socket	1/2"
118	12 Pt. Standard Socket	9/16"
120	12 Pt. Standard Socket	5/8"
122	12 Pt. Standard Socket	11/16"
124	12 Pt. Standard Socket	3/4"
126	12 Pt. Standard Socket	13/16"
128	12 Pt. Standard Socket	7/8"
130	12 Pt. Standard Socket	15/16"
132	12 Pt. Standard Socket	1"
134	12 Pt. Standard Socket	1-1/16
136	12 Pt. Standard Socket	1-1/8"
138	12 Pt. Standard Socket	1-3/16
140	12 Pt. Standard Socket	1-3/16
		1-1/4
402	2" Extension	
405	5" Extension	
410	10" Extension	
426	Ratchet, 10-1/2" Series 400, Knu	irled Grip
435	Flex Handle	
475	Universal	
ERVICE 1		
798	Miniature Combination Wrench S	
030	Soft Face Hammer, 12 Oz., 1.25"	
042	Ball Peen Hammer, Fiberglass Ha	indle, 16 Oz.
105	Phillips Screwdriver #2-4"	
123	Round Shank Screwdriver, 1/4"-	
125	Round Shank Screwdriver, 5/16"	
126	Round Shank Screwdriver, 3/8"-	·8"
1507	Tape Measure, 3/4" x 16'	
522	Replaceable Hacksaw Blades, 12	"—24T, 10 each
523	Hacksaw	
1660	Punch & Chisel Set—6 Pieces	
ACO8	Adjustable Wrench, 8"	
AC12	Adjustable Wrench, 12"	
IC326	Long Nose Pliers w/Side Cutter, E	
C437	Box Joint Cutting Pliers, 7"	
P6716S	Aviation Snips, Cuts Straight, Yel	ow, 10"
V7R	Straight Jaw Locking Pliers, 7"	
1530	Feeler Guage SAE 25 Blade	

(U)









AIRCRAFT MECHANIC SET

AIRCRAFT MECHANIC'S STARTER SET-1/4", 3/8" & **I/2**" DRIVES

SET NUMBER 186

WRIGHTTOOL.COM

97 Pieces. See Page 27 for photograph.

NUMBER	DESCRIPTION	SIZE
FLAT WREN	CHES	
1110	Combination Wrench, 12 Pt.	5/16"
1112	Combination Wrench, 12 Pt.	3/8"
1114	Combination Wrench, 12 Pt.	7/16"
1116	Combination Wrench, 12 Pt.	1/2"
1118	Combination Wrench, 12 Pt.	9/16"
1120	Combination Wrench, 12 Pt.	5/8"
1122	Combination Wrench, 12 Pt.	11/16"
1124	Combination Wrench, 12 Pt.	3/4"
1126	Combination Wrench, 12 Pt.	13/16"
1128	Combination Wrench, 12 Pt.	7/8"
1130	Combination Wrench, 12 Pt.	15/16"
1132	Combination Wrench, 12 Pt.	1"
1134	Combination Wrench, 12 Pt.	1-1/16"
1136	Combination Wrench, 12 Pt.	1-1/8"
1140	Combination Wrench, 12 Pt.	1-1/4"
1/4" DRIVE	SOCKETS & ATTACHMENTS	
2106	12 Pt. Standard Socket	3/16"
2107	12 Pt. Standard Socket	7/32"
2108	12 Pt. Standard Socket	1/4"
2109	12 Pt. Standard Socket	9/32"
2110	12 Pt. Standard Socket	5/16"
2111	12 Pt. Standard Socket	11/32"
2112	12 Pt. Standard Socket	3/8"
2114	12 Pt. Standard Socket	7/16"
2116	12 Pt. Standard Socket	1/2"
2118	12 Pt. Standard Socket	9/16"
2402	2" Extension	
2406	6" Extension	
2441	Spinner	
2475	Universal Joint	
2492	Ratchet, 5-1/4"	
2606	12 Pt. Deep Socket	3/16"
2607	12 Pt. Deep Socket	7/32"
2608	12 Pt. Deep Socket	1/4"
2609	12 Pt. Deep Socket	9/32"
2610	12 Pt. Deep Socket	5/16"
2611	12 Pt. Deep Socket	11/32"
2612	12 Pt. Deep Socket	3/8"
2614	12 Pt. Deep Socket	7/16"
2616	12 Pt. Deep Socket	1/2"
2618	12 Pt. Deep Socket	9/16"
3/8" DRIVE	SOCKETS & ATTACHMENTS	
3112	12 Pt. Standard Socket	3/8"
3114	12 Pt. Standard Socket	7/16"
3116	12 Pt. Standard Socket	1/2"
3118	12 Pt. Standard Socket	9/16"

PART NUMBER	DESCRIPTION	SIZE
3120	12 Pt. Standard Socket	5/8"
3122	12 Pt. Standard Socket	11/16"
3124	12 Pt. Standard Socket	3/4"
3126	12 Pt. Standard Socket	13/16"
3128	12 Pt. Standard Socket	7/8"
3403	3" Extension	
3412	12" Extension	
3426	Ratchet, 7" Knurled Grip	
3435	Flex Handle, 8-1/2" Knurled Stee	el Grip
3445L	Speeder, 14-1/2"	
3454	Adaptor, 3/8" F x 1/2" M	
3475	Universal	
1/2" DRIVE SO	CKETS & ATTACHMENTS	
4528	6 Pt. Deep Socket	7/8"
SERVICE TOOL	S	
9030	Soft Face Hammer, 12 Oz., 1.25"	
9040	Ball Peen Hammer, Fiberglass H	andle, 8 Oz.
9104	Phillips Screwdriver #1—3"	
9105	Phillips Screwdriver #2-4"	
9106	Phillips Screwdriver #3-6"	
9162	Cabinet Tip Screwdriver, 3/16"—	3"
9115	Cabinet Tip Screwdriver, 3/16"—	4"
9116	Cabinet Tip Screwdriver, 3/16"—	6"
9123	Round Shank Screwdriver, 1/4"-	-4"
9125	Round Shank Screwdriver, 5/16"	-6"
9183	Offset Screwdriver, Std. Tip, 1/4'	
9466	Safety Wire Twister Pliers, 10-3,	/8"
9521	Carbon Steel Blades, 10 each	
9523	Hacksaw	
9529	Feeler Gauge, 25-Blade Metric	
9534	Flexible Magnetic Retrieving Too	l, 19-1/2"
9535	Magnetic Pick-up Tool	
9538	Center Punch, 3/8" x 5"	
9558	Starter Punch, 5/16" x 4-1/4"	
9592	Pin Punch, 1/8" x 4-3/4"	
9594	Pin Punch, 3/16" x 5-1/4"	
9603	Cold Chisel, 1/2" x 6"	
9702	Rectangular Mirror	
9AC10	Adjustable Wrench, 10"	
9C326	Long Nose Pliers w/Side Cutter, 6	3"
90420	Tongue and Groove Pliers, 9-1/2	
9C436	Pliers, Box Joint	
90526	Slip Joint Pliers Wire Cutting She	par 6"
90718	Duck Bill Needle Nose, 7"	, u, U
90716 9P6716L	Aviation Snips, Cuts Left, Red, 10	ייר
9P6716R	Aviation Snips, Cuts Right, Green	
9P6716S	Aviation Snips, Cuts Straight, Yel	IUW, LU
9V7R	Straight Jaw Locking Pliers, 7"	
9E69207	Hex Key Set, Short Arm, 7 Pieces	

(U)











METRIC ADD-ON SET

METRIC ADD-ON SET-1/4", 3/8" & 1/2" DRIVES

SET NUMBER 189

151 Pieces. See Page 28 for photograph.

NUMBER	DESCRIPTION	SIZE
FLAT WREM	ICHES	
10-10mm	3/8" Drive Metric Crowfoot Wrench	10mm
10-11mm	3/8" Drive Metric Crowfoot Wrench	11mm
10-12mm	3/8" Drive Metric Crowfoot Wrench	12mm
10-13mm	3/8" Drive Metric Crowfoot Wrench	13mm
10-14mm	3/8" Drive Metric Crowfoot Wrench	14mm
10-15mm	3/8" Drive Metric Crowfoot Wrench	15mm
10-16mm	3/8" Drive Metric Crowfoot Wrench	16mm
10-17mm	3/8" Drive Metric Crowfoot Wrench	17mm
M1018	3/8" Drive Metric Crowfoot Wrench	18mm
10-19mm	3/8" Drive Metric Crowfoot Wrench	19mm
11-06mm	Metric Combination Wrench, 12 Pt.	6mm
11-07mm	Metric Combination Wrench, 12 Pt.	7mm
11-08mm	Metric Combination Wrench, 12 Pt.	8mm
11-09mm	Metric Combination Wrench, 12 Pt.	9mm
11-10mm	Metric Combination Wrench, 12 Pt.	10mm
11-11mm	Metric Combination Wrench, 12 Pt.	11mm
11-12mm	Metric Combination Wrench, 12 Pt.	12mm
11-13mm	Metric Combination Wrench, 12 Pt.	13mm
11-14mm	Metric Combination Wrench, 12 Pt.	14mm
11-15mm	Metric Combination Wrench, 12 Pt.	15mm
11-16mm	Metric Combination Wrench, 12 Pt.	16mm
11-17mm	Metric Combination Wrench, 12 Pt.	17mm
11-18mm	Metric Combination Wrench, 12 Pt.	18mm
11-19mm	Metric Combination Wrench, 12 Pt.	19mm
11-191111 11-20mm	Metric Combination Wrench, 12 Pt. Metric Combination Wrench, 12 Pt.	20mm
11-21mm	Metric Combination Wrench, 12 Pt.	21mm
11-22mm	Metric Combination Wrench, 12 Pt.	22mm
11-23mm	Metric Combination Wrench, 12 Pt.	23mm
11-24mm	Metric Combination Wrench, 12 Pt.	24mm
11-25mm	Metric Combination Wrench, 12 Pt.	25mm
11-26mm	Metric Combination Wrench, 12 Pt.	26mm
11-27mm	Metric Combination Wrench, 12 Pt.	27mm
11-30mm	Metric Combination Wrench, 12 Pt.	30mm
11-32mm	Metric Combination Wrench, 12 Pt.	32mm
11-36mm	Metric Combination Wrench, 12 Pt.	36mm
16-11mm	Metric Flare Nut Wrench, 6 Pt.	9mm x 11mm
16-12mm	Metric Flare Nut Wrench, 6 Pt.	10mm x 12mm
16-14mm	Metric Flare Nut Wrench, 6 Pt.	13mm x 14mm
16-17mm	Metric Flare Nut Wrench, 6 Pt.	15mm x 17mm
16-21mm	Metric Flare Nut Wrench, 6 Pt.	19mm x 21mm
I/4" DRIVE		
20-04mm	6 Pt. Standard Metric Socket	4mm
20-05mm	6 Pt. Standard Metric Socket	5mm
20-06mm	6 Pt. Standard Metric Socket	6mm
20-07mm	6 Pt. Standard Metric Socket	7mm
20-08mm	6 Pt. Standard Metric Socket	8mm
20-09mm	6 Pt. Standard Metric Socket	9mm

WRIGHTTOOL.COM

PART NUMBER	DESCRIPTION	SIZE
20-10mm	6 Pt. Standard Metric Socket	10mm
20-11mm	6 Pt. Standard Metric Socket	11mm
20-12mm	6 Pt. Standard Metric Socket	12mm
20-13mm	6 Pt. Standard Metric Socket	13mm
20-14mm	6 Pt. Standard Metric Socket	14mm
25-04mm	6 Pt. Deep Metric Socket	4mm
25-05mm	6 Pt. Deep Metric Socket	5mm
25-06mm	6 Pt. Deep Metric Socket	6mm
25-07mm	6 Pt. Deep Metric Socket	7mm
25-08mm	6 Pt. Deep Metric Socket	8mm
25-09mm	6 Pt. Deep Metric Socket	9mm
25-10mm	6 Pt. Deep Metric Socket	10mm
25-11mm	6 Pt. Deep Metric Socket	11mm
25-12mm	6 Pt. Deep Metric Socket	12mm
25-13mm	6 Pt. Deep Metric Socket	13mm
3/8" DRIVE	SOCKETS & ATTACHMENTS	
30-06mm	6 Pt. Standard Metric Socket	6mm
30-07mm	6 Pt. Standard Metric Socket	7mm
31-08mm	12 Pt. Standard Metric Socket	8mm
31-09mm	12 Pt. Standard Metric Socket	9mm
31-10mm	12 Pt. Standard Metric Socket	10mm
31-11mm	12 Pt. Standard Metric Socket	11mm
31-12mm	12 Pt. Standard Metric Socket	12mm
31-13mm	12 Pt. Standard Metric Socket	13mm
31-14mm	12 Pt. Standard Metric Socket	14mm
31-15mm	12 Pt. Standard Metric Socket	15mm
31-16mm	12 Pt. Standard Metric Socket	16mm
31-17mm	12 Pt. Standard Metric Socket	17mm
31-18mm	12 Pt. Standard Metric Socket	18mm
31-19mm	12 Pt. Standard Metric Socket	19mm
31-20mm	12 Pt. Standard Metric Socket	20mm
31-21mm	12 Pt. Standard Metric Socket	21mm
31-22mm	12 Pt. Standard Metric Socket	22mm
	Metric Hex Bit Socket	
32-02.5000	Metric Hex Bit Socket	2.5mm
32-03mm	Metric Hex Bit Socket	3mm
32-04mm	Metric Hex Bit Socket	4mm
32-05mm	Metric Hex Bit Socket	5mm
32-06mm	Metric Hex Bit Socket	6mm
32-08mm	Metric Hex Bit Socket	8mm
32-10mm	Metric Hex Bit Socket	10mm
35-06mm	6 Pt. Deep Metric Socket	6mm
35-07mm	6 Pt. Deep Metric Socket	7mm
35-08mm	6 Pt. Deep Metric Socket	8mm
35-09mm	6 Pt. Deep Metric Socket	9mm
35-10mm	6 Pt. Deep Metric Socket	10mm
35-11mm	6 Pt. Deep Metric Socket	11mm
35-12mm	6 Pt. Deep Metric Socket	12mm
35-13mm	6 Pt. Deep Metric Socket	13mm
35-14mm	6 Pt. Deep Metric Socket	14mm
35-15mm	6 Pt. Deep Metric Socket	15mm
35-16mm	6 Pt. Deep Metric Socket	16mm
35-17mm	6 Pt. Deep Metric Socket	17mm
35-18mm	6 Pt. Deep Metric Socket	18mm
	6 Pt. Deep Metric Socket	19mm

PART NUMBER	DESCRIPTION	SIZE
1/2" DRIVE	SOCKETS & ATTACHMENTS	
41-09mm	12 Pt. Standard Metric Socket	9mm
41-10mm	12 Pt. Standard Metric Socket	10mm
41-11mm	12 Pt. Standard Metric Socket	11mm
41-12mm	12 Pt. Standard Metric Socket	12mm
41-13mm	12 Pt. Standard Metric Socket	13mm
41-14mm	12 Pt. Standard Metric Socket	14mm
41-15mm	12 Pt. Standard Metric Socket	15mm
41-16mm	12 Pt. Standard Metric Socket	16mm
41-17mm	12 Pt. Standard Metric Socket	17mm
41-18mm	12 Pt. Standard Metric Socket	18mm
41-19mm	12 Pt. Standard Metric Socket	19mm
41-20mm	12 Pt. Standard Metric Socket	20mm
41-21mm	12 Pt. Standard Metric Socket	21mm
41-22mm	12 Pt. Standard Metric Socket	22mm
41-23mm	12 Pt. Standard Metric Socket	23mm
41-24mm	12 Pt. Standard Metric Socket	24mm
41-25mm	12 Pt. Standard Metric Socket	25mm
41-26mm	12 Pt. Standard Metric Socket	26mm
41-27mm	12 Pt. Standard Metric Socket	27mm
41-30mm	12 Pt. Standard Metric Socket	30mm
41-32mm	12 Pt. Standard Metric Socket	32mm
41-36mm	12 Pt. Standard Metric Socket	36mm
42-12mm	Hex Bit Socket	12mm
42-14mm	Hex Bit Socket	14mm
42-17mm	Hex Bit Socket	17mm
46-09mm	12 Pt. Deep Metric Socket	9mm
46-10mm	12 Pt. Deep Metric Socket	10mm
46-11mm	12 Pt. Deep Metric Socket	11mm
46-12mm	12 Pt. Deep Metric Socket	12mm
46-13mm	12 Pt. Deep Metric Socket	13mm
46-14mm	12 Pt. Deep Metric Socket	14mm
46-15mm	12 Pt. Deep Metric Socket	15mm
46-16mm	12 Pt. Deep Metric Socket	16mm
46-17mm	12 Pt. Deep Metric Socket	17mm
46-18mm	12 Pt. Deep Metric Socket	18mm
46-19mm	12 Pt. Deep Metric Socket	19mm
46-20mm	12 Pt. Deep Metric Socket	20mm
46-21mm	12 Pt. Deep Metric Socket	21mm
46-22mm	12 Pt. Deep Metric Socket	22mm
46-24mm	12 Pt. Deep Metric Socket	24mm
46-25mm	12 Pt. Deep Metric Socket	25mm
46-26mm	12 Pt. Deep Metric Socket	26mm
SERVICE TI		liesee
9E10609	Hex Key Set, Long Arm Metric—9 P	TECES









MASTER METRIC MAINTENANCE SET

(IJ)



MASTER METRIC MAINTENANCE SET-1/4", 3/8" & 1/2" DRIVES

SET NUMBER 191

WRIGHTTOOL.COM

260 Pieces. See Page 29 for photograph.

PART NUMBER	DESCRIPTION	SIZE
FLAT WRENC	HES	
10-10mm	3/8" Drive Metric Crowfoot Wrench	10mm
10-11mm	3/8" Drive Metric Crowfoot Wrench	11mm
10-12mm	3/8" Drive Metric Crowfoot Wrench	12mm
10-13mm	3/8" Drive Metric Crowfoot Wrench	13mm
10-14mm	3/8" Drive Metric Crowfoot Wrench	14mm
10-15mm	3/8" Drive Metric Crowfoot Wrench	15mm
10-16mm	3/8" Drive Metric Crowfoot Wrench	16mm
10-17mm	3/8" Drive Metric Crowfoot Wrench	17mm
10-18mm	3/8" Drive Metric Crowfoot Wrench	18mm
10-19mm	3/8" Drive Metric Crowfoot Wrench	19mm
11-06mm	Metric Combination Wrench, 12 Pt.	6mm
11-07mm	Metric Combination Wrench, 12 Pt.	7mm
11-08mm	Metric Combination Wrench, 12 Pt.	8mm
11-09mm	Metric Combination Wrench, 12 Pt.	9mm
11-10mm	Metric Combination Wrench, 12 Pt.	10mm
11-11mm	Metric Combination Wrench, 12 Pt.	11mm
11-12mm	Metric Combination Wrench, 12 Pt.	12mm
11-13mm	Metric Combination Wrench, 12 Pt.	13mm
11-14mm	Metric Combination Wrench, 12 Pt.	14mm
11-15mm	Metric Combination Wrench, 12 Pt.	15mm
11-16mm	Metric Combination Wrench, 12 Pt.	16mm
11-17mm	Metric Combination Wrench, 12 Pt.	17mm
11-18mm	Metric Combination Wrench, 12 Pt.	18mm
11-19mm	Metric Combination Wrench, 12 Pt.	19mm
11-20mm	Metric Combination Wrench, 12 Pt.	20mm
11-21mm	Metric Combination Wrench, 12 Pt.	21mm
11-22mm	Metric Combination Wrench, 12 Pt.	22mm
11-23mm	Metric Combination Wrench, 12 Pt.	23mm
11-24mm	Metric Combination Wrench, 12 Pt.	24mm
11-25mm	Metric Combination Wrench, 12 Pt.	25mm
11-26mm	Metric Combination Wrench, 12 Pt.	26mm
11-27mm	Metric Combination Wrench, 12 Pt.	27mm
11-30mm	Metric Combination Wrench, 12 Pt.	30mm
11-32mm	Metric Combination Wrench, 12 Pt.	32mm
11-36mm	Metric Combination Wrench, 12 Pt.	36mm
16-11mm	Metric Flare Nut Wrench, 6 Pt.	9mm x 11mm
16-12mm	Metric Flare Nut Wrench, 6 Pt.	10mm x 12mm
16-14mm	Metric Flare Nut Wrench, 6 Pt.	13mm x 14mm
16-17mm	Metric Flare Nut Wrench, 6 Pt.	15mm x 17mm
16-21mm	Metric Flare Nut Wrench, 6 Pt.	19mm x 21mm
1/4" DRIVE SC	CKETS & ATTACHMENTS	
20-04mm	6 Pt. Standard Metric Socket	4mm
20-05mm	6 Pt. Standard Metric Socket	5mm
20-06mm	6 Pt. Standard Metric Socket	6mm
20-07mm	6 Pt. Standard Metric Socket	7mm
20-08mm	6 Pt. Standard Metric Socket	8mm
20-09mm	6 Pt. Standard Metric Socket	9mm

PART		
NUMBER	DESCRIPTION	SIZE
20-10mm	6 Pt. Standard Metric Socket	10mm
20-11mm	6 Pt. Standard Metric Socket	11mm
20-12mm	6 Pt. Standard Metric Socket	12mm
20-13mm	6 Pt. Standard Metric Socket	13mm
20-14mm	6 Pt. Standard Metric Socket	14mm
2402	2" Extension	
2404	4" Extension	
2406	6" Extension	
2410	10" Extension	
2492	Ratchet	
2441	Spinner	
2475	Universal Joint	
25-04mm	6 Pt. Deep Metric Socket	4mm
25-05mm	6 Pt. Deep Metric Socket	5mm
25-06mm	6 Pt. Deep Metric Socket	6mm
25-07mm	6 Pt. Deep Metric Socket	7mm
25-08mm	6 Pt. Deep Metric Socket	8mm
25-09mm	6 Pt. Deep Metric Socket	9mm
25-10mm	6 Pt. Deep Metric Socket	10mm
25-11mm	6 Pt. Deep Metric Socket	11mm
25-12mm	6 Pt. Deep Metric Socket	12mm
25-13mm	6 Pt. Deep Metric Socket	13mm
3/8" DRIVE SC	DCKETS & ATTACHMENTS	
30-06mm	6 Pt. Standard Metric Socket	6mm
30-07mm	6 Pt. Standard Metric Socket	7mm
31-08mm	12 Pt. Standard Metric Socket	8mm
31-09mm	12 Pt. Standard Metric Socket	9mm
31-10mm	12 Pt. Standard Metric Socket	10mm
31-11mm	12 Pt. Standard Metric Socket	11mm
31-12mm	12 Pt. Standard Metric Socket	12mm
31-13mm	12 Pt. Standard Metric Socket	13mm
31-14mm	12 Pt. Standard Metric Socket	14mm
31-15mm	12 Pt. Standard Metric Socket	15mm
31-16mm	12 Pt. Standard Metric Socket	16mm
31-17mm	12 Pt. Standard Metric Socket	17mm
31-18mm	12 Pt. Standard Metric Socket	18mm
31-19mm	12 Pt. Standard Metric Socket	19mm
31-20mm	12 Pt. Standard Metric Socket	20mm
31-21mm	12 Pt. Standard Metric Socket	21mm
31-22mm	12 Pt. Standard Metric Socket	22mm
32-02mm	Metric Hex Bit Socket	2mm
32-02.5mm	Metric Hex Bit Socket	2.5mm
32-03mm	Metric Hex Bit Socket	3mm
32-04mm	Metric Hex Bit Socket	4mm
32-05mm	Metric Hex Bit Socket	5mm
32-06mm	Metric Hex Bit Socket	6mm
32-08mm	Metric Hex Bit Socket	8mm
32-10mm	Metric Hex Bit Socket	10mm
	Standard Screwdriver	
3260	Socket with Bit	1/4"
3262	Standard Screwdriver Socket with Bit	3/8"
3266	Phillips Screwdriver Socket with Bit	#2
3267	Phillips Screwdriver Socket with Bit	#3
3268	Phillips Screwdriver Socket with Bit	#4
3402	2" Extension	
3403	3" Extension	
3405	5" Extension	

PART NUMBER	DESCRIPTION	SIZE
3408	8" Extension	
3412	12" Extension	
3424	24" Extension	
3426	Ratchet, 7" Knurled Grip	
3435	Flex Handle	
3443	Sliding T	
3445L	Speeder, 14-1/2"	
3452	Adaptor, 3/8" F x 1/4" M	
3454	Adaptor, 3/8" F x 1/2" M	
3475	Universal	
35-06mm	6 Pt. Deep Metric Socket	6mm
35-07mm	6 Pt. Deep Metric Socket	7mm
35-08mm	6 Pt. Deep Metric Socket	8mm
35-09mm	6 Pt. Deep Metric Socket	9mm
35-10mm	6 Pt. Deep Metric Socket	10mm
35-11mm	6 Pt. Deep Metric Socket	11mm
35-12mm	6 Pt. Deep Metric Socket	12mm
35-13mm	6 Pt. Deep Metric Socket	13mm
35-14mm	6 Pt. Deep Metric Socket	14mm
35-19mm	6 Pt. Deep Metric Socket	190000 15mm
35-16mm	6 Pt. Deep Metric Socket	16mm
35-16mm	6 Pt. Deep Metric Socket	10mm
35-18mm		
35-18mm 35-19mm	6 Pt. Deep Metric Socket	18mm
	6 Pt. Deep Metric Socket OCKETS & ATTACHMENTS	19mm
41-09mm	12 Pt. Standard Metric Socket	9mm
41-10mm	12 Pt. Standard Metric Socket	10mm
41-11mm	12 Pt. Standard Metric Socket	11mm
41-12mm	12 Pt. Standard Metric Socket	12mm
41-13mm	12 Pt. Standard Metric Socket	13mm
41-14mm	12 Pt. Standard Metric Socket	14mm
	12 Pt. Standard Metric Socket	
41-15mm		15mm
41-16mm	12 Pt. Standard Metric Socket	16mm
41-17mm	12 Pt. Standard Metric Socket	17mm
41-18mm	12 Pt. Standard Metric Socket	18mm
41-19mm	12 Pt. Standard Metric Socket	19mm
41-20mm	12 Pt. Standard Metric Socket	20mm
41-21mm	12 Pt. Standard Metric Socket	21mm
41-22mm	12 Pt. Standard Metric Socket	22mm
41-23mm	12 Pt. Standard Metric Socket	23mm
41-24mm	12 Pt. Standard Metric Socket	24mm
41-25mm	12 Pt. Standard Metric Socket	25mm
41-26mm	12 Pt. Standard Metric Socket	26mm
41-27mm	12 Pt. Standard Metric Socket	27mm
41-28mm	12 Pt. Standard Metric Socket	28mm
41-29mm	12 Pt. Standard Metric Socket	29mm
41-30mm	12 Pt. Standard Metric Socket	30mm
41-32mm	12 Pt. Standard Metric Socket	32mm
41-36mm	12 Pt. Standard Metric Socket	36mm
42-06mm	Hex Bit Socket	6mm
42-08mm	Hex Bit Socket	8mm
42-10mm	Hex Bit Socket	10mm
42-12mm	Hex Bit Socket	12mm
42-14mm	Hex Bit Socket	14mm
	Hex Bit Socket	17mm
12-1/1100		
42-17mm 4402	2" Extension	2711111







MASTER METRIC MAINTENANCE SET-1/4", 3/8" & 1/2" DRIVES **SET NUMBER 191 CONTINUED**



PART NUMBER	DESCRIPTION	SIZE
4410	10" Extension	
4420	20" Extension	
4426	Ratchet, 10-1/2" Series 400, Knurle	d Grip
4435	Flex Handle, 18" Knurled Steel Grip	
4443	Sliding T	
4445L	Speeder	
4453	Adaptor, 1/2" F x 3/8" M	
4475	Universal	
4478	Micro-Adjustable Torque Wrench, 30	I-250 Ft. Lbs
46-09mm	12 Pt. Deep Metric Socket	9mm
46-10mm	12 Pt. Deep Metric Socket	10mm
46-11mm	12 Pt. Deep Metric Socket	11mm
46-12mm	12 Pt. Deep Metric Socket	12mm
46-13mm	12 Pt. Deep Metric Socket	13mm
46-14mm	12 Pt. Deep Metric Socket	14mm
46-15mm	12 Pt. Deep Metric Socket	15mm
46-16mm	12 Pt. Deep Metric Socket	16mm
46-17mm	12 Pt. Deep Metric Socket	17mm
46-18mm	12 Pt. Deep Metric Socket	18mm
46-19mm	12 Pt. Deep Metric Socket	19mm
46-20mm	12 Pt. Deep Metric Socket	20mm
46-21mm	12 Pt. Deep Metric Socket	21mm
46-22mm	12 Pt. Deep Metric Socket	22mm
46-24mm	12 Pt. Deep Metric Socket	24mm
46-25mm	12 Pt. Deep Metric Socket	25mm
46-26mm	12 Pt. Deep Metric Socket	26mm
SERVICE TO	DLS	
9023	Dead Blow Hammer with Super Grip,	1 Lb.
9029	Brass Hammer with Super Grip, 2.5 L	.bs.
9030	Soft Face Hammer, 12 Oz., 1.25"	
9040	Ball Peen Hammer, Fiberglass Handl	e, 8 Oz.
9042	Ball Peen Hammer, Fiberglass Handl	e, 16 Oz.
9101	Phillips Screwdriver #2–1-1/2"	
9104	Phillips Screwdriver #1—3"	
9105	Phillips Screwdriver #2-4"	
9106	Phillips Screwdriver #3-6"	
9109	Phillips Screwdriver #4-8"	
9112	Cabinet Tip Screwdriver, 1/8"—3"	
9122	Round Shank Screwdriver, 1/4"—1-1	/2"
9123	Round Shank Screwdriver, 1/4"—4"	
9125	Round Shank Screwdriver, 5/16"—6'	
9126	Round Shank Screwdriver, 3/8"—8"	
9132	Square Shank Screwdriver, 1/4"—4"	
9134	Square Shank Screwdriver, 5/16"—6	
9135	Square Shank Screwdriver, 3/8"—8"	
9136	Square Shank Screwdriver, 3/8"—10	
9181	Two-in-One Flip Screwdriver w/Pock Phillips and 5/32" Slotted Blades. OA	
9184	Offset Screwdriver, 5/16"	
9236	Metric Hollow Shaft Nut Driver, 4mm	
9237	Metric Hollow Shaft Nut Driver, 4.5m	
9238	Metric Hollow Shaft Nut Driver, 5mm	
9239	Metric Hollow Shaft Nut Driver, 5.5m	
9240	Metric Hollow Shaft Nut Driver, 6mm	
9241	Metric Hollow Shaft Nut Driver, 7mm	
	Metric Hollow Shaft Nut Driver, 8mm	
9242		

WRIGHTTOOL.COM

PART NUMBER	DESCRIPTION SIZE
9245	Metric Hollow Shaft Nut Driver, 11mm
9R31020	RIDGID Pipe Wrench, 14"
9471	Stripper/Crimper/Cutter, 10-20 AWG
9481	Gasket Scraper, Blade Width 1-1/2"
9491	Scraper, Stiff Blade, 1-1/4"
9523	Hacksaw
9526	Utility Knife
9530	Feeler Gauge
9535	Magnetic Pick-up Tool
9576	Punch Bar, 5/8" x 18"
9660	Punch & Chisel Kit, 6 Pieces
9685	Punch & Chisel Holder
9AC06	Adjustable Wrench, 6"
9AC08	Adjustable Wrench, 8"
9AC10	Adjustable Wrench, 10"
9AC12	Adjustable Wrench, 12"
9C326	Long Nose Pliers w/Side Cutter, 6"
9C367	Linesman's Round Nose Pliers, 7-1/2"
9C368	Linesman's Round Nose Pliers, 9-1/2"
9C420	Tongue and Groove Pliers, 9-1/2"
9C430	Tongue and Groove Pliers, 10"
9C436	Pliers, Box Joint, 6"
9C437	Pliers, Box Joint, 7"
9C440	Tongue and Groove Pliers, 12"
9C526	Slip Joint Pliers Wire Cutting Shears, 6"
9695202	Screw Extractor Set—5 Pieces
9H1234	Retaining Ring Pliers w/Replaceable Tips
9P6716S	Aviation Snips, Cuts Straight, Yellow, 10"
9V1OR	Straight Jaw Locking Pliers, 10"
9V7R	Straight Jaw Locking Pliers, 7"
9E69210	Metric L-Key Set, Short Arm in Pouch—10 Pieces
9M42007	Dominator Carbon Scraper, 1-1/2"







METRIC SERVICE SET

METRIC SERVICE SET-1/4", 3/8" & I/2" DRIVES

SET NUMBER 195

122 Pieces. See Page 30 for photograph.

NUMBER	DESCRIPTION	SIZE
FLAT WREN	CHES	
11-09mm	Metric Combination Wrench, 12 Pt.	9mm
11-10mm	Metric Combination Wrench, 12 Pt.	10mn
11-11mm	Metric Combination Wrench, 12 Pt.	11mm
11-12mm	Metric Combination Wrench, 12 Pt.	12mn
11-13mm	Metric Combination Wrench, 12 Pt.	13mm
11-14mm	Metric Combination Wrench, 12 Pt.	14mm
11-15mm	Metric Combination Wrench, 12 Pt.	15mm
11-16mm	Metric Combination Wrench, 12 Pt.	16mm
11-17mm	Metric Combination Wrench, 12 Pt.	17mm
11-18mm	Metric Combination Wrench, 12 Pt.	18mm
11-19mm	Metric Combination Wrench, 12 Pt.	19mm
11-20mm	Metric Combination Wrench, 12 Pt.	20mn
11-21mm	Metric Combination Wrench, 12 Pt.	21mn
11-22mm	Metric Combination Wrench, 12 Pt.	22mn
11-23mm	Metric Combination Wrench, 12 Pt.	23mn
11-24mm	Metric Combination Wrench, 12 Pt.	24mm
11-25mm	Metric Combination Wrench, 12 Pt.	25mm
11-26mm	Metric Combination Wrench, 12 Pt.	26mn
11-27mm	Metric Combination Wrench, 12 Pt.	27mm
11-30mm	Metric Combination Wrench, 12 Pt.	30mn
11-32mm	Metric Combination Wrench, 12 Pt.	32mn
11-36mm	Metric Combination Wrench, 12 Pt.	36mn
	SOCKETS & ATTACHMENTS	301111
20-04mm	6 Pt. Standard Metric Socket	4mm
20-05mm	6 Pt. Standard Metric Socket	5mm
20-06mm	6 Pt. Standard Metric Socket	6mm
20-07mm	6 Pt. Standard Metric Socket	7mm
20-08mm	6 Pt. Standard Metric Socket	8mm
20-09mm	6 Pt. Standard Metric Socket	9mm
20-10mm 20-11mm	6 Pt. Standard Metric Socket	10mn
20-12mm	6 Pt. Standard Metric Socket	12mm
20-13mm	6 Pt. Standard Metric Socket	13mn
20-14mm	6 Pt. Standard Metric Socket	14mm
25-04mm	6 Pt. Deep Metric Socket	4mm
25-05mm	6 Pt. Deep Metric Socket	5mm
25-06mm	6 Pt. Deep Metric Socket	6mm
25-07mm	6 Pt. Deep Metric Socket	7mm
25-08mm	6 Pt. Deep Metric Socket	8mm
25-09mm	6 Pt. Deep Metric Socket	9mm
25-10mm	6 Pt. Deep Metric Socket	10mn
25-10mm		
25-10mm 25-11mm	6 Pt. Deep Metric Socket	11mm

WRIGHTTOOL.COM

PART NUMBER	DESCRIPTION	SIZE
	SOCKETS & ATTACHMENTS	
30-06mm	6 Pt. Standard Metric Socket	6mm
30-07mm	6 Pt. Standard Metric Socket	7mm
31-08mm	12 Pt. Standard Metric Socket	8mm
31-09mm	12 Pt. Standard Metric Socket	9mm
31-10mm	12 Pt. Standard Metric Socket	10mm
31-11mm	12 Pt. Standard Metric Socket	11mm
31-12mm	12 Pt. Standard Metric Socket	12mm
31-13mm	12 Pt. Standard Metric Socket	13mm
31-14mm	12 Pt. Standard Metric Socket	14mm
31-15mm	12 Pt. Standard Metric Socket	15mm
31-16mm	12 Pt. Standard Metric Socket	16mm
31-17mm	12 Pt. Standard Metric Socket	17mm
31-18mm	12 Pt. Standard Metric Socket	18mm
31-19mm	12 Pt. Standard Metric Socket	19mm
3403	3" Extension	
3408	8" Extension	
3412	12" Extension	
3426	Ratchet, 7" Knurled Grip	
3435	Flex Handle	
3452	Adaptor, 3/8" F x 1/4" M	
3475	Universal	
36-09mm	12 Pt. Deep Metric Socket	9mm
36-10mm	12 Pt. Deep Metric Socket	10mm
36-11mm	12 Pt. Deep Metric Socket	11mm
36-12mm	12 Pt. Deep Metric Socket	12mm
36-13mm	12 Pt. Deep Metric Socket	13mm
36-14mm	12 Pt. Deep Metric Socket	14mm
36-15mm	12 Pt. Deep Metric Socket	15mm
	SOCKETS & ATTACHMENTS	1011111
41-09mm	12 Pt. Standard Metric Socket	9mm
41-10mm	12 Pt. Standard Metric Socket	10mm
41-11mm	12 Pt. Standard Metric Socket	11mm
41-12mm	12 Pt. Standard Metric Socket	12mm
41-13mm	12 Pt. Standard Metric Socket	13mm
41-14mm	12 Pt. Standard Metric Socket	14mm
41-15mm	12 Pt. Standard Metric Socket	15mm
41-16mm	12 Pt. Standard Metric Socket	16mm
41-17mm	12 Pt. Standard Metric Socket	17mm
41-18mm	12 Pt. Standard Metric Socket	18mm
41-19mm	12 Pt. Standard Metric Socket	19mm
41-20mm	12 Pt. Standard Metric Socket	20mm
41-21mm	12 Pt. Standard Metric Socket	21mm
41-22mm	12 Pt. Standard Metric Socket	22mm
41-23mm	12 Pt. Standard Metric Socket	23mm
41-24mm	12 Pt. Standard Metric Socket	24mm
41-25mm	12 Pt. Standard Metric Socket	25mm
41-26mm	12 Pt. Standard Metric Socket	26mm
41-27mm	12 Pt. Standard Metric Socket	27mm
41-30mm	12 Pt. Standard Metric Socket	30mm
41-32mm	12 Pt. Standard Metric Socket	32mm
41-36mm	12 Pt. Standard Metric Socket	36mm
4405	5" Extension	3011111
405	10" Extension	

PART NUMBER	DESCRIPTION	SIZE
4426	Ratchet, 10-1/2" Series 400, Knurled Gri	p
4435	Flex Handle, 18" Knurled Steel Grip	
4475	Universal	
SERVICE TOO	ILS	
9032	Soft Face Hammer, 37 Oz., 1.75"	
9042	Ball Peen Hammer, Fiberglass Handle, 18	Oz.
9105	Phillips Screwdriver #2-4"	
9162	Cabinet Tip Screwdriver, 3/16"—3"	
9132	Square Shank Screwdriver, 1/4"—4"	
9134	Square Shank Screwdriver, 5/16"—6"	
9538	Center Punch, 3/8" x 5"	
9556	Starter Punch, 3/16" x 5"	
9594	Pin Punch, 3/16" x 5-1/4"	
9602	Cold Chisel, 3/8" x 5-1/2"	
9603	Cold Chisel, 1/2" x 6"	
9AC10	Adjustable Wrench, 10"	
9C317	Long Nose Pliers w/Side Cutter	
9C447	Cutting Pliers, Curved Diagonal, Box Join	t, 7-3/4"
9C526	Slip Joint Pliers Wire Cutting Shears, 6"	
9E69210	Metric L-Key Set, Short Arm in Pouch— 10 Pieces	











METRIC APPRENTICE SET

METRIC APPRENTICE SET 3/8" & I/2" DRIVES

SET NUMBER 199

WRIGHTTOOL.COM

75 Pieces Including WT1900RD Tool Box w/ Tray. See Page 31 for photograph.

PART NUMBER	DESCRIPTION	SIZE
FLAT WREND		5122
	Metric Combination Wrench, 12 Pt.	6mm
11-07mm	Metric Combination Wrench, 12 Pt.	7mm
11-08mm	Metric Combination Wrench, 12 Pt.	8mm
11-09mm	Metric Combination Wrench, 12 Pt.	9mm
11-10mm	Metric Combination Wrench, 12 Pt.	10mm
11-11mm	Metric Combination Wrench, 12 Pt.	11mm
11-12mm	Metric Combination Wrench, 12 Pt.	12mm
11-13mm	Metric Combination Wrench, 12 Pt.	13mm
11-14mm	Metric Combination Wrench, 12 Pt.	14mm
11-15mm	Metric Combination Wrench, 12 Pt.	15mm
11-16mm	Metric Combination Wrench, 12 Pt.	16mm
11-17mm	Metric Combination Wrench, 12 Pt.	17mm
11-18mm	Metric Combination Wrench, 12 Pt.	18mm
11-19mm	Metric Combination Wrench, 12 Pt.	19mm
11-20mm	Metric Combination Wrench, 12 Pt.	20mm
11-21mm	Metric Combination Wrench, 12 Pt.	21mm
11-22mm	Metric Combination Wrench, 12 Pt.	22mm
11-23mm	Metric Combination Wrench, 12 Pt.	23mm
11-24mm	Metric Combination Wrench, 12 Pt.	24mm
3/8" DRIVE S	OCKETS & ATTACHMENTS	
30-06mm	6 Pt. Standard Metric Socket	6mm
30-07mm	6 Pt. Standard Metric Socket	7mm
31-08mm	12 Pt. Standard Metric Socket	8mm
31-09mm	12 Pt. Standard Metric Socket	9mm
31-10mm	12 Pt. Standard Metric Socket	10mm
31-11mm	12 Pt. Standard Metric Socket	11mm
31-12mm	12 Pt. Standard Metric Socket	12mm
31-13mm	12 Pt. Standard Metric Socket	13mm
31-14mm	12 Pt. Standard Metric Socket	14mm
31-15mm	12 Pt. Standard Metric Socket	15mm
31-16mm	12 Pt. Standard Metric Socket	16mm
31-17mm	12 Pt. Standard Metric Socket	17mm
31-18mm	12 Pt. Standard Metric Socket	18mm
31-19mm	12 Pt. Standard Metric Socket	19mm
31-20mm	12 Pt. Standard Metric Socket	20mm
31-21mm	12 Pt. Standard Metric Socket	21mm
31-22mm	12 Pt. Standard Metric Socket	22mm
3405	5" Extension	
3426	Ratchet, 7" Knurled Grip	
	OCKETS & ATTACHMENTS	
41-09mm	12 Pt. Standard Metric Socket	9mm
41-10mm	12 Pt. Standard Metric Socket	10mm
41-11mm	12 Pt. Standard Metric Socket	11mm
41-12mm	12 Pt. Standard Metric Socket	12mm
41-13mm	12 Pt. Standard Metric Socket	13mm

PART NUMBER	DESCRIPTION	SIZE
41-14mm	12 Pt. Standard Metric Socket	14mm
41-15mm	12 Pt. Standard Metric Socket	15mm
41-16mm	12 Pt. Standard Metric Socket	16mm
41-17mm	12 Pt. Standard Metric Socket	17mm
41-18mm	12 Pt. Standard Metric Socket	18mm
41-19mm	12 Pt. Standard Metric Socket	19mm
41-20mm	12 Pt. Standard Metric Socket	20mm
41-21mm	12 Pt. Standard Metric Socket	21mm
41-22mm	12 Pt. Standard Metric Socket	22mm
41-23mm	12 Pt. Standard Metric Socket	23mm
41-24mm	12 Pt. Standard Metric Socket	24mm
41-25mm	12 Pt. Standard Metric Socket	25mm
41-26mm	12 Pt. Standard Metric Socket	26mm
41-27mm	12 Pt. Standard Metric Socket	27mm
41-30mm	12 Pt. Standard Metric Socket	30mm
41-32mm	12 Pt. Standard Metric Socket	32mm
41-36mm	12 Pt. Standard Metric Socket	36mm
4405	5" Extension	
4426	Ratchet, 10-1/2" Series 400, Knurl	ed Grip
4435	Flex Handle, 18" Knurled Steel Grip	
4475	Universal	
SERVICE TO	IOLS	
9C526	Slip Joint Pliers Wire Cutting Shears	s, 6"
9E69210	Metric L-Key Set, Short Arm in Pouc	ch—10 Pieces

(U)











INNOVATING, ENGINEERING, & FORGING TOOLS THAT EXCEED WHERE OTHERS FAIL FOR ALMOST IOO YEARS.

At Wright, our vision has always been to ensure confidence and protect those that are building our tomorrow. When orders just won't wait, you can rely on us to help you get the job done. 98% of our products ship within 36 hours, or in many cases, sooner. And when we do that, we're forging more than just tools. We're forging partnerships. We're forging respect.

FOR TOOLS YOU'LL SWEAR BY, NOT AT. VISIT WRIGHTTOOL.COM

CONNECT WITH US (f) 🖸

WRIGHT 😡



DISPLAY BOARDS

WRIGHT TOOL OFFERS A WIDE SELECTION OF DISPLAY BOARDS TO HELP YOU SHOW AND SELL WRIGHT PRODUCTS. THERE'S A DISPLAY BOARD FOR VIRTUALLY EVERY PRODUCT CATEGORY, AS WELL AS MODULAR BOARDS AND COMPONENTS THAT LET YOU CUSTOMIZE

YOUR TOOL OFFERING.



FLAT WRENCHES



WRIGHT GRIP/2.0



FRACTIONAL COMBINATION WRENCHES

D977—17 Pieces, Satin Wrenches D978—17 Pieces, Full Polish Wrenches

โม

PART NUMBER	DESCRIPTION	SIZE	PART NUMBER	DESCRIPTION	SIZE
0977			0978		
1108	Combination Wrench, 12 Pt.	1/4"	1208	Combination Wrench, 12 Pt.	1/4"
1110	Combination Wrench, 12 Pt.	5/16"	1210	Combination Wrench, 12 Pt.	5/16"
1112	Combination Wrench, 12 Pt.	3/8"	1212	Combination Wrench, 12 Pt.	3/8"
1114	Combination Wrench, 12 Pt.	7/16"	1214	Combination Wrench, 12 Pt.	7/16"
1116	Combination Wrench, 12 Pt.	1/2"	1216	Combination Wrench, 12 Pt.	1/2"
1118	Combination Wrench, 12 Pt.	9/16"	1218	Combination Wrench, 12 Pt.	9/16"
1120	Combination Wrench, 12 Pt.	5/8"	1220	Combination Wrench, 12 Pt.	5/8"
1122	Combination Wrench, 12 Pt.	11/16"	1222	Combination Wrench, 12 Pt.	11/16"
1124	Combination Wrench, 12 Pt.	3/4"	1224	Combination Wrench, 12 Pt.	3/4"
1126	Combination Wrench, 12 Pt.	13/16"	1226	Combination Wrench, 12 Pt.	13/16"
1128	Combination Wrench, 12 Pt.	7/8"	1228	Combination Wrench, 12 Pt.	7/8"
1130	Combination Wrench, 12 Pt.	15/16"	1230	Combination Wrench, 12 Pt.	15/16"
1132	Combination Wrench, 12 Pt.	1"	1232	Combination Wrench, 12 Pt.	1"
1134	Combination Wrench, 12 Pt.	1-1/16"	1234	Combination Wrench, 12 Pt.	1-1/16"
1136	Combination Wrench, 12 Pt.	1-1/8"	1236	Combination Wrench, 12 Pt.	1-1/8"
1138	Combination Wrench, 12 Pt.	1-3/16"	1238	Combination Wrench, 12 Pt.	1-3/16"
1140	Combination Wrench, 12 Pt.	1-1/4"	1240	Combination Wrench, 12 Pt.	1-1/4"

Note: Display Board measures 24" x 24". Display Header measures 24" x 5".



METRIC COMBINATION WRENCHES

D979–24 Pieces, Satin Wrenches D980–19 Pieces, Full Polish Wrenches

PART NUMBER	DESCRIPTION	SIZE
0979		
11-06mm	Metric Combination Wrench	6mm
11-07mm	Metric Combination Wrench	7mm
11-08mm	Metric Combination Wrench	8mm
11-09mm	Metric Combination Wrench	9mm
11-10mm	Metric Combination Wrench	10mm
11-11mm	Metric Combination Wrench	11mm
11-12mm	Metric Combination Wrench	12mm
11-13mm	Metric Combination Wrench	13mm
11-14mm	Metric Combination Wrench	14mm
11-15mm	Metric Combination Wrench	15mm
11-16mm	Metric Combination Wrench	16mm
11-17mm	Metric Combination Wrench	17mm
11-18mm	Metric Combination Wrench	18mm
11-19mm	Metric Combination Wrench	19mm
11-20mm	Metric Combination Wrench	20mm
11-21mm	Metric Combination Wrench	21mm
11-22mm	Metric Combination Wrench	22mm
11-23mm	Metric Combination Wrench	23mm
11-24mm	Metric Combination Wrench	24mm
11-25mm	Metric Combination Wrench	25mm
11-26mm	Metric Combination Wrench	26mm
11-27mm	Metric Combination Wrench	27mm
11-30mm	Metric Combination Wrench	30mm
11-32mm	Metric Combination Wrench	32mm

PART		
NUMBER	DESCRIPTION	SIZE
0980		
12-06mm	Metric Combination Wrench	6mm
12-07mm	Metric Combination Wrench	7mm
12-08mm	Metric Combination Wrench	8mm
12-09mm	Metric Combination Wrench	9mm
12-10mm	Metric Combination Wrench	10mm
12-11mm	Metric Combination Wrench	11mm
12-12mm	Metric Combination Wrench	12mm
12-13mm	Metric Combination Wrench	13mm
12-14mm	Metric Combination Wrench	14mm
12-15mm	Metric Combination Wrench	15mm
12-16mm	Metric Combination Wrench	16mm
12-17mm	Metric Combination Wrench	17mm
12-18mm	Metric Combination Wrench	18mm
12-19mm	Metric Combination Wrench	19mm
12-20mm	Metric Combination Wrench	20mm
12-21mm	Metric Combination Wrench	21mm
12-22mm	Metric Combination Wrench	22mm
12-23mm	Metric Combination Wrench	23mm
12-24mm	Metric Combination Wrench	24mm

Note: Display Board measures 24" x 24". Display Header measures 24" x 5".











FLAT WRENCHES





FRACTIONAL DOUBLE BOX END WRENCHES

D942–15 Pieces, 12 Pt.

(u)

PART NUMBER	DESCRIPTION	SIZE
51012	Box End Wrench, 12 Pt.	5/16" x 3/8"
51214	Box End Wrench, 12 Pt.	3/8" x 7/16"
51416	Box End Wrench, 12 Pt.	7/8" × 1/2"
51618	Box End Wrench, 12 Pt.	1/2" × 9/16"
51820	Box End Wrench, 12 Pt.	9/16" × 5/8"
52022	Box End Wrench, 12 Pt.	5/8" × 11/16"
52024	Box End Wrench, 12 Pt.	5/8" x 3/4"
52224	Box End Wrench, 12 Pt.	11/16" × 3/4"
52426	Box End Wrench, 12 Pt.	3/4" × 13/16"
52428	Box End Wrench, 12 Pt.	3/4" x 7/8"
52628	Open End Wrench	13/16" × 7/8"
52830	Open End Wrench	7/8" × 15/16"
53032	Open End Wrench	15/16" × 1"
53436	Open End Wrench	1-1/16" × 1-1/8"
53440	Open End Wrench	1-1/16" × 1-1/4"

Note: Display Board measures 24" x 24". Display Header measures 24" x 5".



FRACTIONAL OPEN END WRENCHES

D987—18 Pieces

	DESCRIPTION	SIZE	
1308	Open End Wrench	3/16" × 1/4"	
1310	Open End Wrench	1/4" × 5/16"	
1312	Open End Wrench	5/16" × 3/8"	
1314	Open End Wrench	3/8" × 7/16"	
1316	Open End Wrench	7/8" × 1/2"	
1318	Open End Wrench	1/2" × 9/16"	
1320	Open End Wrench	9/16" × 5/8"	
1322	Open End Wrench	5/8" × 11/16"	
1324	Open End Wrench	5/8" x 3/4"	
1325	Open End Wrench	11/16" × 3/4"	
1326	Open End Wrench	3/4" × 7/8"	
1328	Open End Wrench	3/4" × 13/16"	
1329	Open End Wrench	13/16" × 7/8"	
1330	Open End Wrench	7/8" × 15/16"	
1331	Open End Wrench	7/8" × 1-1/16"	
1332	Open End Wrench	15/16" × 1"	
1336	Open End Wrench	1-1/16" × 1-1/8"	
1340	Open End Wrench	1-1/8" × 1-1/4"	









FLAT WRENCHES





FRACTIONAL TUBING WRENCHES

D981⁺-44 Pieces

PART NUMBER	DESCRIPTION	SIZE
L040	Combination Open End Flare Nut Wrench	3/8"
1042	Combination Open End Flare Nut Wrench	7/16"
1044	Combination Open End Flare Nut Wrench	1/2"
1046	Combination Open End Flare Nut Wrench	9/16"
1048	Combination Open End Flare Nut Wrench	5/8"
1050	Combination Open End Flare Nut Wrench	11/16"
1052	Combination Open End Flare Nut Wrench	3/4"
1060	3/8" Drive Crowfoot Wrench - Flare Nut, 12 Pt.	5/8"
1062	3/8" Drive Crowfoot Wrench - Flare Nut, 12 Pt.	11/16"
1064	3/8" Drive Crowfoot Wrench - Flare Nut, 12 Pt.	3/4"
1066	3/8" Drive Crowfoot Wrench - Flare Nut, 12 Pt.	13/16"
1068	3/8" Drive Crowfoot Wrench - Flare Nut, 12 Pt.	7/8"
1070	3/8" Drive Crowfoot Wrench - Flare Nut, 12 Pt.	15/16"
1072	3/8" Drive Crowfoot Wrench - Flare Nut, 12 Pt.	1"
1074	3/8" Drive Crowfoot Wrench - Flare Nut, 12 Pt.	1-1/16"
1080	1/2" Drive Crowfoot Wrench - Flare Nut, 12 Pt.	1-1/8"
1081	1/2" Drive Crowfoot Wrench - Flare Nut, 12 Pt.	1-3/16"
1082	1/2" Drive Crowfoot Wrench - Flare Nut, 12 Pt	1-1/4"
1083	1/2" Drive Crowfoot Wrench - Flare Nut, 12 Pt.	1-5/16"
1084	1/2" Drive Crowfoot Wrench - Flare Nut, 12 Pt.	1-3/8"
1085	1/2" Drive Crowfoot Wrench - Flare Nut, 12 Pt.	1-7/16"
1086	1/2" Drive Crowfoot Wrench - Flare Nut, 12 Pt.	1-1/2"
1087	1/2" Drive Crowfoot Wrench - Flare Nut, 12 Pt.	1-9/16"
1088	1/2" Drive Crowfoot Wrench - Flare Nut, 12 Pt.	1-5/8"
1089	1/2" Drive Crowfoot Wrench - Flare Nut, 12 Pt.	1-11/16"
1090	1/2" Drive Crowfoot Wrench - Flare Nut, 12 Pt.	1-3/4"
1091	1/2" Drive Crowfoot Wrench - Flare Nut, 12 Pt.	1-13/16"
1092	1/2" Drive Crowfoot Wrench - Flare Nut, 12 Pt.	1-7/8"
1093	1/2" Drive Crowfoot Wrench - Flare Nut, 12 Pt.	1-15/16"
1094	1/2" Drive Crowfoot Wrench - Flare Nut, 12 Pt.	2"
1614	Flare Nut Wrench	3/8" x 7/16"
1618	Flare Nut Wrench	1/2" x 9/16"
1622	Flare Nut Wrench	5/8" x 11/16"
1642†	Ratcheting Flare Nut Wrench	3/8"
1644†	Ratcheting Flare Nut Wrench	7/16"
1646†	Ratcheting Flare Nut Wrench	1/2"
1648†	Ratcheting Flare Nut Wrench	
1650†	Ratcheting Flare Nut Wrench	9/16" 5/8"
1652†	Ratcheting Flare Nut Wrench	11/16"
		3/4"
1654† 1656†	Ratcheting Flare Nut Wrench Ratcheting Flare Nut Wrench	-
1656†	5	13/16"
1658†	Ratcheting Flare Nut Wrench	7/8"
1660†	Ratcheting Flare Nut Wrench	15/16" 1"











FLAT WRENCHES





METRIC WRENCHES

(JJ)

D956⁺⁺-29 Pieces, Ratcheting Box, Flare Nut & Crowfoot Wrenches

PART NUMBER	DESCRIPTION	SIZE
10-10mm	3/8" Drive Metric Crowfoot Wrench	10mm
10-11mm	3/8" Drive Metric Crowfoot Wrench	11mm
10-12mm	3/8" Drive Metric Crowfoot Wrench	12mm
10-13mm	3/8" Drive Metric Crowfoot Wrench	13mm
10-14mm	3/8" Drive Metric Crowfoot Wrench	14mm
10-15mm	3/8" Drive Metric Crowfoot Wrench	15mm
10-16mm	3/8" Drive Metric Crowfoot Wrench	16mm
10-17mm	3/8" Drive Metric Crowfoot Wrench	17mm
M1018	3/8" Drive Metric Crowfoot Wrench	18mm
10-19mm	3/8" Drive Metric Crowfoot Wrench	19mm
16-11mm	Metric Flare Nut Wrench, 6 Pt.	9mm x 11mm
16-12mm	Metric Flare Nut Wrench, 6 Pt.	10mm x 12mm
16-14mm	Metric Flare Nut Wrench, 6 Pt.	13mm x 14mm
16-17mm	Metric Flare Nut Wrench, 6 Pt.	15mm x 17mm
16-21mm	Metric Flare Nut Wrench, 6 Pt.	19mm x 21mm
9416++	Metric Ratcheting Box Wrench, 6 Pt.	7mm x 8mm
9417**	Metric Ratcheting Box Wrench, 6 Pt.	9mm x 10mm
9418++	Metric Ratcheting Box Wrench, 6 Pt.	11mm x 12mm
9419++	Metric Ratcheting Box Wrench, 6 Pt.	13mm x 14mm
9421++	Metric Ratcheting Box Wrench, 12 Pt.	15mm x 17mm
9422**	Metric Ratcheting Box Wrench, 12 Pt.	16mm x 18mm
9423++	Metric Ratcheting Box Wrench, 12 Pt.	19mm x 21mm
9431++	Metric Offset Ratcheting Box Wrench, 6 Pt.	7mm x 8mm
9432**	Metric Offset Ratcheting Box Wrench, 6 Pt.	9mm x 10mm
9434++	Metric Offset Ratcheting Box Wrench, 6 Pt.	11mm x 12mm
9435++	Metric Offset Ratcheting Box Wrench, 6 Pt.	13mm x 14mm
9436**	Metric Offset Ratcheting Box Wrench, 12 Pt.	15mm x 17mm
9437**	Metric Offset Ratcheting Box Wrench, 12 Pt.	16mm x 18mm
9438++	Metric Offset Ratcheting Box Wrench, 12 Pt.	19mm x 21mm
Note: Display Boa	ard measures 24" x 24". Display Header measures 24" >	< 5".

Note: Display Board measures 24" x 24". Display Header measures 24" x 5".



FRACTIONAL SERVICE WRENCHES

D943-22 Pieces

PART NUMBER	DESCRIPTION	SIZE
1424	Service Wrench, 30° Angle	3/4"
1426	Service Wrench, 30° Angle	13/16"
1428	Service Wrench, 30° Angle	7/8"
1430	Service Wrench, 30° Angle	15/16"
1432	Service Wrench, 30° Angle	1"
1434	Service Wrench, 30° Angle	1-1/16"
1436	Service Wrench, 30° Angle	1-1/8"
1438	Service Wrench, 30° Angle	1-3/16"
1440	Service Wrench, 30° Angle	1-1/4"
1442	Service Wrench, 30° Angle	1-5/16"
1444	Service Wrench, 30° Angle	1-3/8"

PART NUMBER DESCRIPTION SIZE 1446 Service Wrench, 30° Angle 1-7/16" 1448 Service Wrench, 30° Angle 1-1/2" Service Wrench, 30° Angle 1-9/16" 1450 1452 Service Wrench, 30° Angle 1-5/8" 1456 Service Wrench, 30° Angle 1-3/4" 1458 Service Wrench, 30° Angle 1-13/16" 1460 Service Wrench, 30° Angle 1-7/8" 1462 Service Wrench, 30° Angle 1-15/16" 1464 Service Wrench, 30° Angle 2" 1468 Service Wrench, 30° Angle 2-1/8" 1472 Service Wrench, 30° Angle 2-1/4"

Note: Display Board measures 24" x 24". Display Header measures 24" x 5".



WRIGHTTOOL.COM

WARNING: CANCER & REPRODUCTIVE HARM PESWARNINGS.CA.GOV READ MORE PAGE B

WARNING: WEAR SAFETY GOGGLES USER AND BYSTANDER

1

WARNING: TOOL SAFETY INFO READ PAGES 376-379

STOP



ADJUSTABLE WRENCHES



ADJUSTABLE WRENCHES

 $\langle u \rangle$

D975⁺-30 Pieces, 6 each size, 12" Wide Display

PART NUMBER	DESCRIPTION	SIZE
9ACO4†	Adjustable Wrench, Cobalt Finish	4"
9AC06 ⁺	Adjustable Wrench, Cobalt Finish	6"
9AC08+	Adjustable Wrench, Cobalt Finish	8"
9AC10†	Adjustable Wrench, Cobalt Finish	10"
9AC12 ⁺	Adjustable Wrench, Cobalt Finish	12"



WRIGHTTOOL.COM

ADJUSTABLE WRENCHES

D976—30 Pieces, 6 each size, 12" Wide Display

PART NUMBER	DESCRIPTION	SIZE
9AB04	Adjustable Wrench, Black Industrial Finish	4"
9AB06	Adjustable Wrench, Black Industrial Finish	6"
9AB08	Adjustable Wrench, Black Industrial Finish	8"
9AB10	Adjustable Wrench, Black Industrial Finish	10"
9AB12	Adjustable Wrench, Black Industrial Finish	12"

MADE IN USA











ADJUSTABLE WRENCHES



DISPLAY BOARDS



ADJUSTABLE WRENCHES

D961+-18 Pieces

PART NUMBER	DESCRIPTION	SIZE
9414	Adjustable Construction Wrench	16"
9AB04	Adjustable Wrench, Black Industrial Finish	4"
9AB06	Adjustable Wrench, Black Industrial Finish	6"
9AB08	Adjustable Wrench, Black Industrial Finish	8"
9AB10	Adjustable Wrench, Black Industrial Finish	10"
9AB12	Adjustable Wrench, Black Industrial Finish	12"
9AB15	Adjustable Wrench, Black Industrial Finish	15"
9AC04†	Adjustable Wrench, Cobalt Finish	4"
9AC06+	Adjustable Wrench, Cobalt Finish	6"
9AC08+	Adjustable Wrench, Cobalt Finish	8"
9AC10†	Adjustable Wrench, Cobalt Finish	10"
9AC12†	Adjustable Wrench, Cobalt Finish	12"
9AC15†	Adjustable Wrench, Cobalt Finish	15"
9AG04†	Adjustable Wrench, Cobalt Finish, Cushion Grip	4"
9AG06†	Adjustable Wrench, Cobalt Finish, Cushion Grip	6"
9AG08†	Adjustable Wrench, Cobalt Finish, Cushion Grip	8"
9AG10†	Adjustable Wrench, Cobalt Finish, Cushion Grip	10"
9AG12†	Adjustable Wrench, Cobalt Finish, Cushion Grip	12"
Note: Display Bo	ard measures 24" x 24". Display Header measures 24" x 5".	











(IJ)



D982–79 Pieces, 1/4" Drive 6 & 12 Pt. Sockets, Handles & Attachments

PART NUMBER	DESCRIPTION	SIZE	PART NUMBER	DESCRIPTION	SIZE
2005	1/4" Drive Standard Socket, 6 Pt.	5/32"	2453	1/4" Drive Adaptor	
2006	1/4" Drive Standard Socket, 6 Pt.	3/16"	2475	1/4" Drive Universal Joint	
2007	1/4" Drive Standard Socket, 6 Pt.	7/32"	2492	1/4" Drive Heavy-duty Ratchet	5-1/4
2008	1/4" Drive Standard Socket, 6 Pt.	1/4"	2495	Flex Head Ratchet (contour grip)	5-1/2
2009	1/4" Drive Standard Socket, 6 Pt.	9/32"	2506	1/4" Drive Deep Socket, 6 Pt.	3/16
2010	1/4" Drive Standard Socket, 6 Pt.	5/16"	2507	1/4" Drive Deep Socket, 6 Pt.	7/32'
2011	1/4" Drive Standard Socket, 6 Pt.	11/32"	2508	1/4" Drive Deep Socket, 6 Pt.	1/4"
2012	1/4" Drive Standard Socket, 6 Pt.	3/8"	2509	1/4" Drive Deep Socket, 6 Pt.	9/32
2014	1/4" Drive Standard Socket, 6 Pt.	7/16"	2510	1/4" Drive Deep Socket, 6 Pt.	5/16
2016	1/4" Drive Standard Socket, 6 Pt.	1/2"	2511	1/4" Drive Deep Socket, 6 Pt.	11/3
2106	1/4" Drive Standard Socket, 12 Pt.	3/16"	2512	1/4" Drive Deep Socket, 6 Pt.	3/8"
2107	1/4" Drive Standard Socket, 12 Pt.	7/32"	2514	1/4" Drive Deep Socket, 6 Pt.	7/16"
2108	1/4" Drive Standard Socket, 12 Pt.	1/4"	2516	1/4" Drive Deep Socket, 6 Pt.	1/2"
2109	1/4" Drive Standard Socket, 12 Pt.	9/32"	2606	1/4" Drive Deep Socket, 12 Pt.	3/16"
2110	1/4" Drive Standard Socket, 12 Pt.	5/16"	2607	1/4" Drive Deep Socket, 12 Pt.	7/32"
2111	1/4" Drive Standard Socket, 12 Pt.	11/32"	2608	1/4" Drive Deep Socket, 12 Pt.	1/4"
2112	1/4" Drive Standard Socket, 12 Pt.	3/8"	2609	1/4" Drive Deep Socket, 12 Pt.	9/32'
2114	1/4" Drive Standard Socket, 12 Pt.	7/16"	2610	1/4" Drive Deep Socket, 12 Pt.	5/16'
2116	1/4" Drive Standard Socket, 12 Pt.	1/2"	2611	1/4" Drive Deep Socket, 12 Pt.	11/3
2118	1/4" Drive Standard Socket, 12 Pt.	9/16"	2612	1/4" Drive Deep Socket, 12 Pt.	3/8"
2202	1/4" Drive Hex Bit Socket	1/16"	2614	1/4" Drive Deep Socket, 12 Pt.	7/16'
2203	1/4" Drive Hex Bit Socket	5/64"	2616	1/4" Drive Deep Socket, 12 Pt.	1/2"
2204	1/4" Drive Hex Bit Socket	3/32"	2618	1/4" Drive Deep Socket, 12 Pt.	9/16'
2205	1/4" Drive Hex Bit Socket	7/64"	2708	1/4" Drive Flex Socket, 12 Pt.	1/4"
2206	1/4" Drive Hex Bit Socket	1/8"	2710	1/4" Drive Flex Socket, 12 Pt.	5/16"
2207	1/4" Drive Hex Bit Socket	9/64"	2712	1/4" Drive Flex Socket, 12 Pt.	3/8"
2208	1/4" Drive Hex Bit Socket	5/32"	2714	1/4" Drive Flex Socket, 12 Pt.	7/16"
2210	1/4" Drive Hex Bit Socket	3/16"	2716	1/4" Drive Flex Socket, 12 Pt.	1/2"
2212	1/4" Drive Hex Bit Socket	7/32"	9203	1/2" Drive Socket Screwdriver with Long Bit	#2
2214	1/4" Drive Hex Bit Bit Socket	1/4"		loard measures 24" x 24".	
2218	1/4" Drive Hex Bit Bit Socket	5/16"	. ,	measures 24" x 5".	
2260	1/4" Drive Standard Screwdriver Socket with Bit	3/16"	Biopidy Houdo		
2261	1/4" Drive Standard Screwdriver Socket with Bit	1/4"	-		
2263	1/4" Drive Standard Screwdriver Socket with Bit	23/64"	1.		
2265	1/4" Drive Phillips Screwdriver Socket with Bit	#1	()		
2266	1/4" Drive Phillips Screwdriver Socket with Bit	#2			
2267	1/4" Drive Long Phillips Screwdriver Socket with Bit		E-97	UNIT TOOL	
2308	1/4" Drive Special 8 Pt. Standard Socket	1/4"	111		
2310	1/4" Drive Special 8 Pt. Standard Socket	5/16"			
2312	1/4" Drive Special 8 Pt. Standard Socket	3/8"			
2402	1/4" Drive Extension	2"			
2402	1/4" Drive Extension	4"	1		
2404	1/4" Drive Extension	6"			
2406	1/4" Drive Extension	10"	1.000		
		TU	8	1. A.	
2413	1/4" Drive Locking Adaptor	1/!"	And the second second		
2414	1/4" Drive Extention	14"	Balance A.A.A.	A CONTRACT OF A	
2426	1/4" Drive Ratchet	4-3/4"	a sea a sea a sea		

**** MADE IN US/ VIV



2435

2442

2445L

WRIGHTTOOL.COM



1/4" Drive Spinner w/Female End

1/4" Drive Flex Handle

1/4" Drive Speeder



5"

6"



minth annum an anna

(u)



METRIC SOCKETS

D957–79 Pieces, 1/4" & 3/8" Drive 6 & 12 Pt. Sockets

	RECORDERING	0.75
	DESCRIPTION	SIZE
20-05mm	1/4" Drive Standard Metric Socket, 6 Pt.	5mm
20-06mm	1/4" Drive Standard Metric Socket, 6 Pt.	6mm
20-07mm 20-08mm	1/4" Drive Standard Metric Socket, 6 Pt.	7mm
	1/4" Drive Standard Metric Socket, 6 Pt.	8mm
20-09mm	1/4" Drive Standard Metric Socket, 6 Pt.	9mm
20-10mm	1/4" Drive Standard Metric Socket, 6 Pt.	10mm
20-11mm	1/4" Drive Standard Metric Socket, 6 Pt.	11mm
20-12mm	1/4" Drive Standard Metric Socket, 6 Pt.	12mm
20-13mm	1/4" Drive Standard Metric Socket, 6 Pt.	13mm
25-04mm	1/4" Drive Deep Metric Socket, 6 Pt.	4mm
25-05mm	1/4" Drive Deep Metric Socket, 6 Pt.	5mm
25-06mm	1/4" Drive Deep Metric Socket, 6 Pt.	6mm
25-07mm	1/4" Drive Deep Metric Socket, 6 Pt.	7mm
25-08mm	1/4" Drive Deep Metric Socket, 6 Pt.	8mm
25-09mm	1/4" Drive Deep Metric Socket, 6 Pt.	9mm
25-10mm	1/4" Drive Deep Metric Socket, 6 Pt.	10mm
25-11mm	1/4" Drive Deep Metric Socket, 6 Pt.	11mm
25-12mm	1/4" Drive Deep Metric Socket, 6 Pt.	12mm
25-13mm	1/4" Drive Deep Metric Socket, 6 Pt.	13mm
30-06mm	3/8" Drive Standard Metric Socket, 6 Pt.	6mm
30-07mm	3/8" Drive Standard Metric Socket, 6 Pt.	7mm
30-08mm	3/8" Drive Standard Metric Socket, 6 Pt.	8mm
30-09mm	3/8" Drive Standard Metric Socket, 6 Pt.	9mm
30-10mm	3/8" Drive Standard Metric Socket, 6 Pt.	10mm
30-11mm	3/8" Drive Standard Metric Socket, 6 Pt.	11mm
30-12mm	3/8" Drive Standard Metric Socket, 6 Pt.	12mm
30-13mm	3/8" Drive Standard Metric Socket, 6 Pt.	13mm
30-14mm	3/8" Drive Standard Metric Socket, 6 Pt.	14mm
30-15mm	3/8" Drive Standard Metric Socket, 6 Pt.	15mm
30-16mm	3/8" Drive Standard Metric Socket, 6 Pt.	16mm
30-17mm	3/8" Drive Standard Metric Socket, 6 Pt.	17mm
30-18mm	3/8" Drive Standard Metric Socket, 6 Pt.	18mm
30-19mm	3/8" Drive Standard Metric Socket, 6 Pt.	19mm
31-08mm	3/8" Drive Standard Metric Socket, 12 Pt.	8mm
31-09mm	3/8" Drive Standard Metric Socket, 12 Pt.	9mm
31-10mm	3/8" Drive Standard Metric Socket, 12 Pt.	10mm
31-11mm	3/8" Drive Standard Metric Socket, 12 Pt.	11mm
31-12mm	3/8" Drive Standard Metric Socket, 12 Pt.	12mm
31-13mm	3/8" Drive Standard Metric Socket, 12 Pt.	13mm
31-14mm	3/8" Drive Standard Metric Socket, 12 Pt.	14mm
31-15mm	3/8" Drive Standard Metric Socket, 12 Pt.	15mm
31-16mm	3/8" Drive Standard Metric Socket, 12 Pt.	16mm
31-17mm	3/8" Drive Standard Metric Socket, 12 Pt.	17mm
31-18mm	3/8" Drive Standard Metric Socket, 12 Pt.	18mm
31-19mm	3/8" Drive Standard Metric Socket, 12 Pt.	19mm
31-20mm	3/8" Drive Standard Metric Socket, 12 Pt.	20mm
31-21mm	3/8" Drive Standard Metric Socket, 12 Pt.	21mm
31-22mm	3/8" Drive Standard Metric Socket, 12 Pt.	22mm
32-02mm	3/8" Drive Metric Hex Bit Socket	2mm
32-02.5mm	3/8" Drive Metric Hex Bit Socket	2.5mm
0E-0E.011111	STO DIVE MELTICITES DIL OULSEL	E.0000

PART NUMBER	DESCRIPTION	SIZE
32-03mm	3/8" Drive Metric Hex Bit Socket	3mm
32-04mm	3/8" Drive Metric Hex Bit Socket	4mm
32-05mm	3/8" Drive Metric Hex Bit Socket	5mm
32-06mm	3/8" Drive Metric Hex Bit Socket	6mm
32-08mm	3/8" Drive Metric Hex Bit Socket	8mm
32-10mm	3/8" Drive Metric Hex Bit Socket	10mm
35-06mm	3/8" Drive Deep Metric Socket, 6 Pt.	6mm
35-07mm	3/8" Drive Deep Metric Socket, 6 Pt.	7mm
35-08mm	3/8" Drive Deep Metric Socket, 6 Pt.	8mm
35-09mm	3/8" Drive Deep Metric Socket, 6 Pt.	9mm
35-10mm	3/8" Drive Deep Metric Socket, 6 Pt.	10mm
35-11mm	3/8" Drive Deep Metric Socket, 6 Pt.	11mm
35-12mm	3/8" Drive Deep Metric Socket, 6 Pt.	12mm
35-13mm	3/8" Drive Deep Metric Socket, 6 Pt.	13mm
35-14mm	3/8" Drive Deep Metric Socket, 6 Pt.	14mm
35-15mm	3/8" Drive Deep Metric Socket, 6 Pt.	15mm
35-16mm	3/8" Drive Deep Metric Socket, 6 Pt.	16mm
35-17mm	3/8" Drive Deep Metric Socket, 6 Pt.	17mm
35-18mm	3/8" Drive Deep Metric Socket, 6 Pt.	18mm
35-19mm	3/8" Drive Deep Metric Socket, 6 Pt.	19mm
36-09mm	3/8" Drive Deep Metric Socket, 12 Pt.	9mm
36-10mm	3/8" Drive Deep Metric Socket, 12 Pt.	10mm
36-11mm	3/8" Drive Deep Metric Socket, 12 Pt.	11mm
36-12mm	3/8" Drive Deep Metric Socket, 12 Pt.	12mm
36-13mm	3/8" Drive Deep Metric Socket, 12 Pt.	13mm
36-14mm	3/8" Drive Deep Metric Socket, 12 Pt.	14mm
36-15mm	3/8" Drive Deep Metric Socket, 12 Pt.	15mm
36-17mm	3/8" Drive Deep Metric Socket, 12 Pt.	17mm
36-19mm	3/8" Drive Deep Metric Socket, 12 Pt.	19mm

Note: Display Board measures 24" x 24". Display Header measures 24" x 5".















FRACTIONAL HANDLES & ATTACHMENTS

(u)

D983–34 Pieces, 3/8" Drive Handles & Attachments

PART NUMBER	DESCRIPTION	SIZE
1012	3/8" Drive Crowfoot Wrench	3/8"
E1014	3/8" Drive Crowfoot Wrench	7/16"
1016	3/8" Drive Crowfoot Wrench	1/2"
E1018	3/8" Drive Crowfoot Wrench	9/16"
1020	3/8" Drive Crowfoot Wrench	5/8"
1022	3/8" Drive Crowfoot Wrench	11/16"
E1024	3/8" Drive Crowfoot Wrench	3/4"
1026	3/8" Drive Crowfoot Wrench	13/16"
1028	3/8" Drive Crowfoot Wrench	7/8"
1032	3/8" Drive Crowfoot Wrench	1"
3400	3/8" Drive Ratchet, Nitrile Grip	1-1/2"
3402	3/8" Drive Extension	1-1/2"
3403	3/8" Drive Extension	3"
3405	3/8" Drive Extension	5"
3409	3/8" Drive Wobble Extension	1-1/2"
3410	3/8" Drive Wobble Extension	3"
3411	3/8" Drive Wobble Extension	6"
3412	3/8" Drive Extension	12"
3413	3/8" Drive Locking Adaptor	
3425	3/8" Drive Long Ratchet	10"
3426	3/8" Drive Ratchet, Knurled Grip	7"
3427	3/8" Drive Ratchet, Knurled Grip Flex Handle	9-11/16"
3428	3/8" Drive Ratchet, Nitrile Grip	10-3/4"
3429	3/8" Drive Ratchet, Bent Flex Nitrile Grip	10-3/4"
3430	3/8" Drive Ratchet, Compact	4-3/4"
3435	3/8" Drive Flex Handle	8-15/32"
3438	3/8" Drive Flex Handle	9-11/16"
3439	3/8" Drive Flex Handle	10-3/4"
3440	3/8" Drive Ratchet, Compact Flex Head	10"
3443	3/8" Drive Sliding T	7"
3445L	3/8" Drive Speeder	14-1/2"
3480	3/8" Drive Ratchet, Pear-Shaped Open Head	7-7/8"
3482	Open-Head Combination 1/4" & 3/8" Ratchet	
3490	3/8" Drive Ratchet, Double Pawl, Contour Hand	le 7-1/32"
Note: Display Roa	rd measures 24" x 24". Display Header measures 24" x 5	









(u)



FRACTIONAL SOCKETS

D984-91 Pieces, 3/8" Drive 6 Pt. & 12 Pt. Sockets

PART NUMBER	DESCRIPTION	SIZE	PART NUMBER	DESCRIPTION	SIZE
3008	3/8" Drive Standard Socket, 6 Pt.	1/4"	3328	3/8" Drive Special 8 Pt. Standard Socket	7/8"
3010	3/8" Drive Standard Socket, 6 Pt.	5/16"	3452	3/8" Drive Adaptor	
3012	3/8" Drive Standard Socket, 6 Pt.	3/8"	3454	3/8" Drive Adaptor	
3014	3/8" Drive Standard Socket, 6 Pt.	7/16"	3475	3/8" Drive Universal	
3016	3/8" Drive Standard Socket, 6 Pt.	1/2"	3508	3/8" Drive Deep Socket, 6 Pt.	1/4"
3018	3/8" Drive Standard Socket, 6 Pt.	9/16"	3510	3/8" Drive Deep Socket, 6 Pt.	5/16
3020	3/8" Drive Standard Socket, 6 Pt.	5/8"	3512	3/8" Drive Deep Socket, 6 Pt.	3/8"
3022	3/8" Drive Standard Socket, 6 Pt.	11/16"	3514	3/8" Drive Deep Socket, 6 Pt.	7/16"
3024	3/8" Drive Standard Socket, 6 Pt.	3/4"	3516	3/8" Drive Deep Socket, 6 Pt.	1/2"
3026	3/8" Drive Standard Socket, 6 Pt.	13/16"	3518	3/8" Drive Deep Socket, 6 Pt.	9/16
3028	3/8" Drive Standard Socket, 6 Pt.	7/8"	3520	3/8" Drive Deep Socket, 6 Pt.	5/8"
3030	3/8" Drive Standard Socket, 6 Pt.	15/16"	3522	3/8" Drive Deep Socket, 6 Pt.	11/10
3032	3/8" Drive Standard Socket, 6 Pt.	1"	3524	3/8" Drive Deep Socket, 6 Pt.	3/4"
3108	3/8" Drive Standard Socket, 12 Pt.	1/4"	3526	3/8" Drive Deep Socket, 6 Pt.	13/10
3110	3/8" Drive Standard Socket, 12 Pt.	5/16"	3528	3/8" Drive Deep Socket, 6 Pt.	7/8"
3112	3/8" Drive Standard Socket, 12 Pt.	3/8"	3530	3/8" Drive Deep Socket, 6 Pt.	15/16
3114	3/8" Drive Standard Socket, 12 Pt.	7/16"	3532	3/8" Drive Deep Socket, 6 Pt.	1"
3116	3/8" Drive Standard Socket, 12 Pt.	1/2"	3588	3/8" Drive Spark Plug Holding Socket	18m
3118	3/8" Drive Standard Socket, 12 Pt.	9/16"	3590	3/8" Drive Spark Plug Holding Socket	5/8"
3120	3/8" Drive Standard Socket, 12 Pt.	5/8"	3596	3/8" Drive Spark Plug Holding Socket	13/1
3122	3/8" Drive Standard Socket, 12 Pt.	11/16"	3612	3/8" Drive Deep Socket, 12 Pt.	3/8"
3124	3/8" Drive Standard Socket, 12 Pt.	3/4"	3614	3/8" Drive Deep Socket, 12 Pt.	7/16
3126	3/8" Drive Standard Socket, 12 Pt.	13/16"	3616	3/8" Drive Deep Socket, 12 Pt.	1/2"
3128	3/8" Drive Standard Socket, 12 Pt.	7/8"	3618	3/8" Drive Deep Socket, 12 Pt.	9/16
3130	3/8" Drive Standard Socket, 12 Pt.	15/16"	3620	3/8" Drive Deep Socket, 12 Pt.	5/8"
3132	3/8" Drive Standard Socket, 12 Pt.	10,10	3622	3/8" Drive Deep Socket, 12 Pt.	11/1
3204	3/8" Drive Hex Bit Socket	1/8"	3624	3/8" Drive Deep Socket, 12 Pt.	3/4"
3205	3/8" Drive Hex Bit Socket	5/32"	3626	3/8" Drive Deep Socket, 12 Pt.	13/1
3206	3/8" Drive Hex Bit Socket	3/16"	3628	3/8" Drive Deep Socket, 12 Pt.	7/8"
3207	3/8" Drive Hex Bit Socket	7/32"	3630	3/8" Drive Deep Socket, 12 Pt.	5/16
3208		1/4"	3632	3/8" Drive Deep Socket, 12 Pt.	1"
3210	3/8" Drive Hex Bit Socket 3/8" Drive Hex Bit Socket	5/16"	3712		
				3/8" Drive Flex Socket, 12 Pt.	3/8"
3212	3/8" Drive Hex Bit Socket	3/8"	3714	3/8" Drive Flex Socket, 12 Pt.	7/16"
32L06 32L08	3/8" Drive Long Hex Bit Socket	3/16"	3716	3/8" Drive Flex Socket, 12 Pt.	1/2"
	3/8" Drive Long Hex Bit Socket	1/4"	3718	3/8" Drive Flex Socket, 12 Pt.	9/16
32L12	3/8" Drive Long Hex Bit Socket	3/8"	3720	3/8" Drive Flex Socket, 12 Pt.	5/8"
3260	3/8" Drive Standard Screwdriver Socket with Bit	1/4"	3722	3/8" Drive Flex Socket, 12 Pt.	11/10
3261	3/8" Drive Standard Screwdriver Socket with Bit	5/16"	3724	3/8" Drive Flex Socket, 12 Pt.	3/4"
3262	3/8" Drive Standard Screwdriver Socket with Bit	3/8"	Note: Display E	Board measures 24" x 24".	
3265	3/8" Drive Phillips Screwdriver Socket with Bit	#1	Display Header	r measures 24" x 5".	
3266	3/8" Drive Phillips Screwdriver Socket with Bit	#2		TO DE LA DECIMINATION DECIMINATION DE LA DECIMINATION DECIMINATIONATION DECIMINATION DECIMINATION DECIMINATION DECIMINATIONATION DECIMINATIONATIONATIONATIONATIONATIONATIONATI	
3267	3/8" Drive Phillips Screwdriver Socket with Bit	#3	(11)	WRIGHT	
3268	3/8" Drive Phillips Screwdriver Socket with Bit	#4		NORCHOR 👳	
3308	3/8" Drive Special 8 Pt. Standard Socket	1/4"	C. Street	Trees and the state	
3310	3/8" Drive Special 8 Pt. Standard Socket	5/16"		A DESCRIPTION OF A DESCRIPTION OF	
3312	3/8" Drive Special 8 Pt. Standard Socket	3/8"		a rest fill fill an a second state	
3314	3/8" Drive Special 8 Pt. Standard Socket	7/16"	ACCOUNTS OF THE		
3316	3/8" Drive Special 8 Pt. Standard Socket	1/2"	a second dis	STATEMENT AND A STATEMENT OF THE STATEMENT	
3318	3/8" Drive Special 8 Pt. Standard Socket	9/16"	1. Contraction		
3320	3/8" Drive Special 8 Pt. Standard Socket	5/8"	100	and the second sec	
3322	3/8" Drive Special 8 Pt. Standard Socket	11/16"	1 State		
3324	3/8" Drive Special 8 Pt. Standard Socket	3/4"	Accounting	Concernent August 2010/00/00	
		10/10	the second second second		



3326

WRIGHTTOOL.COM



3/8" Drive Special 8 Pt. Standard Socket



13/16"



(J)





FRACTIONAL SOCKETS, HANDLES & ATTACHMENTS

D949–16 Pieces, 3/4" Drive 12 Pt. Sockets, Handles & Attachments

PART NUMBER	DESCRIPTION	SIZE
6124	3/4" Drive Standard Socket, 12 Pt.	3/4"
6126	3/4" Drive Standard Socket, 12 Pt.	13/16"
6128	3/4" Drive Standard Socket, 12 Pt.	7/8"
6130	3/4" Drive Standard Socket, 12 Pt.	15/16"
6132	3/4" Drive Standard Socket, 12 Pt.	1"
6134	3/4" Drive Standard Socket, 12 Pt.	1-1/16"
6136	3/4" Drive Standard Socket, 12 Pt.	1-1/8"
6138	3/4" Drive Standard Socket, 12 Pt.	1-3/16"
6140	3/4" Drive Standard Socket, 12 Pt.	1-1/4"
6400	3/4" Drive Ratchet, Knurled Steel Handle	24"
6403	3/4" Drive 3-1/2" Extension	
6408	3/4" Drive 8" Extension	
6416	3/4" Drive 16" Extension	
6435	3/4" Drive Flex Handle	21-5/8"
6443	3/4" Drive Sliding T	17-1/2"
6475	3/4" Drive Universal	3-3/16"

Note: Display Board measures 24" x 24". Display Header measures 24" x 5".



FRACTIONAL STANDARD & DEEP SOCKETS

D950–30 Pieces, 3/4" Drive 12 Pt. Standard & Deep Sockets

2000 00110		
PART NUMBER	DESCRIPTION	SIZE
6142	3/4" Drive Standard Socket, 12 Pt.	1-5/16"
6144	3/4" Drive Standard Socket, 12 Pt.	1-3/8"
6146	3/4" Drive Standard Socket, 12 Pt.	1-7/16"
6148	3/4" Drive Standard Socket, 12 Pt.	1-1/2"
6150	3/4" Drive Standard Socket, 12 Pt.	1-9/16"
6152	3/4" Drive Standard Socket, 12 Pt.	1-5/8"
6154	3/4" Drive Standard Socket, 12 Pt.	1-11/16"
6156	3/4" Drive Standard Socket, 12 Pt.	1-3/4"
6158	3/4" Drive Standard Socket, 12 Pt.	1-13/16"
6160	3/4" Drive Standard Socket, 12 Pt.	1-7/8"
6164	3/4" Drive Standard Socket, 12 Pt.	2"
6166	3/4" Drive Standard Socket, 12 Pt.	2-1/16"
6168	3/4" Drive Standard Socket, 12 Pt.	2-1/8"
6170	3/4" Drive Standard Socket, 12 Pt.	2-3/16"
6172	3/4" Drive Standard Socket, 12 Pt.	2-1/4"
6176	3/4" Drive Standard Socket, 12 Pt.	2-3/8"
6524	3/4" Drive Deep Socket, 6 Pt.	3/4"
6526	3/4" Drive Deep Socket, 6 Pt.	1-3/16"
6528	3/4" Drive Deep Socket, 6 Pt.	7/8"
6530	3/4" Drive Deep Socket, 6 Pt.	15/16"
6532	3/4" Drive Deep Socket, 6 Pt.	1"
6534	3/4" Drive Deep Socket, 6 Pt.	1-1/16"
6536	3/4" Drive Deep Socket, 6 Pt.	1-1/8"
6538	3/4" Drive Deep Socket, 6 Pt.	1-3/16"
6540	3/4" Drive Deep Socket, 6 Pt.	1-1/4"
6542	3/4" Drive Deep Socket, 6 Pt.	1-5/16"
6544	3/4" Drive Deep Socket, 6 Pt.	1-3/8"
6546	3/4" Drive Deep Socket, 6 Pt.	1-7/16"
6548	3/4" Drive Deep Socket, 6 Pt.	1-1/2"
6552	3/4" Drive Deep Socket, 6 Pt.	1-5/8"

Note: Display Board measures 24" x 24". Display Header measures 24" x 5".







 $\langle u \rangle$





FRACTIONAL SOCKETS, HANDLES & ATTACHMENTS

D951–24 Pieces, 1" Drive 12 Pt. Standard Sockets, Handles & Attachments D952–13 Pieces, 1" Drive 12 Pt. Standard Sockets, Handles & Attachments

PART NUMBER	DESCRIPTION	SIZE
0951		
8134	1" Drive Standard Socket, 12 Pt.	1-1/16"
8136	1" Drive Standard Socket, 12 Pt.	1-1/8"
8138	1" Drive Standard Socket, 12 Pt.	1-3/16"
8140	1" Drive Standard Socket, 12 Pt.	1-1/4"
8142	1" Drive Standard Socket, 12 Pt.	1-5/16"
8144	1" Drive Standard Socket, 12 Pt.	1-3/8"
8146	1" Drive Standard Socket, 12 Pt.	1-7/16"
8148	1" Drive Standard Socket, 12 Pt.	1-1/2"
8152	1" Drive Standard Socket, 12 Pt.	1-5/8"
8154	1" Drive Standard Socket, 12 Pt.	1-11/16"
8156	1" Drive Standard Socket, 12 Pt.	1-3/4"
8158	1" Drive Standard Socket, 12 Pt.	1-13/16"
8160	1" Drive Standard Socket, 12 Pt.	1-7/8"
8162	1" Drive Standard Socket, 12 Pt.	1-15/16"
8164	1" Drive Standard Socket, 12 Pt.	2"
8168	1" Drive Standard Socket, 12 Pt.	2-1/8"
8170	1" Drive Standard Socket, 12 Pt.	2-3/16"
8172	1" Drive Standard Socket, 12 Pt.	2-1/4"
8174	1" Drive Standard Socket, 12 Pt.	2-5/16"
8400	1" Drive Ratchet, Knurled Steel Handle	30"
8408	1" Drive Extension	8"
8417	1" Drive Extension	17"
8435	1" Drive Flex Handle	26"
8443	1" Drive Sliding T	22"
0952		
8176	1" Drive Standard Socket, 12 Pt.	2-3/8"
8178	1" Drive Standard Socket, 12 Pt.	2-7/16"
8180	1" Drive Standard Socket, 12 Pt.	2-1/2"
8182	1" Drive Standard Socket, 12 Pt.	2-9/16"
8184	1" Drive Standard Socket, 12 Pt.	2-5/8"
8188	1" Drive Standard Socket, 12 Pt.	2-3/4"
8190	1" Drive Standard Socket, 12 Pt.	2-13/16"
8194	1" Drive Standard Socket, 12 Pt.	2-15/16"
8196	1" Drive Standard Socket, 12 Pt.	3"
8197	1" Drive Standard Socket, 12 Pt.	3-1/8"
8198	1" Drive Standard Socket, 12 Pt.	2-3/8"
8199	1" Drive Standard Socket, 12 Pt.	3-1/2"
8402	1" Drive Renewal Kit for 8400 & 8425 Ratche	ts
Note: Each Disp	lay Board measures 24" x 24". Display Header measu	ıres 24" x 5".









CHROME SOCKETS

FRACTIONAL STANDARD & DEEP SOCKETS

D947–61 Pieces, 1/2" Drive 6 Pt. Standard & Deep Sockets

PART NUMBER	DESCRIPTION	SIZE
4012	1/2" Drive Standard Socket, 6 Pt.	3/8"
4014	1/2" Drive Standard Socket, 6 Pt.	7/16"
4016	1/2" Drive Standard Socket, 6 Pt.	1/2"
4018	1/2" Drive Standard Socket, 6 Pt.	9/16"
4020	1/2" Drive Standard Socket, 6 Pt.	5/8"
4022	1/2" Drive Standard Socket, 6 Pt.	11/16"
4024	1/2" Drive Standard Socket, 6 Pt.	3/4"
4026	1/2" Drive Standard Socket, 6 Pt.	13/16"
4028	1/2" Drive Standard Socket, 6 Pt.	7/8"
4030	1/2" Drive Standard Socket, 6 Pt.	15/16"
4032	1/2" Drive Standard Socket, 6 Pt.	1"
4034	1/2" Drive Standard Socket, 6 Pt.	1-1/16"
4036	1/2" Drive Standard Socket, 6 Pt.	1-1/8"
4038	1/2" Drive Standard Socket, 6 Pt.	1-3/16"
4040	1/2" Drive Standard Socket, 6 Pt.	1-1/4"
4042	1/2" Drive Standard Socket, 6 Pt.	1-5/16"
4044	1/2" Drive Standard Socket, 6 Pt.	1-3/8"
4046	1/2" Drive Standard Socket, 6 Pt.	1-7/16"
4048	1/2" Drive Standard Socket, 6 Pt.	1-1/2"
4208	1/2" Drive Hex Bits Socket	1/4"
4210	1/2" Drive Hex Bits Socket	5/16"
4212	1/2" Drive Hex Bits Socket	3/8"
4214	1/2" Drive Hex Bits Socket	7/16"
4216	1/2" Drive Hex Bits Socket	1/2"
4218	1/2" Drive Hex Bits Socket	9/16"
4220	1/2" Drive Hex Bits Socket	5/8"
4312	1/2" Drive Special 8 Pt. Standard Socket	3/8"
4314	1/2" Drive Special 8 Pt. Standard Socket	7/16"
4316	1/2" Drive Special 8 Pt. Standard Socket	1/2"
4318	1/2" Drive Special 8 Pt. Standard Socket	9/16"
4320	1/2" Drive Special 8 Pt. Standard Socket	5/8"
4322	1/2" Drive Special 8 Pt. Standard Socket	11/16"
4324	1/2" Drive Special 8 Pt. Standard Socket	3/4"
4326	1/2" Drive Special 8 Pt. Standard Socket	13/16"
4328	1/2" Drive Special 8 Pt. Standard Socket	7/8"
4330	1/2" Drive Special 8 Pt. Standard Socket	15/16"
4332	1/2" Drive Special 8 Pt. Standard Socket	1"
4334	1/2" Drive Special 8 Pt. Standard Socket	1-1/16"
4336	1/2" Drive Special 8 Pt. Standard Socket	1-1/8"
4340	1/2" Drive Special 8 Pt. Standard Socket	1-1/4"
4512	1/2" Drive Deep Socket, 6 Pt.	3/8"
4514	1/2" Drive Deep Socket, 6 Pt.	7/16"

PART NUMBER	DESCRIPTION	SIZE
4516	1/2" Drive Deep Socket, 6 Pt.	1/2"
4518	1/2" Drive Deep Socket, 6 Pt.	9/16"
4520	1/2" Drive Deep Socket, 6 Pt.	5/8"
4522	1/2" Drive Deep Socket, 6 Pt.	11/16"
4524	1/2" Drive Deep Socket, 6 Pt.	3/4"
4526	1/2" Drive Deep Socket, 6 Pt.	13/16"
4528	1/2" Drive Deep Socket, 6 Pt.	7/8"
4530	1/2" Drive Deep Socket, 6 Pt.	15/16"
4532	1/2" Drive Deep Socket, 6 Pt.	1"
4534	1/2" Drive Deep Socket, 6 Pt.	1-1/16"
4536	1/2" Drive Deep Socket, 6 Pt.	1-1/8"
4540	1/2" Drive Deep Socket, 6 Pt.	1-1/4"
4542	1/2" Drive Deep Socket, 6 Pt.	1-5/8"
4544	1/2" Drive Deep Socket, 6 Pt.	1-3/8"
4546	1/2" Drive Deep Socket, 6 Pt.	1-7/16"
4548	1/2" Drive Deep Socket, 6 Pt.	1-1/2"
4590	1/2" Drive Spark Plug Holding Socket	5/8"
4596	1/2" Drive Spark Plug Holding Socket	13/16"
4598	1/2" Drive Spark Plug Holding Socket	7/8"
Note: Display F	Soard measures 24" x 24"	

Note: Display Board measures 24" x 24".

Display Header measures 24" x 5".

(IJ)













CHROME SOCKETS



FRACTIONAL STANDARD & DEEP SOCKETS

Lu

D948–40 Pieces, 1/2" Drive 12 Pt. Standard & Deep Sockets

PART NUMBER	DESCRIPTION	SIZE
4112	1/2" Drive Standard Socket, 12 Pt.	3/8"
4114	1/2" Drive Standard Socket, 12 Pt.	7/16"
4116	1/2" Drive Standard Socket, 12 Pt.	1/2"
4118	1/2" Drive Standard Socket, 12 Pt.	9/16"
4120	1/2" Drive Standard Socket, 12 Pt.	5/8"
4122	1/2" Drive Standard Socket, 12 Pt.	11/16"
4124	1/2" Drive Standard Socket, 12 Pt.	3/4"
4126	1/2" Drive Standard Socket, 12 Pt.	13/16"
4128	1/2" Drive Standard Socket, 12 Pt.	7/8"
4130	1/2" Drive Standard Socket, 12 Pt.	15/16"
4132	1/2" Drive Standard Socket, 12 Pt.	1"
4134	1/2" Drive Standard Socket, 12 Pt.	1-1/16"
4136	1/2" Drive Standard Socket, 12 Pt.	1-1/8"
4138	1/2" Drive Standard Socket, 12 Pt.	1-3/16"
4140	1/2" Drive Standard Socket, 12 Pt.	1-1/4"
4142	1/2" Drive Standard Socket, 12 Pt.	1-5/16"
4144	1/2" Drive Standard Socket, 12 Pt.	1-3/8"
4146	1/2" Drive Standard Socket, 12 Pt.	1-7/16"
4148	1/2" Drive Standard Socket, 12 Pt.	1-1/2"
4453	1/2" Drive Adaptor	
4475	1/2" Drive Universal	
4612	1/2" Drive Deep Socket, 12 Pt.	3/8"
4614	1/2" Drive Deep Socket, 12 Pt.	7/16"
4616	1/2" Drive Deep Socket, 12 Pt.	1/2"
4618	1/2" Drive Deep Socket, 12 Pt.	9/16"
4620	1/2" Drive Deep Socket, 12 Pt.	5/8"
4622	1/2" Drive Deep Socket, 12 Pt.	11/16"
4624	1/2" Drive Deep Socket, 12 Pt.	3/4"
4626	1/2" Drive Deep Socket, 12 Pt.	13/16"
4628	1/2" Drive Deep Socket, 12 Pt.	7/8"
4630	1/2" Drive Deep Socket, 12 Pt.	15/16"
4632	1/2" Drive Deep Socket, 12 Pt.	1"
4634	1/2" Drive Deep Socket, 12 Pt.	1-1/16"
4636	1/2" Drive Deep Socket, 12 Pt.	1-1/8"
4638	1/2" Drive Deep Socket, 12 Pt.	1-3/16"
4640	1/2" Drive Deep Socket, 12 Pt.	1-1/4"
4642	1/2" Drive Deep Socket, 12 Pt.	1-5/16"
4644	1/2" Drive Deep Socket, 12 Pt.	1-3/8"
4646	1/2" Drive Deep Socket, 12 Pt.	1-7/16"
4648	1/2" Drive Deep Socket, 12 Pt.	1-1/2"
Note: Display Board	measures 24" x 24". Display Header measu	res 24" x 5".

* * * * * MADE IN USA







CHROME SOCKETS

METRIC SOCKETS

D958-61 Pieces, 1/2" & 3/4" Drive 12 Pt. Sockets

PART NUMBER	DESCRIPTION	SIZE
41-09mm	1/2" Drive Metric Standard Socket, 12 Pt.	9mm
41-10mm	1/2" Drive Metric Standard Socket, 12 Pt.	10mm
41-11mm	1/2" Drive Metric Standard Socket, 12 Pt.	11mm
41-12mm	1/2" Drive Metric Standard Socket, 12 Pt.	12mm
41-13mm	1/2" Drive Metric Standard Socket, 12 Pt.	13mm
41-14mm	1/2" Drive Metric Standard Socket, 12 Pt.	14mm
41-15mm	1/2" Drive Metric Standard Socket, 12 Pt.	15mm
41-16mm	1/2" Drive Metric Standard Socket, 12 Pt.	16mm
41-17mm	1/2" Drive Metric Standard Socket, 12 Pt.	17mm
41-18mm	1/2" Drive Metric Standard Socket, 12 Pt.	18mm
41-19mm	1/2" Drive Metric Standard Socket, 12 Pt.	19mm
41-20mm	1/2" Drive Metric Standard Socket, 12 Pt.	20mm
41-21mm	1/2" Drive Metric Standard Socket, 12 Pt.	21mm
41-22mm	1/2" Drive Metric Standard Socket, 12 Pt.	22mm
41-23mm	1/2" Drive Metric Standard Socket, 12 Pt.	23mm
41-24mm	1/2" Drive Metric Standard Socket, 12 Pt.	24mm
41-25mm	1/2" Drive Metric Standard Socket, 12 Pt.	25mm
41-26mm	1/2" Drive Metric Standard Socket, 12 Pt.	26mm
41-27mm	1/2" Drive Metric Standard Socket, 12 Pt.	27mm
41-30mm	1/2" Drive Metric Standard Socket, 12 Pt.	30mm
41-32mm	1/2" Drive Metric Standard Socket, 12 Pt.	32mm
41-36mm	1/2" Drive Metric Standard Socket, 12 Pt.	36mm
42-06mm	1/2" Drive Metric Hex Bit Socket	6mm
42-08mm	1/2" Drive Metric Hex Bit Socket	8mm
42-10mm	1/2" Drive Metric Hex Bit Socket	10mm
42-12mm	1/2" Drive Metric Hex Bit Socket	12mm
42-14mm	1/2" Drive Metric Hex Bit Socket	14mm
42-17mm	1/2" Drive Metric Hex Bit Socket	17mm
46-15mm	1/2" Drive Metric Deep Socket, 12 Pt.	15mm
46-17mm	1/2" Drive Metric Deep Socket, 12 Pt.	17mm
46-18mm	1/2" Drive Metric Deep Socket, 12 Pt.	18mm
46-19mm	1/2" Drive Metric Deep Socket, 12 Pt.	19mm
46-20mm	1/2" Drive Metric Deep Socket, 12 Pt.	20mm
46-21mm	1/2" Drive Metric Deep Socket, 12 Pt.	21mm
46-22mm	1/2" Drive Metric Deep Socket, 12 Pt.	22mm
46-24mm	1/2" Drive Metric Deep Socket, 12 Pt.	24mm
46-25mm	1/2" Drive Metric Deep Socket, 12 Pt.	25mm
46-26mm	1/2" Drive Metric Deep Socket, 12 Pt.	26mm
61-19mm	3/4" Drive Metric Standard Socket, 12 Pt.	19mm
61-21mm	3/4" Drive Metric Standard Socket, 12 Pt.	21mm
61-22mm	3/4" Drive Metric Standard Socket, 12 Pt.	22mm

PART NUMBER	DESCRIPTION	SIZE
61-23mm	3/4" Drive Metric Standard Socket, 12 Pt.	23mm
61-24mm	3/4" Drive Metric Standard Socket, 12 Pt.	24mm
61-25mm	3/4" Drive Metric Standard Socket, 12 Pt.	25mm
61-26mm	3/4" Drive Metric Standard Socket, 12 Pt.	26mm
61-27mm	3/4" Drive Metric Standard Socket, 12 Pt.	27mm
61-28mm	3/4" Drive Metric Standard Socket, 12 Pt.	28mm
61-29mm	3/4" Drive Metric Standard Socket, 12 Pt.	29mm
61-30mm	3/4" Drive Metric Standard Socket, 12 Pt.	30mm
61-32mm	3/4" Drive Metric Standard Socket, 12 Pt.	32mm
61-35mm	3/4" Drive Metric Standard Socket, 12 Pt.	35mm
61-36mm	3/4" Drive Metric Standard Socket, 12 Pt.	36mm
61-38mm	3/4" Drive Metric Standard Socket, 12 Pt.	38mm
61-41mm	3/4" Drive Metric Standard Socket, 12 Pt.	41mm
61-42mm	3/4" Drive Metric Standard Socket, 12 Pt.	42mm
61-46mm	3/4" Drive Metric Standard Socket, 12 Pt.	46mm
61-50mm	3/4" Drive Metric Standard Socket, 12 Pt.	50mm
61-54mm	3/4" Drive Metric Standard Socket, 12 Pt.	54mm
61-55mm	3/4" Drive Metric Standard Socket, 12 Pt.	55mm
61-58mm	3/4" Drive Metric Standard Socket, 12 Pt.	58mm
61-60mm	3/4" Drive Metric Standard Socket, 12 Pt.	60mm
Note: Display B	oard measures 24" x 24".	

Display Header measures 24" x 5".

 $\langle u \rangle$













CHROME ACCESSORIES



FRACTIONAL HANDLES & ATTACHMENTS

 $\langle u \rangle$

D946–17 Pieces, 1/2" Drive Handles & Attachments

PART NUMBER	DESCRIPTION	SIZE
4400	1/2" Drive Ratchet, Nitrile Comfort Grip Handle	10-1/2"
4402	1/2" Drive Extension	1-1/2"
4405	1/2" Drive Extension	5"
4409	1/2" Drive Wobble Extension	1-1/2"
4410	1/2" Drive Extension	10"
4420	1/2" Drive Extension	20"
4425	1/2" Drive Ratchet, Long Knurled Grip Handle	15"
4426	1/2" Drive Ratchet, Knurled Grip Handle	10-1/4"
4435	1/2" Drive Flex Handle	18"
4437	1/2" Drive Flex Handle	10-5/8"
4438	1/2" Drive Flex Handle	18"
4439	1/2" Drive Flex Handle	18"
4443	1/2" Drive Sliding T	10-11/16"
4445L	1/2" Drive Speeder	16-3/4"
4480	1/2" Drive Ratchet, Open Head, Pear Shape	10-1/2"
4490	1/2" Drive Ratchet, Double Pawl, Contour Grip	11"
4494	1/2" Drive Ratchet, Double Pawl, Contour Grip	15"
Note: Display Bo	pard measures 24" x 24". Display Header measures 24" x	5".





* * * * * MADE IN USA





WARNING: COMFORT OR PLASTIC GRIPS DO NOT PROTECT AGAINST ELECTRIC SHOCK



IMPACT SOCKETS & ACCESSORIES

(u)



D953–55 Pieces, 1/2" Drive 6 Pt. & 12 Pt. Std. & Deep Impact Sockets & Attachments

PART NUMBER	DESCRIPTION	SIZE	PART NUMBER	DESCRIPTION	SIZE
4800	1/2" Drive Impact Universal Joint	2-11/16"	4930	1/2" Drive Deep Impact Socket, 6 Pt.	15/16"
4812	1/2" Drive Standard Impact Socket, 6 Pt.	3/8"	4932	1/2" Drive Deep Impact Socket, 6 Pt.	1"
4814	1/2" Drive Standard Impact Socket, 6 Pt.	7/16"	4934	1/2" Drive Deep Impact Socket, 6 Pt.	1-1/16"
4816	1/2" Drive Standard Impact Socket, 6 Pt.	1/2"	4936	1/2" Drive Deep Impact Socket, 6 Pt.	1-1/8"
4818	1/2" Drive Standard Impact Socket, 6 Pt.	9/16"	4940	1/2" Drive Deep Impact Socket, 6 Pt.	1-1/4"
4820	1/2" Drive Standard Impact Socket, 6 Pt.	5/8"	4942	1/2" Drive Deep Impact Socket, 6 Pt.	1-5/16"
4822	1/2" Drive Standard Impact Socket, 6 Pt.	11/16"	4944	1/2" Drive Deep Impact Socket, 6 Pt.	1-3/8"
4824	1/2" Drive Standard Impact Socket, 6 Pt.	3/4"	4946	1/2" Drive Deep Impact Socket, 6 Pt.	1-7/16"
4826	1/2" Drive Standard Impact Socket, 6 Pt.	13/16"	4948	1/2" Drive Deep Impact Socket, 6 Pt.	1-1/2"
4828	1/2" Drive Standard Impact Socket, 6 Pt.	7/8"	4964	1/2" Drive Deep Impact Socket, 12 Pt.	7/16"
4830	1/2" Drive Standard Impact Socket, 6 Pt.	15/16"	4966	1/2" Drive Deep Impact Socket, 12 Pt.	1/2"
4832	1/2" Drive Standard Impact Socket, 6 Pt.	1"	4968	1/2" Drive Deep Impact Socket, 12 Pt.	9/16"
4834	1/2" Drive Standard Impact Socket, 6 Pt.	1-1/16"	4970	1/2" Drive Deep Impact Socket, 12 Pt.	5/8"
4836	1/2" Drive Standard Impact Socket, 6 Pt.	1-1/8"	4972	1/2" Drive Deep Impact Socket, 12 Pt.	11/16"
4838	1/2" Drive Standard Impact Socket, 6 Pt.	1-3/16"	4974	1/2" Drive Deep Impact Socket, 12 Pt.	3/4"
4840	1/2" Drive Standard Impact Socket, 6 Pt.	1-1/4"	Note: Eacl	h Display Board measures 24" x 24".	
4842	1/2" Drive Standard Impact Socket, 6 Pt.	1-5/16"	Display He	eader measures 24" x 5".	
4844	1/2" Drive Standard Impact Socket, 6 Pt.	1-3/8"	14		
4846	1/2" Drive Standard Impact Socket, 6 Pt.	1-7/16"	- 6		
4848	1/2" Drive Standard Impact Socket, 6 Pt.	1-1/2"			
4864	1/2" Drive Standard Impact Socket, 12 Pt.	7/16"	-	I DEGAG RESPECT AND	
4866	1/2" Drive Standard Impact Socket, 12 Pt.	1/2"		- @ whister root.	
4868	1/2" Drive Standard Impact Socket, 12 Pt.	9/16"		Concerns Concerns (Dr.	
4870	1/2" Drive Standard Impact Socket, 12 Pt.	5/8"		AR DEGENOR OUT IN	
4872	1/2" Drive Standard Impact Socket, 12 Pt.	11/16"		A A A T T T T T T T T T T T T T	
4874	1/2" Drive Standard Impact Socket, 12 Pt.	3/4"			
4900	1/2" Drive Impact Adaptor				
4902	1/2" Drive Impact Adaptor			REPAIR FOR THE A PROPERTY	
4903	1/2" Drive Impact Pin Lock Extensions	2"		AAAAAAA DO DO	
4905	1/2" Drive Impact Ball Lock Extensions	5"			
4909	1/2" Drive Impact Pin Lock Extensions	10"		The second secon	
4912	1/2" Drive Deep Impact Socket, 6 Pt.	3/8"			
4914	1/2" Drive Deep Impact Socket, 6 Pt.	7/16"			
4916	1/2" Drive Deep Impact Socket, 6 Pt.	1/2"	100	N . N	
4918	1/2" Drive Deep Impact Socket, 6 Pt.	9/16"			
4920	1/2" Drive Deep Impact Socket, 6 Pt.	5/8"			
4922	1/2" Drive Deep Impact Socket, 6 Pt.	11/16"			
4924	1/2" Drive Deep Impact Socket, 6 Pt.	3/4"			
	1/2" Drive Deep Impact Socket, 6 Pt.1/2" Drive Deep Impact Socket, 6 Pt.	3/4" 13/16"			



* * * * * MADE IN USA



WRIGHTTOOL.COM





WRIGHT 😡

IMPACT SOCKETS & ACCESSORIES





FRACTIONAL IMPACT SOCKETS & ATTACHMENTS

 $\langle u \rangle$

D985–44 Pieces, 3/4" Drive 6 Pt. & 12 Pt. Standard Impact Sockets & Attachments

PART NUMBER	DESCRIPTION	SIZE
6218	3/4" Drive Hex Bit Socket	9/16"
6220	3/4" Drive Hex Bit Socket	5/8"
6224	3/4" Drive Hex Bit Socket	3/4"
6228	3/4" Drive Hex Bit Socket	7/8"
6232	3/4" Drive Hex Bit Socket	1"
67H18	3/4" Drive Standard Impact Socket, 12 Pt.	9/16"
67H20	3/4" Drive Standard Impact Socket, 12 Pt.	5/8"
67H22	3/4" Drive Standard Impact Socket, 12 Pt.	11/16"
67H24	3/4" Drive Standard Impact Socket, 12 Pt.	3/4"
67H26	3/4" Drive Standard Impact Socket, 12 Pt.	13/16"
67H28	3/4" Drive Standard Impact Socket, 12 Pt.	7/8"
67H30	3/4" Drive Standard Impact Socket, 12 Pt.	15/16"
67H32	3/4" Drive Standard Impact Socket, 12 Pt.	1"
6800	3/4" Drive Impact Universal Joint	
6818	3/4" Drive Standard Impact Socket, 6 Pt.	9/16"
6820	3/4" Drive Standard Impact Socket, 6 Pt.	5/8"
6822	3/4" Drive Standard Impact Socket, 6 Pt.	11/16"
6824	3/4" Drive Standard Impact Socket, 6 Pt.	3/4"
6826	3/4" Drive Standard Impact Socket, 6 Pt.	13/16"
6828	3/4" Drive Standard Impact Socket, 6 Pt.	7/8"
6830	3/4" Drive Standard Impact Socket, 6 Pt.	15/16"
6832	3/4" Drive Standard Impact Socket, 6 Pt.	1"
6834	3/4" Drive Standard Impact Socket, 6 Pt.	1-1/16"
6836	3/4" Drive Standard Impact Socket, 6 Pt.	1-1/8"
6838	3/4" Drive Standard Impact Socket, 6 Pt.	1-3/16"
6840	3/4" Drive Standard Impact Socket, 6 Pt.	1-1/4"
6842	3/4" Drive Standard Impact Socket, 6 Pt.	1-5/16"
6844	3/4" Drive Standard Impact Socket, 6 Pt.	1-3/8"
6846	3/4" Drive Standard Impact Socket, 6 Pt.	•
	3/4" Drive Standard Impact Socket, 6 Pt.	1-7/16"
6848		1-1/2"
6850	3/4" Drive Standard Impact Socket, 6 Pt.	1-9/16"
6852	3/4" Drive Standard Impact Socket, 6 Pt.	1-5/8"
6854	3/4" Drive Standard Impact Socket, 6 Pt.	1-11/16"
6856	3/4" Drive Standard Impact Socket, 6 Pt.	1-3/4"
6858	3/4" Drive Standard Impact Socket, 6 Pt.	1-13/16"
6860	3/4" Drive Standard Impact Socket, 6 Pt.	1-7/8"
6862	3/4" Drive Standard Impact Socket, 6 Pt.	1-15/16"
6864	3/4" Drive Standard Impact Socket, 6 Pt.	2"
6900	3/4" Drive Impact Adaptor	
6901	3/4" Drive Impact Adaptor	
6907	3/4" Drive Impact Extension	7"
6910	3/4" Drive Impact Extension	10"
6913	3/4" Drive Impact Extension	13"
8900	1" Drive Impact Adaptor	
Note: Each Display I	Board measures 24" x 24". Display Header measures	24" x 5".









IMPACT SOCKETS



FRACTIONAL DEEP IMPACT SOCKETS

 $\langle u \rangle$

D986-33 Pieces, 3/4" Drive 6 Pt. & 12 Pt. Deep Impact Sockets

PART NUMBER	DESCRIPTION	SIZE
6918	3/4" Drive Deep Impact, 6 Pt.	9/16"
6920	3/4" Drive Deep Impact, 6 Pt.	5/8"
6922	3/4" Drive Deep Impact, 6 Pt.	11/16"
6924	3/4" Drive Deep Impact, 6 Pt.	3/4"
6926	3/4" Drive Deep Impact, 6 Pt.	13/16"
6928	3/4" Drive Deep Impact, 6 Pt.	7/8"
6930	3/4" Drive Deep Impact, 6 Pt.	15/16"
6932	3/4" Drive Deep Impact, 6 Pt.	1"
6934	3/4" Drive Deep Impact, 6 Pt.	1-1/16"
6936	3/4" Drive Deep Impact, 6 Pt.	1-1/8"
6938	3/4" Drive Deep Impact, 6 Pt.	1-3/16"
6940	3/4" Drive Deep Impact, 6 Pt.	1-1/4"
6942	3/4" Drive Deep Impact, 6 Pt.	1-5/16"
6944	3/4" Drive Deep Impact, 6 Pt.	1-3/8"
6946	3/4" Drive Deep Impact, 6 Pt.	1-7/16"
6948	3/4" Drive Deep Impact, 6 Pt.	1-1/2"
6950	3/4" Drive Deep Impact, 6 Pt.	1-9/16"
6952	3/4" Drive Deep Impact, 6 Pt.	1-5/8"
6954	3/4" Drive Deep Impact, 6 Pt.	1-11/16"
6956	3/4" Drive Deep Impact, 6 Pt.	1-3/4"
6958	3/4" Drive Deep Impact, 6 Pt.	1-13/16"
6960	3/4" Drive Deep Impact, 6 Pt.	1-7/8"
6962	3/4" Drive Deep Impact, 6 Pt.	1-15/16"
6964	3/4" Drive Deep Impact, 6 Pt.	2"
6968	3/4" Drive Deep Impact, 6 Pt.	2-1/8"
6969	3/4" Drive Deep Impact, 12 Pt.	9/16"
6970	3/4" Drive Deep Impact, 12 Pt.	5/8"
6972	3/4" Drive Deep Impact, 12 Pt.	11/16"
6974	3/4" Drive Deep Impact, 12 Pt.	3/4"
6976	3/4" Drive Deep Impact, 12 Pt.	13/16"
6978	3/4" Drive Deep Impact, 12 Pt.	7/8"
6980	3/4" Drive Deep Impact, 12 Pt.	15/16"
6982	3/4" Drive Deep Impact, 12 Pt.	1"
Note: Each Display Bo	ard measures 24" x 24". Display Header meas	sures 24" x 5".

* * * * * MADE IN USA



WRIGHTTOOL.COM





IMPACT SOCKETS

METRIC IMPACT SOCKETS

D959–94 Pieces, 3/8" & 1/2" Drive 6 Pt. Standard & Deep Impact Sockets

PART NUMBER	DESCRIPTION	SIZE	PART NUMBER	DESCRIPTION	SIZE
38-06mm	3/8" Drive Metric Standard Impact Socket, 6 Pt.	6mm	48-17mm	1/2" Drive Metric Standard Impact Socket, 6 Pt.	17mm
8-07mm	3/8" Drive Metric Standard Impact Socket, 6 Pt.	7mm	48-18mm	1/2" Drive Metric Standard Impact Socket, 6 Pt.	18mm
8-08mm	3/8" Drive Metric Standard Impact Socket, 6 Pt.	8mm	48-19mm	1/2" Drive Metric Standard Impact Socket, 6 Pt.	19mm
8-09mm	3/8" Drive Metric Standard Impact Socket, 6 Pt.	9mm	48-20mm	1/2" Drive Metric Standard Impact Socket, 6 Pt.	20mm
8-10mm	3/8" Drive Metric Standard Impact Socket, 6 Pt.	10mm	48-21mm	1/2" Drive Metric Standard Impact Socket, 6 Pt.	21mm
8-11mm	3/8" Drive Metric Standard Impact Socket, 6 Pt.	11mm	48-22mm	1/2" Drive Metric Standard Impact Socket, 6 Pt.	22mm
8-12mm	3/8" Drive Metric Standard Impact Socket, 6 Pt.	12mm	48-23mm	1/2" Drive Metric Standard Impact Socket, 6 Pt.	23mm
8-13mm	3/8" Drive Metric Standard Impact Socket, 6 Pt.	13mm	48-24mm	1/2" Drive Metric Standard Impact Socket, 6 Pt.	24mm
8-14mm	3/8" Drive Metric Standard Impact Socket, 6 Pt.	14mm	48-25mm	1/2" Drive Metric Standard Impact Socket, 6 Pt.	25mm
8-15mm	3/8" Drive Metric Standard Impact Socket, 6 Pt.	15mm	48-26mm	1/2" Drive Metric Standard Impact Socket, 6 Pt.	26mm
8-16mm	3/8" Drive Metric Standard Impact Socket, 6 Pt.	16mm	48-27mm	1/2" Drive Metric Standard Impact Socket, 6 Pt.	27mm
8-17mm	3/8" Drive Metric Standard Impact Socket, 6 Pt.	17mm	48-28mm	1/2" Drive Metric Standard Impact Socket, 6 Pt.	28mm
8-18mm	3/8" Drive Metric Standard Impact Socket, 6 Pt.	18mm	48-30mm	1/2" Drive Metric Standard Impact Socket, 6 Pt.	30mm
8-19mm	3/8" Drive Metric Standard Impact Socket, 6 Pt.	19mm	48-32mm	1/2" Drive Metric Standard Impact Socket, 6 Pt.	32mm
8-50mm	3/8" Drive Metric Std. Univ. Power Socket, 6 Pt.	10mm	48-36mm	1/2" Drive Metric Standard Impact Socket, 6 Pt.	36mm
8-51mm	3/8" Drive Metric Std. Univ. Power Socket, 6 Pt.	11mm	49-10mm	1/2" Drive Metric Deep Impact Socket, 6 Pt.	10mm
8-52mm	3/8" Drive Metric Std. Univ. Power Socket, 6 Pt.	12mm	49-11mm	1/2" Drive Metric Deep Impact Socket, 6 Pt.	11mm
8-53mm	3/8" Drive Metric Std. Univ. Power Socket, 6 Pt.	13mm	49-12mm	1/2" Drive Metric Deep Impact Socket, 6 Pt.	12mm
8-54mm	3/8" Drive Metric Std. Univ. Power Socket, 6 Pt.	14mm	49-13mm	1/2" Drive Metric Deep Impact Socket, 6 Pt.	13mm
8-55mm	3/8" Drive Metric Std. Univ. Power Socket, 6 Pt.	15mm	49-14mm	1/2" Drive Metric Deep Impact Socket, 6 Pt.	14mm
		16mm	49-15mm		15mm
8-56mm 8-57mm	3/8" Drive Metric Std. Univ. Power Socket, 6 Pt. 3/8" Drive Metric Std. Univ. Power Socket, 6 Pt.	17mm	49-16mm	1/2" Drive Metric Deep Impact Socket, 6 Pt. 1/2" Drive Metric Deep Impact Socket, 6 Pt.	
					16mm
8-58mm	3/8" Drive Metric Std. Univ. Power Socket, 6 Pt.	18mm	49-17mm	1/2" Drive Metric Deep Impact Socket, 6 Pt.	17mm
8-59mm	3/8" Drive Metric Std. Univ. Power Socket, 6 Pt.	19mm	49-18mm	1/2" Drive Metric Deep Impact Socket, 6 Pt.	18mm
9-06mm	3/8" Drive Metric Deep Impact Socket, 6 Pt.	6mm	49-19mm	1/2" Drive Metric Deep Impact Socket, 6 Pt.	19mm
9-07mm	3/8" Drive Metric Deep Impact Socket, 6 Pt.	7mm	49-20mm	1/2" Drive Metric Deep Impact Socket, 6 Pt.	20mm
9-08mm	3/8" Drive Metric Deep Impact Socket, 6 Pt.	8mm	49-21mm	1/2" Drive Metric Deep Impact Socket, 6 Pt.	21mm
9-09mm	3/8" Drive Metric Deep Impact Socket, 6 Pt.	9mm	49-22mm	1/2" Drive Metric Deep Impact Socket, 6 Pt.	22mm
9-10mm	3/8" Drive Metric Deep Impact Socket, 6 Pt.	10mm	49-23mm	1/2" Drive Metric Deep Impact Socket, 6 Pt.	23mm
9-11mm	3/8" Drive Metric Deep Impact Socket, 6 Pt.	11mm	49-24mm	1/2" Drive Metric Deep Impact Socket, 6 Pt.	24mm
9-12mm	3/8" Drive Metric Deep Impact Socket, 6 Pt.	12mm	49-27mm	1/2" Drive Metric Deep Impact Socket, 6 Pt.	27mm
9-13mm	3/8" Drive Metric Deep Impact Socket, 6 Pt.	13mm	49-29mm	1/2" Drive Metric Deep Impact Socket, 6 Pt.	29mm
9-14mm	3/8" Drive Metric Deep Impact Socket, 6 Pt.	14mm	49-30mm	1/2" Drive Metric Deep Impact Socket, 6 Pt.	30mm
9-15mm	3/8" Drive Metric Deep Impact Socket, 6 Pt.	15mm	49-32mm	1/2" Drive Metric Deep Impact Socket, 6 Pt.	32mm
9-16mm	3/8" Drive Metric Deep Impact Socket, 6 Pt.	16mm	49-34mm	1/2" Drive Metric Deep Impact Socket, 6 Pt.	34mm
9-17mm	3/8" Drive Metric Deep Impact Socket, 6 Pt.	17mm	49-35mm	1/2" Drive Metric Deep Impact Socket, 6 Pt.	35mm
9-18mm	3/8" Drive Metric Deep Impact Socket, 6 Pt.	18mm	49-36mm	1/2" Drive Metric Deep Impact Socket, 6 Pt.	36mm
9-19mm	3/8" Drive Metric Deep Impact Socket, 6 Pt.	19mm	Note: Each Dis	splay Board measures 24" x 24".	
9-50mm	3/8" Drive Metric Deep Univ. Power Socket, 6 Pt.	10mm	Display Heade	r measures 24" x 5".	
9-51mm	3/8" Drive Metric Deep Univ. Power Socket, 6 Pt.	11mm			
9-52mm	3/8" Drive Metric Deep Univ. Power Socket, 6 Pt.	12mm			
9-53mm	3/8" Drive Metric Deep Univ. Power Socket, 6 Pt.	13mm	()		
9-54mm	3/8" Drive Metric Deep Univ. Power Socket, 6 Pt.	14mm		CHERIC HERITET	
9-55mm	3/8" Drive Metric Deep Univ. Power Socket, 6 Pt.	15mm		ALC: NO. OF CONTRACTOR OF CONTRACTOR	
9-56mm	3/8" Drive Metric Deep Univ. Power Socket, 6 Pt.	16mm		AAAAAA LEELELUUU	
9-57mm	3/8" Drive Metric Deep Univ. Power Socket, 6 Pt.	17mm	and the second		
9-58mm	3/8" Drive Metric Deep Univ. Power Socket, 6 Pt.	18mm	0.00		
9-59mm	3/8" Drive Metric Deep Univ. Power Socket, 6 Pt.	19mm		accounter and a second s	
8-10mm	1/2" Drive Metric Standard Impact Socket, 6 Pt.	10mm			
8-11mm	1/2" Drive Metric Standard Impact Socket, 6 Pt.	11mm		an a	
8-12mm	1/2" Drive Metric Standard Impact Socket, 6 Pt.	12mm	DODE		
8-13mm	1/2" Drive Metric Standard Impact Socket, 6 Pt.	13mm		THE A CALL AND THE STREET & S.	
8-14mm	1/2" Drive Metric Standard Impact Socket, 6 Pt.	14mm	1 Carporney		
8-15mm	1/2" Drive Metric Standard Impact Socket, 6 Pt.	15mm			
0-15mm	1/2" Drive Metric Standard Impact Socket, 6 Pt.	16mm		a a state and a second	

(IJ)





48-16mm

WRIGHTTOOL.COM

1/2" Drive Metric Standard Impact Socket, 6 Pt.



16mm





WRIGHT 😡

IMPACT SOCKETS





METRIC IMPACT SOCKETS

(u)

D960-43 Pieces, 3/4" Drive 6 Pt. Standard & Deep Impact Sockets

PART NUMBER	DESCRIPTION	SIZE
62-14mm	3/4" Drive Metric Hex Bit Socket	14mm
62-17mm	3/4" Drive Metric Hex Bit Socket	17mm
62-19mm	3/4" Drive Metric Hex Bit Socket	19mm
62-22mm	3/4" Drive Metric Hex Bit Socket	22mm
62-24mm	3/4" Drive Metric Hex Bit Socket	24mm
68-17mm	3/4" Drive Metric Standard Impact Socket, 6 Pt.	17mm
68-19mm	3/4" Drive Metric Standard Impact Socket, 6 Pt.	19mm
68-20mm	3/4" Drive Metric Standard Impact Socket, 6 Pt.	20mm
68-21mm	3/4" Drive Metric Standard Impact Socket, 6 Pt.	21mm
68-22mm	3/4" Drive Metric Standard Impact Socket, 6 Pt.	22mm
68-23mm	3/4" Drive Metric Standard Impact Socket, 6 Pt.	23mm
68-24mm	3/4" Drive Metric Standard Impact Socket, 6 Pt.	24mm
68-26mm	3/4" Drive Metric Standard Impact Socket, 6 Pt.	26mm
68-27mm	3/4" Drive Metric Standard Impact Socket, 6 Pt.	27mm
68-28mm	3/4" Drive Metric Standard Impact Socket, 6 Pt.	28mm
68-29mm	3/4" Drive Metric Standard Impact Socket, 6 Pt.	29mm
68-30mm	3/4" Drive Metric Standard Impact Socket, 6 Pt.	30mm
68-32mm	3/4" Drive Metric Standard Impact Socket, 6 Pt.	32mm
68-33mm	3/4" Drive Metric Standard Impact Socket, 6 Pt.	33mm
68-34mm	3/4" Drive Metric Standard Impact Socket, 6 Pt.	34mm
68-35mm	3/4" Drive Metric Standard Impact Socket, 6 Pt.	35mm
68-36mm	3/4" Drive Metric Standard Impact Socket, 6 Pt.	36mm
68-38mm	3/4" Drive Metric Standard Impact Socket, 6 Pt.	38mm
68-41mm	3/4" Drive Metric Standard Impact Socket, 6 Pt.	41mm
68-42mm	3/4" Drive Metric Standard Impact Socket, 6 Pt.	42mm
68-43mm	3/4" Drive Metric Standard Impact Socket, 6 Pt.	43mm
68-46mm	3/4" Drive Metric Standard Impact Socket, 6 Pt.	46mm
68-50mm	3/4" Drive Metric Standard Impact Socket, 6 Pt.	50mm
69-19mm	3/4" Drive Metric Deep Impact Socket, 6 Pt.	19mm
69-21mm	3/4" Drive Metric Deep Impact Socket, 6 Pt.	21mm
69-22mm	3/4" Drive Metric Deep Impact Socket, 6 Pt.	22mm
69-23mm	3/4" Drive Metric Deep Impact Socket, 6 Pt.	23mm
69-24mm	3/4" Drive Metric Deep Impact Socket, 6 Pt.	24mm
69-26mm	3/4" Drive Metric Deep Impact Socket, 6 Pt.	26mm
69-27mm	3/4" Drive Metric Deep Impact Socket, 6 Pt.	27mm
69-30mm	3/4" Drive Metric Deep Impact Socket, 6 Pt.	30mm
69-32mm	3/4" Drive Metric Deep Impact Socket, 6 Pt.	32mm
69-33mm	3/4" Drive Metric Deep Impact Socket, 6 Pt.	33mm
69-35mm	3/4" Drive Metric Deep Impact Socket, 6 Pt.	35mm
69-36mm	3/4" Drive Metric Deep Impact Socket, 6 Pt.	36mm
69-38mm	3/4" Drive Metric Deep Impact Socket, 6 Pt.	38mm
69-41mm	3/4" Drive Metric Deep Impact Socket, 6 Pt.	41mm
69-43mm	3/4" Drive Metric Deep Impact Socket, 6 Pt.	43mm
Note: Each Display	Board measures 24" x 24". Display Header measures 24" x 5	5".









SCREWDRIVERS





SCREWDRIVERS

 $\langle u \rangle$

D973-28 Pieces, Jumbo Three-Flute Ergonomic Handle

PART NUMBER	DESCRIPTION	SIZE	PART NUMBER	DESCRIPTION	SIZE
9101	Phillips Screwdriver #2	1-1/2"	9137	Square Shank Standard Tip, 3/8"	12"
9103	Phillips Screwdriver #0	3"	9118	Cabinet Tip Screwdriver, 1/4"	10"
9104	Phillips Screwdriver #1	3"	9122	Round Shank Screwdriver, 1/4"	1-1/2"
9105	Phillips Screwdriver #2	4"	9123	Round Shank Screwdriver, 1/4"	4"
9106	Phillips Screwdriver #3	6"	9124	Round Shank Screwdriver, 1/4"	6"
9107	Phillips Screwdriver #1	8"	9125	Round Shank Screwdriver, 5/16"	6"
9108	Phillips Screwdriver #2	8"	9126	Round Shank Screwdriver, 3/8"	8"
9109	Phillips Screwdriver #4	8"	9127	Round Shank Screwdriver, 3/8"	10"
9112	Cabinet Tip Screwdriver, 1/8"	3"	9128	Round Shank Screwdriver, 3/8"	12"
9113	Cabinet Tip Screwdriver, 1/8"	5"	9132	Square Shank Screwdriver, 1/4"	4"
9162†	Cabinet Tip Screwdriver, 3/16"	3"	9133	Square Shank Screwdriver, 1/4"	6"
9115	Cabinet Tip Screwdriver, 3/16"	4"	9134	Square Shank Screwdriver, 5/16"	6"
9116	Cabinet Tip Screwdriver, 3/16"	6"	9135	Square Shank Standard Tip, 3/8"	8"
9117	Cabinet Tip Screwdriver, 3/16"	8"	9136	Square Shank Standard Tip, 3/8"	10"
Note: Ea	ch Display Board measures 24	" x 24". [Display He	ader measures 24" x 5".	



WRIGHTTOOL.COM

SCREWDRIVERS

D974⁺-22 Pieces, Large Cushion Grip Handle

PART NUMBER	DESCRIPTION	SIZE
9141†	Cushion Grip Phillips Screwdriver #2	Stubby
9143†	Phillips Screwdriver #1	3"
9144†	Phillips Screwdriver #2	4"
9106†	Phillips Screwdriver #3	6"
9109†	Phillips Screwdriver #4	8"
9151+	Cushion Grip Round Shank Screwdriver 1/4"	1-1/2"
9152†	Cushion Grip Round Shank Screwdriver 1/4"	4"
9153†	Cushion Grip Round Shank Screwdriver 1/4"	6"
9154†	Cushion Grip Round Shank Screwdriver 5/16"	6"
9155†	Cushion Grip Round Shank Screwdriver 3/8"	8"
9156†	Cushion Grip Round Shank Screwdriver 3/8"	10"
9157†	Cushion Grip Round Shank Screwdriver 3/8"	12"
9162†	Cushion Grip Cabinet Tip Screwdriver 3/16"	3"
9164†	Cushion Grip Cabinet Tip Screwdriver 3/16"	6"
9165†	Cushion Grip Cabinet Tip Screwdriver 3/16"	8"
9166†	Cushion Grip Cabinet Tip Screwdriver 1/4"	10"
9172†	Cushion Grip Square Shank Screwdriver 1/4"	4"
9173†	Cushion Grip Square Shank Screwdriver 1/4"	6"
9174†	Cushion Grip Square Shank Screwdriver 5/16"	6"
9175†	Cushion Grip Square Shank Screwdriver 3/8"	8"
9176†	Cushion Grip Square Shank Screwdriver 3/8"	10"
9177 ⁺	Cushion Grip Square Shank Screwdriver 3/8"	12"



WARNING: WEAR SAFETY GOGGLES USER AND BYSTANDER \Rightarrow









DISPLAY BOARD COMPONENTS







 $\langle u \rangle$


Header must be ordered separately. The socket portion of the Wright Tool selling displays are modular. The components listed below are available to customize your tool offering.

KEY	PART NUMBER	DESCRIPTION
A	D938B	Display board 24" x 24" peg board (1)
в	D938Bracket	Clips to attach trays to pegboard (1 pair)
0	D938Leg	Allow board to stand on counter or shelf (1 pair)
D	D938FOUR D938SIX	Socket divider for 4" tray [1] Socket divider for 6" tray [1]
E	D938TRAY4SH	4" tray for 1/4" drive sockets, shown [1]
F	D938TRAY6ST	6" tray for all drive size sockets [1]
G	D938HEADER	24" x 5" header (1)
н	D971HOOK	4-1/2" metal hook (pack of 10)
NOT SHOWN	D938TRAY4ST	4" tray for all drive size sockets









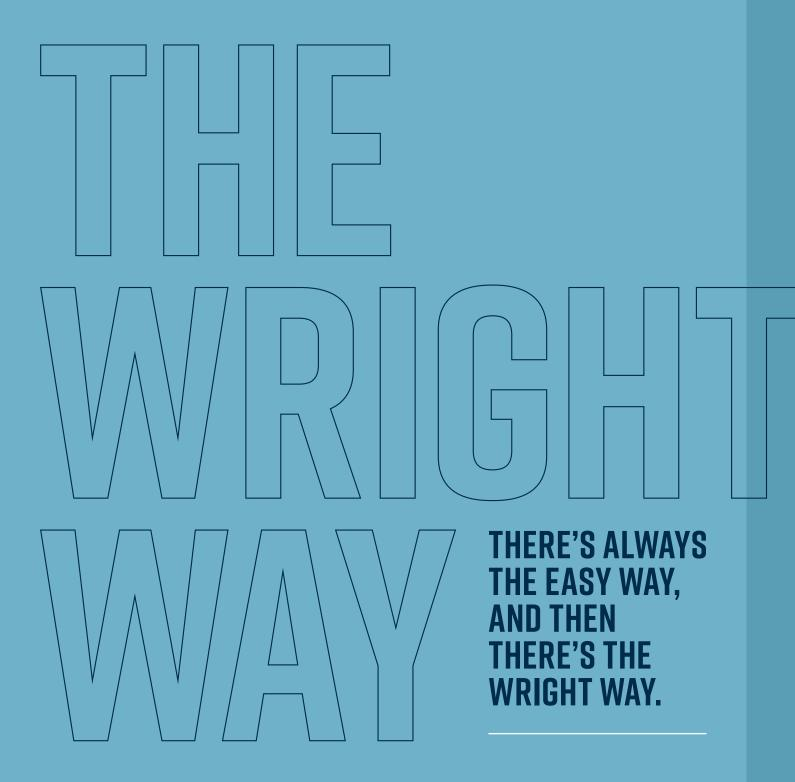








WRIGHT



Since 1927, 'hard work' has been more than just a slogan and 'easy' just isn't part of our family vocabulary. Getting the job done is the truest test of any tool however, ensuring your safety is our company's purpose.

FOR MORE DETAILS ON OUR SAFETY TRAINING PROGRAM OR ANY OF OUR PRODUCTS VISIT WRIGHTTOOL.COM/WRIGHTWAY

CONVERSION CHART



CONVERSION CHART SHOWING MILLIMETER SIZES, FRACTIONAL AND DECIMAL INCH SIZES

MILLIMETER	DECIMAL EQUIVALENT	FRACTIONAL	MILLIMETER	DECIMAL EQUIVALENT	FRACTIONAL	MILLIMETER	DECIMAL EQUIVALENT	FRACTIONAL	MILLIMETER	DECIMAL EQUIVALENT	FRACTIONA
.1	.0039		1.1	.0433			.0960		4.1	.1614	
.15	.0059		1.15	.0452		2.45	.0964		4.2	.1654	
.2	.0079			.0465			.0980			.1660	
.25	.0098		1.19	.0469	3/64"	2.5	.0984		4.25	.1673	
.3	.0118		1.2	.0472			.0995		4.3	.1693	
	.0135		1.25	.0492			.1015			.1695	
.35	.0138		1.3	.0512		2.6	.1024		4.37	.1719	11/64"
	.0145			.0520			.1040			.1730	
.39	.0156	1/64"	1.35	.0531		2.7	.1063		4.4	.1732	
.4	.0157			.0550			.1065			.1770	
	.0160		1.4	.0551		2.75	.1082		4.5	.1771	
.45	.0177		1.45	.0570		2.78	.1094	7/64"		.1800	
	.0180		1.5	.0591			.1100		4.6	.1811	
.5	.0197			.0595		2.8	.1102			.1820	
	.0200		1.55	.0610			.1110		4.7	.1850	
	.0210		1.59	0.625	1/16"		.1130		4.75	.1870	
55	.0217		1.6	.0629		2.9	.1141		4.76	.1875	3/16"
	.0225			.0635			.1160		4.8	.1890	
6	.0236		1.65	.0649		3.0	.1181			.1910	
	.0240		1.7	.0669			.1200		4.9	.1929	
	.0250			.0670		3.1	.1220			.1935	
65	.0256		1.75	.0689		3.18	.1250	1/8"		.1960	
	.0260			.0700		3.2	.1260		5.0	.1968	
	.0280		1.8	.0709		3.25	.1279			.1990	
.7	.0276		1.85	.0728			.1285		5.1	.2008	
	.0292			.0730		3.3	.1299			.2010	
.75	.0295		1.9	.0748		3.4	.1338		5.16	.2031	13/64"
	.0310			.0760			.1360			.2040	.,.
.79	.0312	1/32"	1.95	.0767		3.5	.1378		5.2	.2047	
.8	.0315		1.98	.0781	5/64"		.1405			.2055	
	.0320			.0785	-,	3.57	.1406	9/64"	5.25	.2067	
	.0330		2.0	.0787		3.6	.1417	0,01	5.3	.2086	
85	.0335		2.05	.0807			.1440			.2090	
	.0350			.0810		3.7	.1457		5.4	.2126	
0	.0354			.0820			.1470			.2130	
	.0360		2.1	.0827		3.75	.1476		5.5	.2165	
	.0370		2.15	.0846			.1495		5.56	.2187	7/32"
 .95	.0374			.0860		 3.8	.1496		5.6	.2205	7752
	.0380		 2.2	.0866			.1520			.2210	
	.0390		2.25	.0885		3.9	.1525		5.7	.2244	
 1.0	.0390			.0880			.1535		5.75	.2263	
	.0394		 2.3	.0890		 3.97	.1562	5/32"		.2280	
	.0400		2.35	.0903			.1570	0/02	 5.8	.2283	
 1.05	.0410			.0925		 4.0	.1570		5.9	.2323	
					3/30"						
	.0420		2.38	.0937 .0945	3/32"		.1590 .1610		 5.95	.2340 .2344	15/64"







CONVERSION CHART



MILLIMETER	DECIMAL EQUIVALENT	FRACTIONAL	MILLIMETER	DECIMAL EQUIVALENT	FRACTIONAL	MILLIMETER	DECIMAL EQUIVALENT	FRACTIONAL
6.0	.2362			.3230		12.0	.4724	
	.2380		8.25	.3248		12.30	.4843	31/64"
6.1	.2401		8.3	.3268		12.5	.4921	
	.2420		8.33	.3281	21/64"	12.7	.5000	1/2"
6.2	.2441		8.4	.3307		13.0	.5118	
6.25	.2460			.3320		13.10	.5156	33/64"
6.3	.2480		8.5	.3346		13.49	.5312	17/32"
6.35	.2500	1/4"	8.6	.3386		13.5	.5315	
6.4	.2520			.3390		13.89	.5469	35/64"
6.5	.2559		8.7	.3425		14.0	.5512	
	.2570		8.73	.3437	11/32"	14.29	.5625	9/16"
5.6	.2598		8.75	.3445		14.5	.5709	
	.2570		8.8	.3465		14.68	.5781	37/64"
5.6	.2598			.3480		15.0	.5906	
	.2610		8.9	.3504		15.08	.5937	19/32"
6.7	.2638		9.0	.3543		15.48	.6094	39/64"
6.75	.2656	17/64"		.3580		15.5	.6102	
6.75	.2657		9.1	.3583		15.88	.6250	5/8"
	.2660		9.13	.3594	23/64"	16.0	.6299	
6.8	.2677		9.2	.3622		16.27	.6406	41/64
6.9	.2716		9.25	.3641		16.5	.6496	
	.2720		9.3	.3661		16.67	.6562	21/32"
7.0	.2756			.3680		17.0	.6693	
	.2770		9.4	.3701		17.07	.6719	43/64"
.1	.2795		9.5	.3740		17.46	.6875	11/16"
	.2811		9.53	.3750	3/8"	17.5	.6890	
.14	.2812	9/32"		.3770		17.86	.7031	45/64"
7.2	.2835		9.6	.3780		18.0	.7087	
7.25	.2854		9.7	.3819		18.26	.7187	23/32"
7.3	.2874		9.75	.3838		18.5	.7283	
	.2900		9.8	.3858		18.65	.7344	47/64"
7.4	.2913			.3860		19.0	.7480	
	.2950		9.9	.3898		19.05	.7500	3/4"
7.5	.2953		9.92	.3906	25/64"	19.45	.7656	49/64"
7.54	.2968	19/64"	10.0	.3937		19.5	.7677	
7.6	.2992			.3970		19.84	.7812	25/32"
	.3020			.4040		20.0	.7874	
7.7	.3031		10.32	.4062	13/32"	20.24	.7969	51/64"
7.75	.3051			.4130		20.5	.8071	
7.8	.3071		10.5	.4134		20.64	.8125	13/16"
7.9	.3110		10.72	.4219	27/64"	21.0	.8268	
7.94	.3125	5/16"	11.0	.4330		21.03	.8281	53/64"
8.0	.3150		11.11	.4375	7/16"	21.43	.8437	27/32"
	.3160		11.5	.4528		21.5	.8465	
8.1	.3189		11.51	.4531	29/64"	21.83	.8594	55/64"

MILLIMETER	DECIMAL EQUIVALENT	FRACTIONAL
22.23	.8750	7/8"
22.5	.8858	
22.62	.8906	57/64"
23.0	.9055	
23.02	.9062	29/32"
23.42	.9219	59/64"
23.5	.9252	
23.81	.9375	15/16"
24.0	.9449	
24.21	.9531	61/64"
24.5	.9646	
24.61	.9687	31/32"
25.0	.9843	
25.03	.9844	63/64"
25.4	1.000	1"









WRIGHT BOLT SIZING CHART



NOMINAL OPENING SIZES OF WRIGHT WRENCHES OR SOCKETS IN INCHES TO FIT STANDARD BOLT HEADS, NUTS AND SCREW HEADS

Locate thread diameter of bolt, nut or screw in extreme left or right column. Then move across to box which has proper identification of bolt, nut or screw at top of vertical column. The size in this particular box is the nominal opening size in inches of the Wright Tool wrenches and sockets that will fit.

(U)

NUTS

WRIGHTTOOL.COM

THREAD DIAMETER OF NUT	FINISHED SERIES & FINISHED THICK NUTS	REGULAR SERIES HEX & SQUARE NUTS	HEAVY SERIES HEX & SQUARE NUTS	MACHINE SCREW NUTS & STOVE BOLT NUTS
	DR SOCKET SIZE	SHOWN BELOV	/	
#0 & 1				5/32"
#2 & 3				3/16"
#4				1/4"
#586				5/16"
#8				11/32"
#10				3/8"
#12				7/16"
1/4"	7/16"	7/16"	1/2"	7/16"
5/16"	1/2"	9/16"	9/16"	9/16"
3/8"	9/16"	5/8"	11/16"	5/8"
7/16"	11/16"	3/4"	3/4"	
1/2"	3/4"	13/16"	7/8"	
9/16"	7/8"	7/8"	15/16"	
5/8"	15/16"	1"	1-1/16"	
3/4"	1-1/8"	1-1/8"	1-1/4"	
7/8"	1-5/16"	1-5/16"	1-7/16"	
1"	1-1/2"	1-1/2"	1-5/8"	
1-1/8"	1-11/16"	1-11/16"	1-13/16"	
1-1/4"	1-7/8"	1-7/8"	2"	
1-3/8"	2-1/16"	2-1/16"	2-3/16"	
1-1/2"	2-1/4"	2-1/4"	2-3/8"	
1-5/8"	2-7/16"	2-7/16"	2-9/16"	
1-3/4"	2-5/8"	2-5/8"	2-3/4"	
1-7/8"	2-13/16"	2-13/16"	2-15/16"	
2"	3"	3"	3-1/8"	
2-1/4"	3-3/8"	3-3/8"	3-1/2"	
2-1/2"	3-3/4"	3-3/4"	3-7/8"	
2-3/4"	4-1/8"	4-1/8"	4-1/4"	
3"	4-1/2"	4-1/2"	4-5/8"	
3-1/4"			5"	
3-1/2"			5-3/8"	
3-3/4"			5-3/4"	
4"			6-1/8"	

BOLTS AND SCREWS

		0		
REGULAR & FINISHED SERIES HEX & SQUARE HEAD BOLTS	HEAVY Series Hex & Square Head Bolts	LAG Screws	SQUARE HEAD SET SCREWS	THREAD DIAMETER OF BOLT OR SCREW
USE WRENCH	OR SOCKET SIZE	SHOWN BELOV	V	
				#0 & 1
				#2 & 3
				#4
				#5 8 6
				#8
		9/32"	3/16"	#10
			7/32"	#12
3/8"-7/16"*		7/16"	1/4"	1/4"
1/2"		1/2"	5/16"	5/16"
9/16"		9/16"	3/8"	3/8"
5/8"		5/8"	7/16"	7/16"
3/4"	7/8"	3/4"	1/2"	1/2"
13/16"			9/16"	9/16"
15/16"	1-1/16"	15/16"	5/8"	5/8"
1-1/8"	1-1/4"	1-1/8"	3/4"	3/4"
1-5/16"	1-7/16"	1-5/16"	7/8"	7/8"
1-1/2"	1-5/8"	1-1/2"	1"	1"
1-11/16"	1-13/16"	1-11/16"	1-1/8"	1-1/8"
1-7/8"	2"	1-7/8"	1-1/4"	1-1/4"
2-1/16"	2-3/16"		1-3/8"	1-3/8"
2-1/4"	2-3/8"		1-1/2"	1-1/2"
2-7/16"	2-9/16"			1-5/8"
2-5/8"	2-3/4"			1-3/4"
2-13/16"	2-15/16"			1-7/8"
3"	3-1/8"			2"
3-3/8"	3-1/2"			2-1/4"
3-3/4"	3-7/8"			2-1/2"
4-1/8"	4-1/4"			2-3/4"
4-1/2"	4-5/8"			3"
4-7/8"				3-1/4"
5-1/4"				3-1/2"
5-5/8"				3-3/4"
6"				4"







WRIGHT SAFETY FIT TABLE



MAKE SURE TO USE THE RIGHT DRIVE

Use this table to select the correct size for any size fastener–inch or metric.

- 1. Measure the fastener head or nut with metric calipers.
- 2. Look down the MINIMUM OPENING column and find the first number larger than your reading.
- 3. Look to the left of that number to find the wrench size. (The bracket between two sizes indicates the two are interchangeable.)

This table is to help you select the correct size wrench for any fastener, even if you do not know whether it is an inch or a metric fastener. The closer a wrench fits a fastener, the more torque can be transmitted without rounding the fastener corners or causing excessive wear to the wrench.

First, measure the fastener head or nut with calipers in millimeters. Then, look down the *MINIMUM OPENING* column to find the first number larger than your reading. For example, if you read 15.1, look down the table until you come to the value 15.9; then look across the table to 5/8". The bracket between two sizes indicates the two are interchangeable.

However, the table can also be used to find the best possible fit. A 16mm wrench could be used, but 5/8" provides a better fit in this example. If you read 31.8, use the table or recognize that this is very close to, but slightly smaller than 32mm. Therefore, you can safely use a 32mm wrench without referring to the table.

Another way to use the table without measuring is to choose a wrench and try it. If the wrench is "sloppy loose," choose a smaller wrench. Use the table to find the next size wrench, either inch or metric. If the wrench doesn't fit, then you need to select a larger wrench. Again, use the table to see which is the next larger wrench in either the inch or metric size. If a fastener is damaged or worn use a different size wrench. You can always use the table to come as close as possible to the best fit. Always feel how much play there is to see that you have made the correct choice. If it doesn't feel right, it isn't right.

Remember that all wrenches wear when they are used, even when they are used carefully. Once a wrench is worn oversize, it should be discarded because its use would be the same as putting the wrong size wrench on a fastener.

The best drive size is indicated in the column headed BEST DRIVE. The drive indicated here provides an appropriately high level of strength in the handle. If you use a smaller drive than what is recommended here, you may not have a strong enough tool for high-strength applications. If you are using soft fasteners, a smaller drive will work satisfactorily. If no drive is listed, use your judgement for the job. Extremely high torque may require an even larger drive size than indicated.

SELECT YOUR SIZE

WRENCH Size Inch	WRENCH Size Metric	MIN. Opening Mm	BEST DRIVE INCHES												
	4mm	4.0	1/4	11/16		17.5			32mm	32.0	3/4		55mm	55.0	
3/16		4.8	1/4		18mm	18.0			33mm	33.0	3/4	2-3/16		55.6	
	5mm	5.0	1/4		19mm —	19.0		1-5/16		33.3	3/4		56mm	56.0	
7/32		5.5	1/4	3/4 -		19.1			34mm	34.0	3/4	2-1/4		57.2	
	6mm	6.0	1/4	25/32		19.8		1-3/8		34.9	3/4		58mm	58.0	
1/4		6.3	1/4		20mm	20.0			35mm 🗕	35.0		2-5/16		58.7	
	7mm 🕇	7.0	1/4	13/16		20.6	1/2		36mm	36.0			60mm	60.0	
9/32 —		7.1	1/4		21mm	21.0	1/2	1-7/16		36.5		2-3/8		60.3	
5/16 -		7.9	1/4		22mm	22.0	1/2		38mm -	38.0		2-7/16		61.9	
	8mm 🚽	8.0	1/4	7/8		22.2	1/2	1-1/2		38.1	1	2-1/2		63.5	
11/32		8.7	1/4		23mm -	23.0	1/2	1-9/16		39.7	1		65mm -	65.0	
	9mm	9.0	1/4	29/32 -		23.0	1/2		41mm	41.0	1	2-9/16 -		65.1	1-1/2
3/8		9.5	1/4	15/16		23.8	1/2	1-5/8		41.3	1	2-5/8		66.7	1-1/2
	10mm	10.0	1/4		24mm	24.0	1/2		42mm	42.0	1	2-11/16		68.3	1-1/2
	11mm -	11.0	3/8	31/32		24.6	1/2	1-11/16		42.9	1	2-3/4 -		69.9	1-1/2
7/16 —		11.1	3/8		25mm	25.0	1/2		43mm -	43.0	1		70mm -	70.0	1-1/2
	12mm	12.0	3/8	1		25.4	1/2	1-3/4		44.5	1	2-13/16		71.4	1-1/2
1/2		12.7	3/8		26mm	26.0			46mm -	46.0	1	2-7/8		73.0	1-1/2
	13mm	13.0	3/8	1-1/16 -		27.0		1-13/16		46.0	1	2-15/16		74.6	1-1/2
	14mm	14.0	3/8		27mm -	27.0		1-7/8		47.6	1		75mm	75.0	1-1/2
9/16		14.3			28mm	28.0		1-15/16		49.2	1	3		76.2	1-1/2
	15mm 🕇	15.0		1-1/8		28.6	3/4		50mm	50.0	1	3-1/8		79.4	1-1/2
19/32 —		15.1			29mm	29.0	3/4	2		50.8	1		80mm	80.0	1-1/2
5/8 —		15.9			30mm	30.0	3/4		52mm	52.0		3-1/4		82.6	1-1/2
	16mm 🚽	16.0		1-3/16		30.2	3/4	2-1/16		52.4		3-3/8		85.7	1-1/2
21/32		16.7			31mm	31.0	3/4	2-1/8	1	54.0		3-1/2		88.9	1-1/2
	17mm	17.0		1-1/4		31.8	3/4		54mm -	54.0					



INDICATES THE TWO ARE INTERCHANGEABLE

WRIGHT 😡





RET-RING® INTERCHANGE



RET-RING INTERCHANGE

A–GROOVE DIAMETER SOCKET SIZE	B–FOR USE ON SQUARE DRIVE	NUMBER ON RING	WRIGHT	FTL	ARMSTRONG	ATP	CP	PROTO	IR	WILLIAMS
1-1/4"	3/4"	10005S	6580	FTL10005S	-	ATP10005S	C155467	-	IR10005S	-
1-7/16"	3/4"	10032S	6581	FTL10032S	21-964	ATP10032S	C155468	07500-0	IR10032S	6-1X
1-5/8"	3/4"	10034S	6582	FTL10034S	21-965	ATP10034S	C134690	07500-1	IR10034S	6-2X
1-3/4"	3/4"	18708S	6582A	FTL18708S	-	ATP18708S	C134691	-	-	-
2"	3/4"	18710S	6582C	FTL18710S	-	ATP18710S	C155585	-	-	-
2-1/8"	3/4"	18715S	6582B	FTL18715S	-	ATP18715S	C155489	-	-	-
2-1/4"	3/4"	18716S	6582D	FTL18716S	-	ATP18716S	C155586	-	-	-
1-3/4"	1"	10008S	6583	FTL10008S	21-967	ATP10008S	C155470	10000-3	IR10008S	7-1X
2"	1"	10010S	6581A	FTL10010S	22-964	ATP10010S	C155471	10000-1	IR10010S	7-2X
2-1/8"	1"	10015S	6584	FTL10015S	22-965	ATP10015S	C155472	10000-2	IR10015S	7-3X
2-1/4"	1"	10016S	6585	FTL10016S	-	ATP10016S	C134692	10000-4	-	-
2-1/2"	1"	10019S	6586	FTL10017S	-	ATP10017S	C155473	12500-1	IR10017S	7-4X
3-1/8"	1"	18020S	6587	FTL10019S	-	ATP10019S	C155474	-	IR10019S	7-5X
2-7/8"	1-1/2"	10020S	84575	FTL10020S	23-964	ATP10020S	C134693	15000-1	IR10020S	8-1X
3-3/8"	1-1/2"	10025S	84576	FTL10025S	-	ATP10025S	C134694	15000-2	IR10025S	8-2X
3-7/8"	1-1/2"	10030S	84577	FTL10030S	-	ATP10030S	C134695	15000-3	IR10030S	8-3X
4-3/8"	1-1/2"	10035S	84578	FTL10035S	-	ATP10035S	C134696	15000-4	IR10035S	8-4X



WRIGHT 😡











WRIGHT TOOL **COMPANY AS OF** AUG. 30, 2018

Proposition 65 requires a Clear and Reasonable Warning be given for notential exposures to listed chemicals contained in consumer products sold in California unless the exposure is low enough to pose no significant risk of cancer or is significantly below levels observed to cause birth defects or other reproductive harm.

Recent amendments to the regulations specify that the Clear and Reasonable Warning label language be more 'meaningful' and specific. Products manufactured after August 30, 2018 must adhere to new label requirements.

Prop 65 information can be found at: **oehha.ca.gov/** proposition-65

NRIGHTTOOL.COM

Please refer to the Wright website at wrighttool.com for the latest information.

TOOL STORAGE UNIT (BOXES. CHESTS, CABINETS)

Users and bystanders must wear safety goggles.

To avoid possible eye injury from flying objects, safety accales or equivalent protection conforming to ANSI Z87.1 shall be worn and kept clean by the user and all persons in the immediate area where any tool is being used.

Do not stand or climb on drawers

Do not open more than one drawer at a time.

Never pull your tool storage unit. Always push so you can see the direction you are traveling and avoid obstacles

Move tool storage units in a controlled manner on smooth, level surfaces.

Never use a tool storage unit for an anvil, workbench, ladder, or similar purpose.

Do not stand on tool boxes. tool chests or tool cabinets.

Do not overload drawers.

Do not move a tool storage unit without locking or securing all drawers or lids.

Never leave tools unattended on top of a tool storage unit.

Make sure that wheels on tool storage units turn freely.

Set the brakes on locking casters when the storage unit is at the work area.

WRENCHES

Users and bystanders must wear safety goggles.

Always be sure to fully seat an open-end wrench on the nut or holt

To avoid possible eye injury from flying objects, safety goggles or equivalent protection conforming to ANSI Z87.1 shall be worn and kept clean by the user and all persons in the immediate area where any tool is being used.

Comfort or plastic grips on handles are not intended to give any degree of protection against electric shock and shall not be used on or near live electric circuits.

Wrenches are to be used by hand only. Do not use cheater bars or any other means of increasing leverage. The only wrenches that can be struck with a hammer are striking wrenches.

Never use wrenches for prying or as a hammer.

Never expose any wrench to excessive heat which may change the hardness or microstructure and ruin the tool.

Wrenches are to be used to turn (tighten and loosen) fasteners.

Users shall apply a controlled force with a stance adjusted and braced to prevent rapid bodily movement or a fall if sudden release occurs.

Use the correct size wrench, do not use metric wrenches on inch fasteners or inch wrenches on metric fasteners, because the fit is not good enough.

Adjustable wrenches need to be tightly adjusted to fit the nut with the force applied to the fixed jaw. Never use adjustable wrenches for the initial breaking loose of a "frozen" fastener or for final tightening.

Pipe wrenches are designed to turn or hold pipe; never use a pipe wrench to bend, raise or lift a pipe. Do not use pipe wrenches on square stock.

Inspect each pipe wrench or adjustable wrench before use for worn or broken teeth. thumhscrews or laws and discard if deteriorated.

Inspect and discard bent. worn or cracked wrenches

Wrench opening configurations shall be inspected before each use and their use discontinued at the first sign of significant wrenching surface deterioration.

Wrenches shall not be used when jaws are sprung to the point slippage may occur.

STRIKING WRENCHES

Users and hystanders must wear safety googles.

To avoid possible eye injury from flving objects, safety goggles or equivalent protection conforming to ANSI Z87.1 shall be worn and kept clean by the user and all persons in the immediate area where any tool is being used.

Striking wrenches are special-purpose tools designed and intended only for use with heavy-duty fasteners where shock or impact is needed to fully tighten or loosen.

Striking wrenches shall be inspected prior to each use and their use discontinued at the first sign of bending of the shank or chipping or cracking of the box end or struck block. Deformation of the wrenching configuration may occur from tool usage.

A striking tool shall always be used with the striking face parallel to the struck face of the wrench. Glancing blows, overstrikes and understrikes need to be avoided. No surface of the wrench other than the struck face shall be struck. The striking tool of the appropriate size shall have a striking face diameter not less than 3/8" larger than the struck face of the wrench.

Users shall apply a controlled force with a stance adjusted and braced to prevent rapid bodily movement or a fall if sudden release occurs.

Striking wrenches shall not be used with "cheater" pipes or other means to extend the length of the tool.

Striking wrenches shall be inspected prior to each use and their use discontinued

WARNING: TOOL

SAFETY INFO READ PAGES 376-379

at the first sign of significant wrenching surface deterioration.

At the first indication of mushrooming, the struck face and struck face chamfer of the striking wrench shall be redressed to its original contour by the use of a hand file or whetstone

Except the struck face, no area, section, or portion of the striking wrench shall be ground, welded, treated by reheating, or otherwise altered from the original condition as furnished by the manufacturer.

Care shall be exercised to prevent the wrench from dislodging from the fastener or nut while being impacted.

HAND SOCKETS, HANDLES & **ATTACHMENTS**

Users and bystanders must wear safety goggles.

To avoid possible eye injury from flying objects, safety goggles or equivalent protection conforming to ANSI Z87.1 shall be worn and kept clean by the user and all persons in the immediate area where any tool is being used.

Comfort or plastic grips on handles are not intended to give any degree of protection against electric shock and shall not be used on or near live electric circuits.

Never use ratchets or other handles as a hammer or pry bar.

Never use hand sockets or hand attachments on power drivers, impact drivers or hydraulic drivers. Black industrial sockets. Torx[®] sockets and Torx[®] bit sockets are designed and finished to be hand sockets - not impact.

WARNING: COMFORT OR

PLASTIC GRIPS DO NOT PROTECT AGAINST ELECTRIC SHOCK



WARNING: CANCER & REPRODUCTIVE HARM P65WARNINGS.CA.GOV READ MORE PAGE 8

tt





Never use cheater bars to increase handle leverage.

Never hammer on a ratchet or handle.

Hand sockets are to be attached to ratchets and handles and used by hand to turn fasteners.

Users shall apply a controlled force with a stance adjusted and braced to prevent rapid bodily movement or a fall if sudden release occurs.

Use the correct size socket, do not use metric sockets on inch fasteners or inch sockets on metric fasteners, because the fit is not good enough. Do not use hex sockets on square fasteners or square sockets on hex fasteners.

Place the socket all the way on the fastener.

NRIGHTTOOL.COM

Adaptor strength is limited to the smallest drive square member.

Never use sockets as a driver for hex or square bits or shafts.

Inspect and discard bent, worn or cracked sockets, handles or attachments.

Socket opening configurations shall be inspected before each use and their use discontinued at the first sign of significant wrenching surface deterioration.

IMPACT SOCKETS

Users and bystanders must wear safety goggles.

To avoid possible eye injury from flying objects, safety goggles or equivalent protection conforming to ANSI Z87.1 shall be worn and kept clean by the user and all persons in the immediate area where any tool is being used.

Do not hold impact sockets, universal joints or extensions while an impact tool is running. Serious hand injury can occur.

3/4" drive and larger drive size impact sockets require the use of a ret ring or a Pin & O-ring to secure the socket to the driving square.

Never use a nail or homemade pin for holding a socket in place.

Never exceed the manufacturer's gun pressure rating.

Impact sockets are to be used to turn (tighten or loosen) fasteners while being driven by a power, impact or hydraulic driver.

Never dwell on a socket after it has stopped running. This can damage both the socket and the fastener.

Place the socket all the way on the fastener before starting the gun.

Adaptor strength is limited to the smallest drive square member.

Mind the joints between the gun and fasteners for less loss of torque and less wear.

Large drive impact sockets are inherently heavy and care needs to be taken during handling.

Use the correct size socket, do not use metric sockets on inch fasteners or inch sockets on metric fasteners, because the fit is not good enough. Do not use hex sockets on square fasteners or square sockets on hex fasteners.

Never use sockets as a driver for hex or square bits or shafts.

Socket opening configurations shall be inspected before each use and their use discontinued at the first sign of significant wrenching surface deterioration.

Inspect and discard worn or cracked sockets.

TORQUE WRENCHES

Users and bystanders must wear safety goggles.

To avoid possible eye injury from flying objects, safety goggles or equivalent protection conforming to ANSI Z87.1 shall be worn and kept clean by the user and all persons in the immediate area where any tool is being used.

Comfort or plastic grips on handles are not intended to give any degree of protection against electric shock and shall not be used on or near live electric circuits.

Torque wrenches are a precision instrument. Read the instruction manual completely before using any torque wrench and learn the proper method to operate, maintain and store torque wrenches.

Torque wrenches are to be used to tighten fasteners only. Do not use torque wrenches to loosen or remove fasteners.

Users shall apply a controlled force with a stance adjusted and braced to prevent rapid bodily movement or a fall if sudden release occurs.

Always pull, do not push to apply torque.

Do not use torque wrenches with sockets or fasteners showing wear or cracks. Keep torque wrenches clean. The ratchet mechanism may slip or break if dirty, mismatched or worn parts are used.

Make sure the direction lever is fully engaged.

Take care to never overload a torque wrench past its maximum torque capacity.

Torque wrenches are to be used by hand only. Do not use cheater bars or any other means of increasing leverage.

Use the appropriate drive size. Select the torque wrench drive that is in the mid-range of the desired torque.

Never expose any torque wrench to excessive heat, which may change the hardness or microstructure and ruin the tool.

Never use torque wrenches for prying or as a hammer.

Send torque wrenches to a qualified lab for calibration at least once a year or every 5,000 cycles, whichever comes first.

Inspect and discard bent, worn or damaged torque wrenches.

TORQUE Multipliers

Users and bystanders must wear safety goggles.

To avoid possible eye injury from flying objects, safety goggles or equivalent protection conforming to ANSI Z87.1 shall be worn and kept clean by the user and all persons in the immediate area where any tool is being used.

A torque multiplier generates an output torque much greater than the input torque. Do not use a torque multiplier without reading and learning the safety and operating instructions that are provided with each torque multiplier.

* * * * *

Users must wear hard hats, gloves and steel toed boots.

Users shall apply a controlled force with a stance adjusted and braced to prevent rapid bodily movement or a fall if sudden release occurs.

Only use impact sockets with torque multipliers and secure to the output square with a retaining pin & O-ring. Never use hand sockets or any attachments (including adaptors) with torque multipliers.

Before each use, inspect and replace any torque multiplier output squares showing signs of wear or cracks. **CONVERSION CHARTS**

Before each use, inspect and tighten the torque multiplier holding screws.

Before each use, inspect and replace any impact sockets or fasteners showing signs of wear or cracks.

Do not use impact guns with torque multipliers.

Do not use breaker bars with torque multipliers.

WARNING: COMFORT OR

PLASTIC GRIPS DO NOT PROTECT AGAINST ELECTRIC SHOCK



WARNING: CANCER & REPRODUCTIVE HARM PESWARNINGS.CA.GOV READ MORE PAGE &

tt



SCREWDRIVERS AND NUTDRIVERS

Users and bystanders must wear safety goggles.

To avoid possible eye injury from flying objects, safety goggles or equivalent protection conforming to ANSI Z87.1 shall be worn and kept clean by the user and all persons in the immediate area where any tool is being used.

Comfort or plastic grips on handles are not intended to give any degree of protection against electric shock and screwdrivers and nutdrivers shall not be used on or near live electric circuits.

Users shall apply a controlled force with a stance adjusted and braced to prevent rapid bodily movement or a fall if sudden release occurs. Minimize pressure. Screws are driven by torque (turning power), not pressure.

Match the type of screwdriver to the head of the screw and select the appropriate size screwdriver to do the job.

Never sharpen or alter a screwdriver to change the fit.

Use the correct size nutdriver to fit the fastener. Do not use inch nutdrivers on metric fasteners or metric nutdrivers on inch fasteners because the fit is not good enough.

Never use a screwdriver or nutdriver for prying, punching, chiseling, scoring or scraping.

Never hammer on screwdrivers or nutdrivers and never use a screwdriver or a nutdriver as a hammer. Never use cheater bars to increase handle leverage.

Never expose any screwdriver or nutdriver to excessive heat, which may change the hardness or microstructure and ruin the tool.

Never use pliers on the handle of a screwdriver or nutdriver to get extra turning power. A wrench can be used on the square shank or bolster of screwdrivers designed for that purpose.

Keep handles clean for a secure grip.

Inspect and discard bent, worn, cracked, or damaged screwdrivers or nutdrivers. Do not grind or attempt to repair screwdrivers.

HEX KEYS

Users and bystanders must wear safety goggles.

To avoid possible eye injury from flying objects, safety goggles or equivalent protection conforming to ANSI Z87.1 shall be worn and kept clean by the user and all persons in the immediate area where any tool is being used.

Comfort or plastic grips on handles are not intended to give any degree of protection against electric shock and shall not be used on or near live electric circuits.

Users shall apply a controlled force with a stance adjusted and braced to prevent rapid bodily movement or a fall if sudden release occurs.

Never hammer on a hex key.

Never use a pipe or cheater bar on the handle or key end. Do not repair hex key wrenches.

Inspect and discard bent, deformed or cracked hex key tools.

PLIERS

Users and bystanders must wear safety goggles.

To avoid possible eye injury from flying objects, safety goggles or equivalent protection conforming to ANSI Z87.1 shall be worn and kept clean by the user and all persons in the immediate area where any tool is being used.

Comfort or plastic grips on handles are not intended to give any degree of protection against electric shock and pliers shall not be used on or near live electric circuits.

Users shall apply a controlled force with a stance adjusted and braced to prevent rapid bodily movement or a fall if sudden release occurs.

Choose the right plier for the job.

Pliers shall not be used for cutting hardened wire unless specifically designed for this purpose.

When cutting wire, always cut at right angles. Never rock from side to side or bend the wire back and forth against the cutting edges.

Don't bend stiff wire with light pliers. Select the proper size plier.

Pliers shall not be used on nuts or bolts. A wrench will do the job better and with less risk of damage to the fastener.

Oil pliers occasionally at the joint only. Take care to keep the handles clean for a secure grip. Never use a plier for prying, punching, chiseling, scoring or scraping.

Never hammer on pliers and never use a plier as a hammer.

Never use cheater bars to increase leverage.

Never expose any plier to excessive heat, which may change the hardness or microstructure and ruin the tool.

Never use pliers on the handle of a screwdriver or nutdriver to get extra turning power.

Inspect and discard bent, worn, cracked or damaged pliers. Do not grind or attempt to repair pliers.

SHEARS & SNIPS

Users and bystanders must wear safety goggles.

To avoid possible eye injury from flying objects, safety goggles or equivalent protection conforming to ANSI Z87.1 shall be worn and kept clean by the user and all persons in the immediate area where any tool is being used.

Comfort or plastic grips on handles are not intended to give any degree of protection against electric shock and shall not be used on or near live electric circuits.

Follow the manufacturer's instructions for use, capacity, and proper care of the snip.

Be careful of the sharp cutting edges on the cutting blades. Keep blades closed when snip is not in use. Use safety latch to keep blades closed on available models.

Be careful of the sharp edges of the material being cut when snips are used. Always wear gloves when working with snips.

Never use a snip to cut sheet metal thicker than 1/16" (.062").

Never use snips to cut heavy wire, cable, nails, rod, as these materials may damage the cutting edge or the shearing action of the snip.

Use the right size and style of snip for the job. Do not cut tight curves with a straight pattern snip. Use offset models for long cuts through large sheets of material.

Avoid springing the blades. This is the result of trying to cut material that is too thick.

Use only hand pressure for cutting. Never hammer, use cheater bars or use feet to try and increase pressure.

Do not attempt to re-sharpen a snip blade in a sharpening device designed for knives, scissors, or garden tools.

HAMMERS

Users and bystanders must wear safety goggles.

To avoid possible eye injury from flying objects, safety goggles or equivalent protection conforming to ANSI Z87.1 shall be worn and kept clean by the user and all persons in the immediate area where any tool is being used.

Comfort or plastic grips on handles are not intended to give any degree of protection against electric shock and shall not be used on or near live electric circuits.

Hammer blows must be struck squarely to the surface being struck.

Avoid glancing blows.



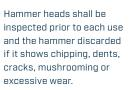








CONVERSION CHARTS



Inspect handles before each use. Never use a hammer with a loose or damaged handle.

When striking another tool (punch, chisel, wedge, etc.), the striking face of the proper hammer must have a diameter at least 3/8" larger than the face of the struck tool.

Keep striking faces free of oil and grease.

Never use one hammer to strike another hammer.

Never strike with the side (cheek) of a hammer.

Nail hammers are intended to drive or pull unhardened nails only.

Never strike hardened objects with a nail hammer.

Never use a soft face hammer to drive a nail or any hardened object.

Use dead blow hammers to minimize vibration.

Instructors and employers shall train users and stress proper lifting and swinging techniques for each striking tool application.

No area, section, or portion of a hammer shall be ground, welded, reheated, or otherwise altered from its original shape.

PUNCHES, CHISELS, PRY BARS

Users and bystanders must wear safety goggles.

To avoid possible eye injury from flying objects, safety goggles or equivalent protection conforming to ANSI Z87.1 shall be worn and kept clean by the user and all persons in the immediate area where any tool is being used.

Comfort or plastic grips on handles are not intended to give any degree of protection against electric shock and shall not be used on or near live electric circuits.

Metal cutting chisels are special purpose tools designed and intended for the cutting, shaping, and removal of metal softer than the cutting edge of the chisel. To avoid possible bodily injury, chisels must not be used on objects as hard as or harder than the chisel cutting edge. Do not use chisels on stone or concrete.

When using chisels, the cutting edge must be pointed away from the user and any bystanders. Keep hands away from the cutting edge.

Chisels and punches must not be used for prying or wedging, and no surface of the punch or chisel can be struck other than the struck face.

When striking a punch or chisel, the striking face of the proper hammer must have a diameter at least 3/8" larger than the struck face of the chisel or punch. A hammer blow must be struck squarely with the hammer face parallel with the struck face of the chisel or punch. Avoid glancing blows.

Never use a chisel or punch with a mushroomed struck face, a bent stem, or a chipped, dull or deformed cutting edge or point. Chisels, punches, and pry bars shall be inspected before each use and their use discontinued at the first sign of excessive wear, chipping, cracking, bending or mushrooming of any surfaces.

Never hammer a pry bar or use a pry bar as a hammer.

No area, section, or portion of a chisel, punch, or pry bar shall be ground, welded, reheated, or otherwise altered from its original shape.

Users shall apply a controlled force with a stance adjusted and braced to prevent rapid bodily movement or a fall if sudden release occurs. Users need to take extra care when using pry bars to avoid bar slippage. Users must also avoid bodily strain when using pry bars.

The point end diameter of the starter punch or pin punch must approximate the size of the work piece.

Pin punches must not be used as a starting (solid) punch.

Drift or lining punches are special purpose tools intended for aligning and sizing holes and must not be used for driving metal or other hard objects.

C-CLAMPS

Users and bystanders must wear safety goggles.

To avoid possible eye injury from flying objects, safety goggles or equivalent protection conforming to ANSI Z87.1 shall be worn and kept clean by the user and all persons in the immediate area where any tool is being used. Select C-clamps of proper size and capacity to handle the job.

Always inspect clamps before using. Never use a C-clamp with:

- Bent, twisted or
- cracked frame
- Badly worn threads on spindle
- Bent or cracked spindle
 Swivel pads badly worn,
- not turning freely, or missing from spindle

Never use a hammer or pipe extension to tighten a C-clamp; only tighten to prevent slippage. If a wrench is used on a C-clamp, do not exceed the recommended "nominal clamping pressure."

Never use a C-clamp as a permanent holding device; always use a clamp only as a temporary holding tool.

Never use a C-clamp to secure loads on moving vehicles.

Never use a C-clamp with chain, strap, cable or hook to lift or move a load or work object.

Never use a C-clamp to hoist or support any scaffolding.

Never use a C-clamp as a safety eye hold.

Never weld any parts of a C-clamp to other metal objects.

Store C-clamps by clamping them in a rack, not in a drawer.

MISCELLANEOUS TOOLS & Accessories

Users and bystanders must wear safety goggles.

To avoid possible eye injury from flying objects, safety goggles or equivalent protection conforming to ANSI Z87.1 shall be worn and kept clean by the user and all persons in the immediate area where any tool is being used.

Comfort or plastic grips on handles are not intended to give any degree of protection against electric shock and shall not be used on or near live electric circuits.

Users shall apply a controlled force with a stance adjusted and braced to prevent rapid bodily movement or a fall if sudden release occurs.

Never hammer or pry with scrapers, utility knives or extractors. Never use scrapers or utility knives as screwdrivers. **CONVERSION CHARTS**

Keep blades of utility knives and razor scrapers retracted in the housing except during use. Do not use dull blades. Keep free hand away from cutting edge.

Hacksaw blades shall be taut. Do not use dull saw blades. Keep free hand away from the saw blade when sawing.

No area, section or portion of hacksaws, utility knives, scrapers or extractors shall be ground, welded, heated or altered from their original condition.

Prior to each use, hacksaws, utility knives, scrapers and extractors shall be inspected and their use discontinued at the first sign of bending or wear.

Do not open tape measure cases. The tape is under spring tension.

Control the retraction of the measuring tape to prevent injury to hands or other bodily parts.

















PATENTS & TRADEMARKS

(LJ)



COUNTRY	TITLE	PATENT NO.
United States	Wrench	6,907,805
United States	Wrench	7,340,982
United States	Wrench	7,788,994
Germany	Asymmetric Wrench & Fastener System	60339879.0
France	Asymmetric Wrench & Fastener System	1371453
Great Britain	Asymmetric Wrench & Fastener System	1371453
Canada	Reinforced Impact Socket	2,639,292
United States	Reinforced Impact Socket	7,841,261
Canada	Socket with Four Point Drive	Patent Pending
United States	Socket with Four Point Drive	10,442,059
United States	Wrench for Maximizing Torque	Patent Pending
United States	Wright Grip 2.0	Patent Pending

